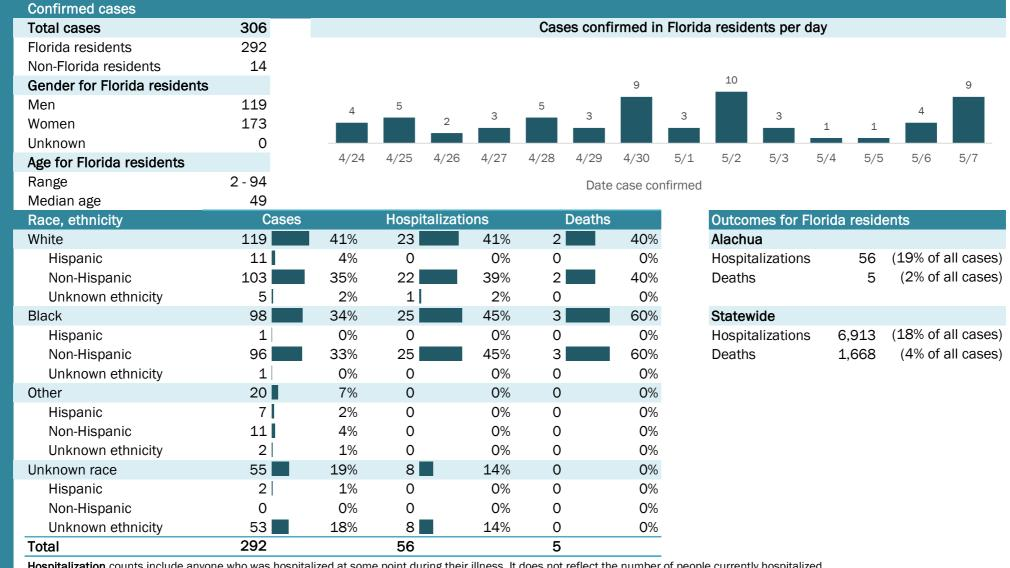
# **Coronavirus: summary for Alachua County**

Data for May 8, 2020 (verified at 10 AM)

Data in this report are provisional and subject to change.



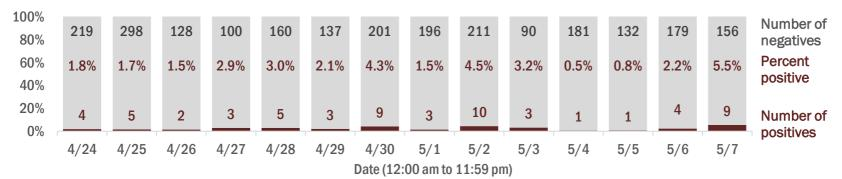
Hospitalization counts include anyone who was hospitalized at some point during their illness. It does not reflect the number of people currently hospitalized.

Other race includes any person with a race of American Indian/Alaskan native, Asian, native Hawaiian/Pacific Islander, or other.

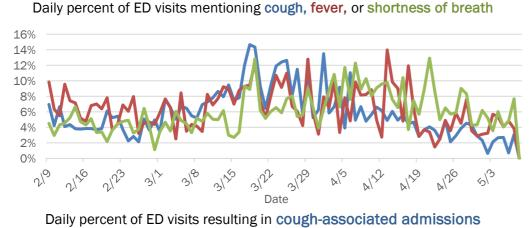
### Laboratory testing for Florida residents and non-Florida residents over the past 2 weeks

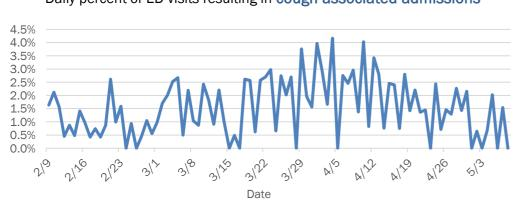
Number and percent of positive labs

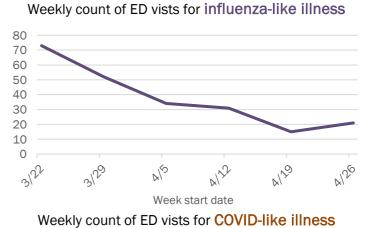
These counts include the number of people for whom the department received laboratory results by day. This percent is the number of people who test positive for the first time divided by all the people tested that day, excluding people who have previously tested positive.

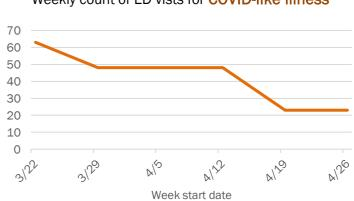


# Emergency department (ED) chief complaint and admission data for Alachua County





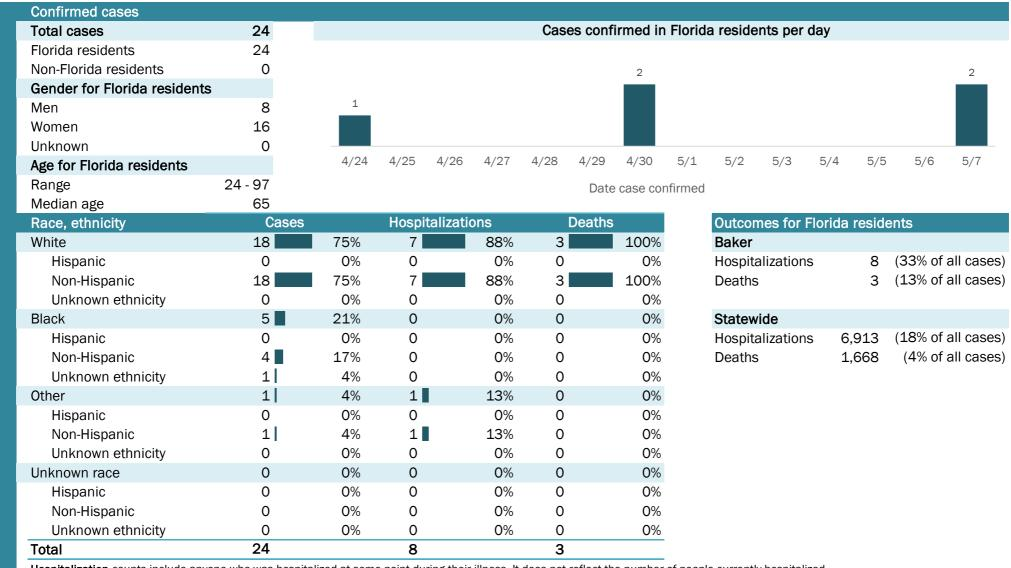




# **Coronavirus: summary for Baker County**

Data for May 8, 2020 (verified at 10 AM)

Data in this report are provisional and subject to change.



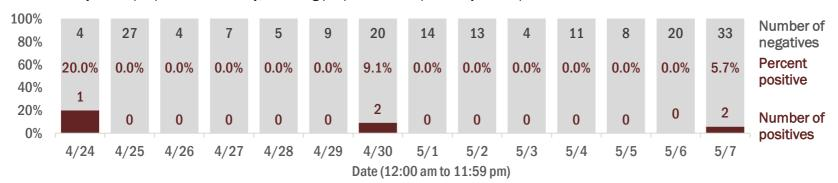
Hospitalization counts include anyone who was hospitalized at some point during their illness. It does not reflect the number of people currently hospitalized.

Other race includes any person with a race of American Indian/Alaskan native, Asian, native Hawaiian/Pacific Islander, or other.

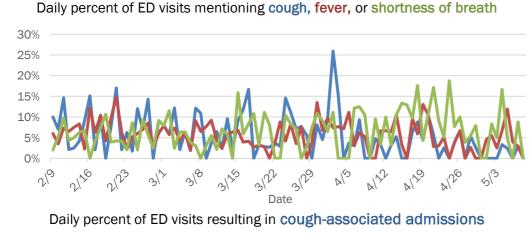
### Laboratory testing for Florida residents and non-Florida residents over the past 2 weeks

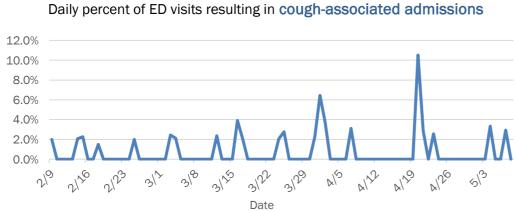
Number and percent of positive labs

These counts include the number of people for whom the department received laboratory results by day. This percent is the number of people who test positive for the first time divided by all the people tested that day, excluding people who have previously tested positive.

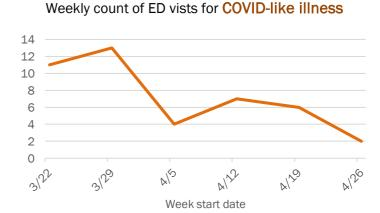


# Emergency department (ED) chief complaint and admission data for Baker County





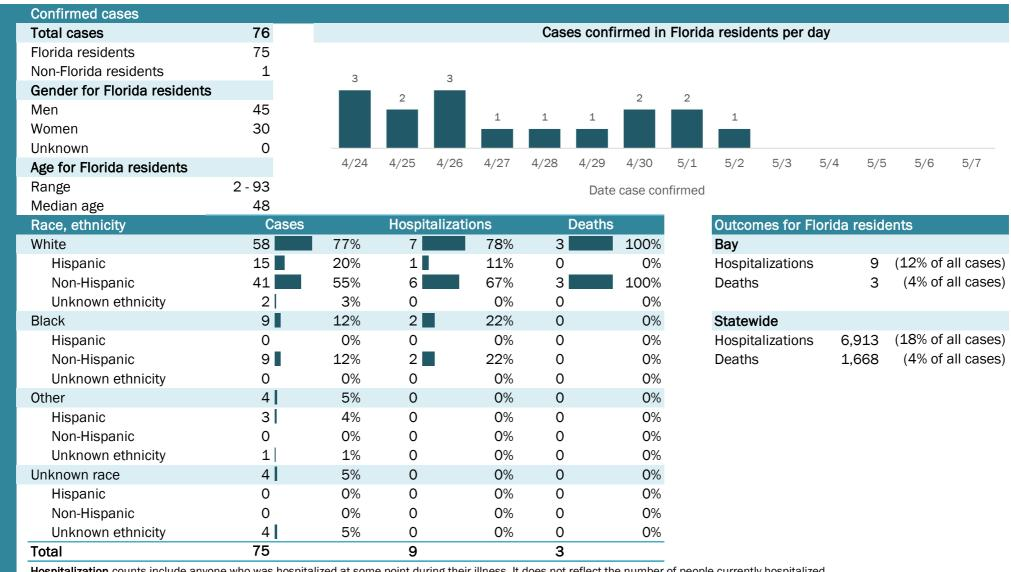
# Weekly count of ED vists for influenza-like illness 10 8 6 4 2 0 3/12 3/12 Week start date



# **Coronavirus: summary for Bay County**

Data for May 8, 2020 (verified at 10 AM)

Data in this report are provisional and subject to change.



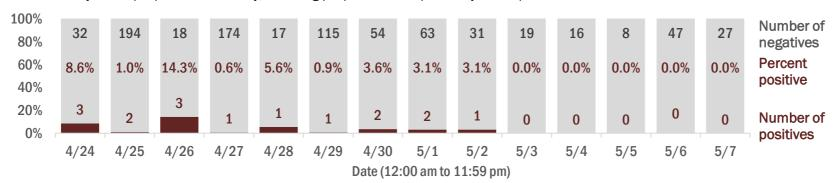
Hospitalization counts include anyone who was hospitalized at some point during their illness. It does not reflect the number of people currently hospitalized.

Other race includes any person with a race of American Indian/Alaskan native, Asian, native Hawaiian/Pacific Islander, or other.

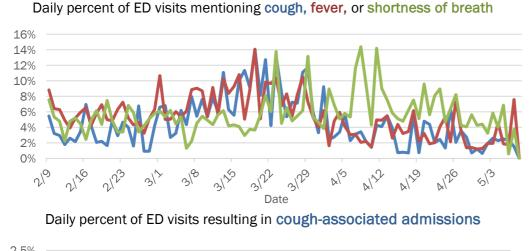
### Laboratory testing for Florida residents and non-Florida residents over the past 2 weeks

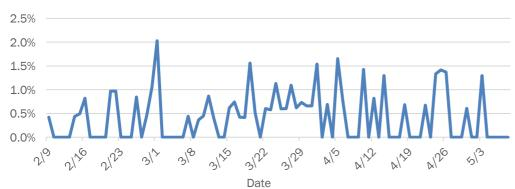
Number and percent of positive labs

These counts include the number of people for whom the department received laboratory results by day. This percent is the number of people who test positive for the first time divided by all the people tested that day, excluding people who have previously tested positive.

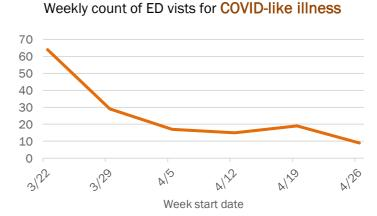


# Emergency department (ED) chief complaint and admission data for Bay County





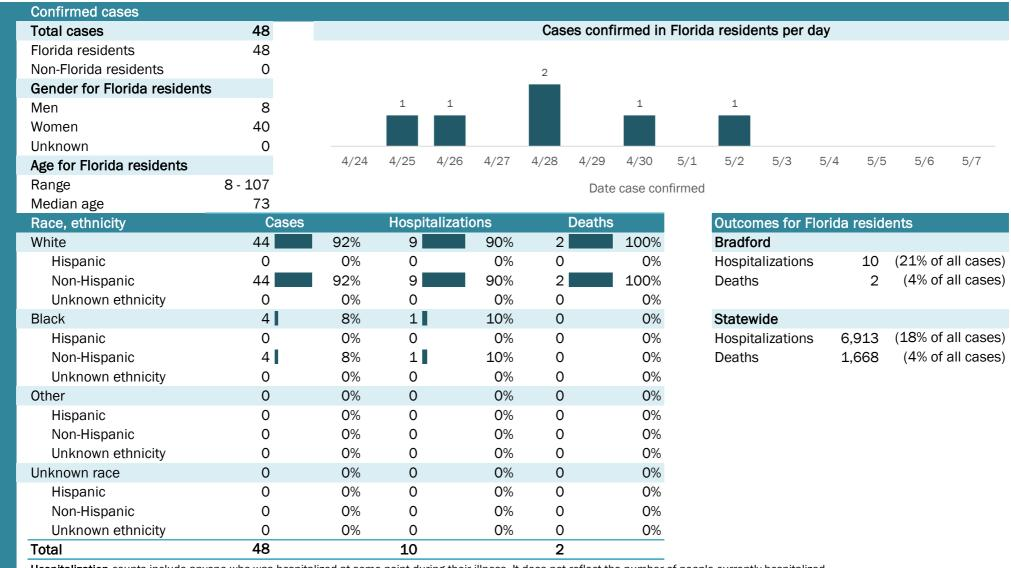
# Weekly count of ED vists for influenza-like illness 90 80 70 60 50 40 30 20 10 0 Week start date



# **Coronavirus: summary for Bradford County**

Data for May 8, 2020 (verified at 10 AM)

Data in this report are provisional and subject to change.



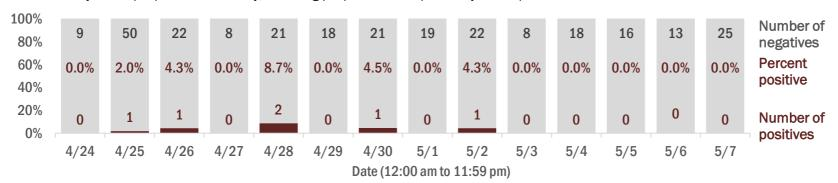
Hospitalization counts include anyone who was hospitalized at some point during their illness. It does not reflect the number of people currently hospitalized.

Other race includes any person with a race of American Indian/Alaskan native, Asian, native Hawaiian/Pacific Islander, or other.

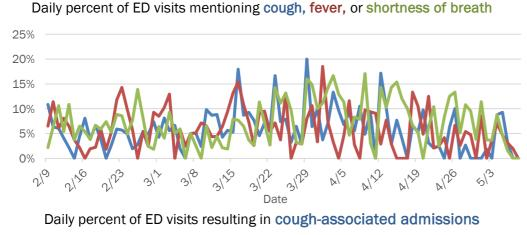
### Laboratory testing for Florida residents and non-Florida residents over the past 2 weeks

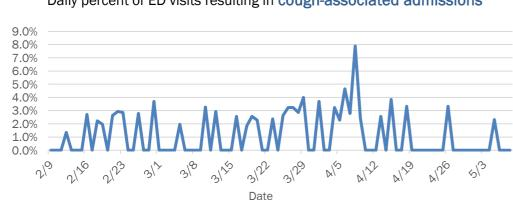
Number and percent of positive labs

These counts include the number of people for whom the department received laboratory results by day. This percent is the number of people who test positive for the first time divided by all the people tested that day, excluding people who have previously tested positive.

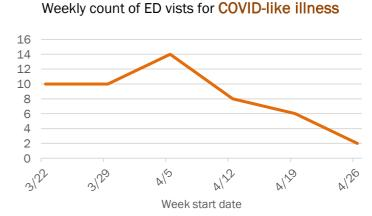


# Emergency department (ED) chief complaint and admission data for Bradford County





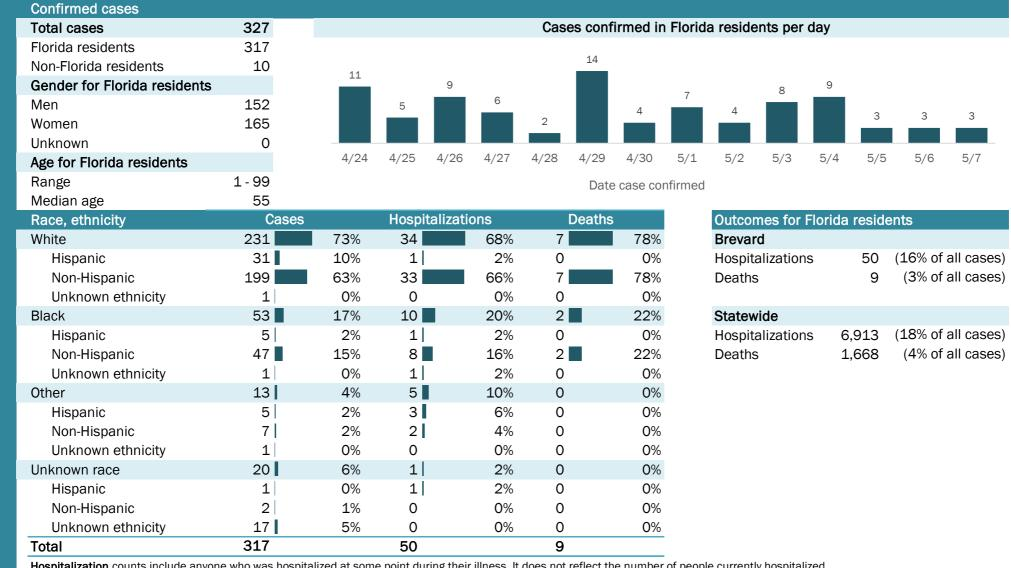
# Weekly count of ED vists for influenza-like illness 10 8 6 4 2 0 3/12 3/12 Week start date



# **Coronavirus: summary for Brevard County**

Data for May 8, 2020 (verified at 10 AM)

Data in this report are provisional and subject to change.



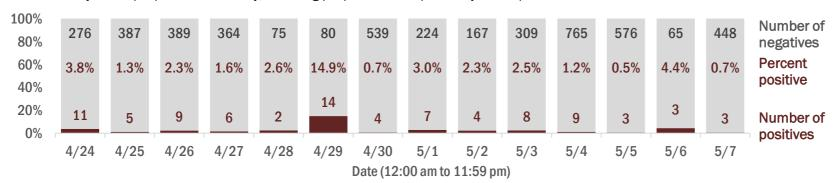
Hospitalization counts include anyone who was hospitalized at some point during their illness. It does not reflect the number of people currently hospitalized.

Other race includes any person with a race of American Indian/Alaskan native, Asian, native Hawaiian/Pacific Islander, or other.

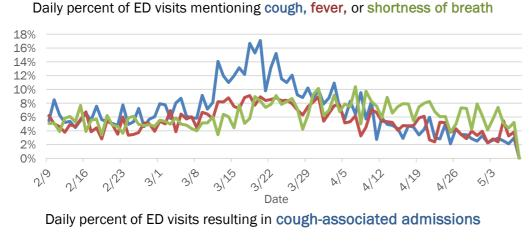
### Laboratory testing for Florida residents and non-Florida residents over the past 2 weeks

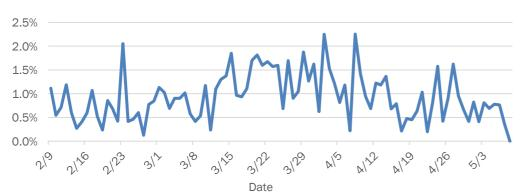
Number and percent of positive labs

These counts include the number of people for whom the department received laboratory results by day. This percent is the number of people who test positive for the first time divided by all the people tested that day, excluding people who have previously tested positive.

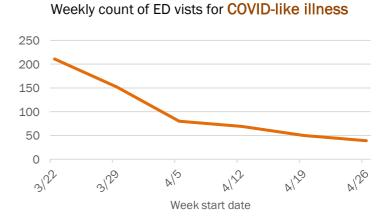


# Emergency department (ED) chief complaint and admission data for Brevard County





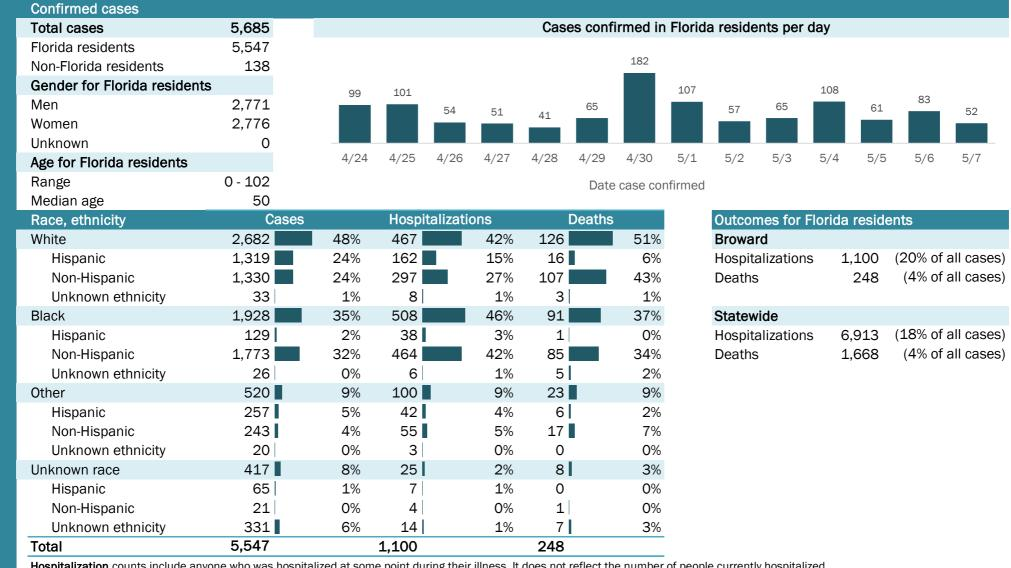
# Weekly count of ED vists for influenza-like illness 250 200 150 100 50 Week start date



# **Coronavirus: summary for Broward County**

Data for May 8, 2020 (verified at 10 AM)

Data in this report are provisional and subject to change.



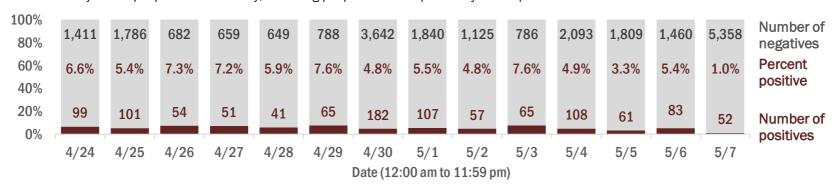
Hospitalization counts include anyone who was hospitalized at some point during their illness. It does not reflect the number of people currently hospitalized.

Other race includes any person with a race of American Indian/Alaskan native, Asian, native Hawaiian/Pacific Islander, or other.

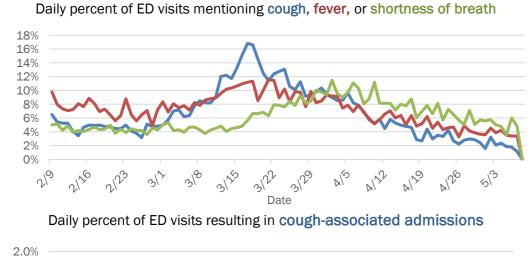
### Laboratory testing for Florida residents and non-Florida residents over the past 2 weeks

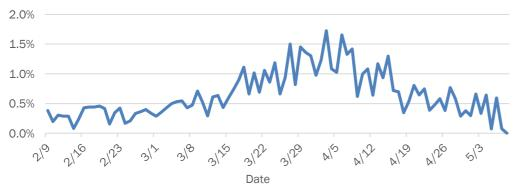
Number and percent of positive labs

These counts include the number of people for whom the department received laboratory results by day. This percent is the number of people who test positive for the first time divided by all the people tested that day, excluding people who have previously tested positive.

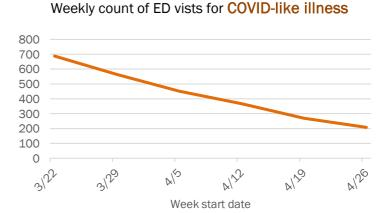


# Emergency department (ED) chief complaint and admission data for Broward County





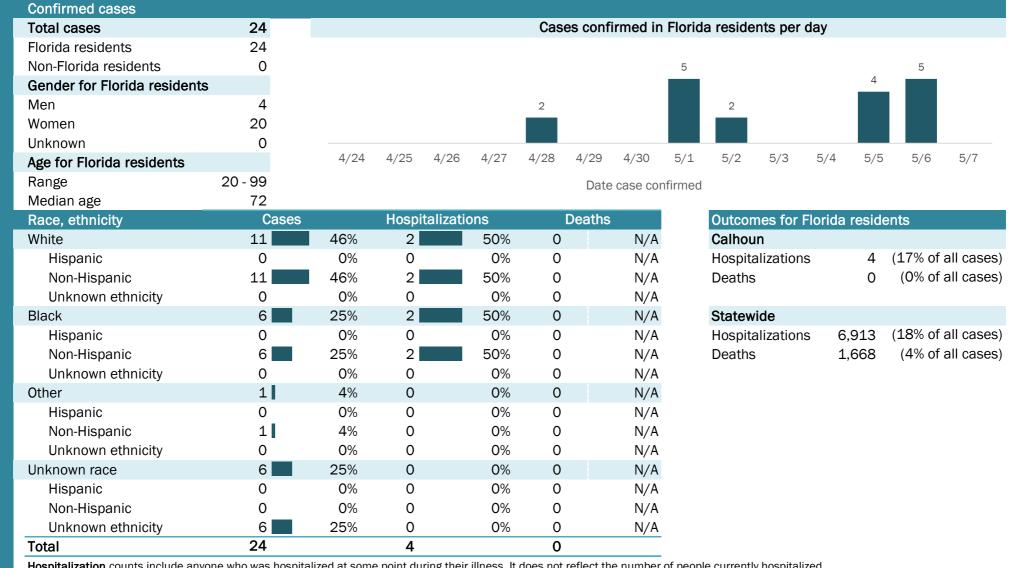
# Weekly count of ED vists for influenza-like illness 900 800 700 600 500 400 300 200 100 0 Week start date



# **Coronavirus: summary for Calhoun County**

Data for May 8, 2020 (verified at 10 AM)

Data in this report are provisional and subject to change.



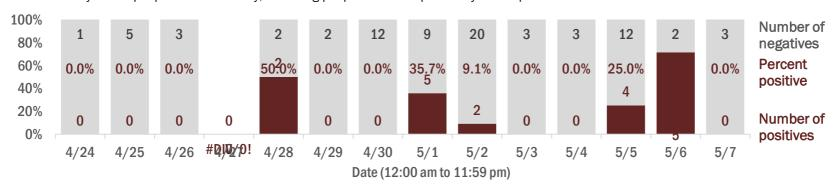
Hospitalization counts include anyone who was hospitalized at some point during their illness. It does not reflect the number of people currently hospitalized.

Other race includes any person with a race of American Indian/Alaskan native, Asian, native Hawaiian/Pacific Islander, or other.

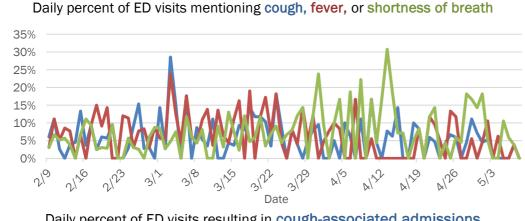
### Laboratory testing for Florida residents and non-Florida residents over the past 2 weeks

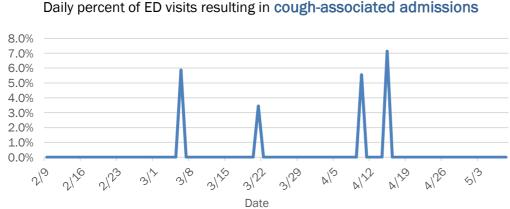
Number and percent of positive labs

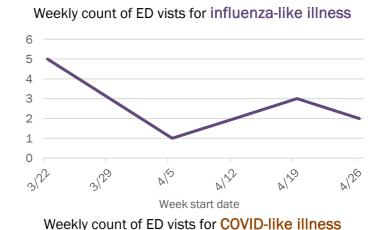
These counts include the number of people for whom the department received laboratory results by day. This percent is the number of people who test positive for the first time divided by all the people tested that day, excluding people who have previously tested positive.

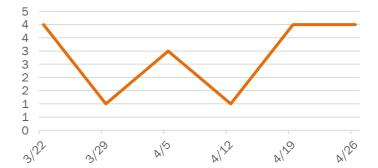


# Emergency department (ED) chief complaint and admission data for Calhoun County







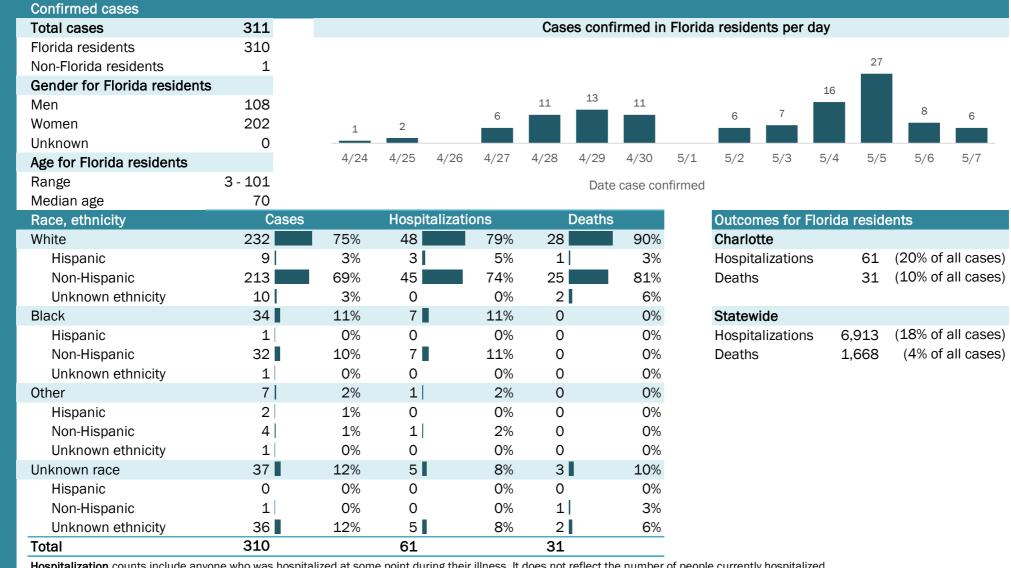


Week start date

# **Coronavirus: summary for Charlotte County**

Data for May 8, 2020 (verified at 10 AM)

Data in this report are provisional and subject to change.



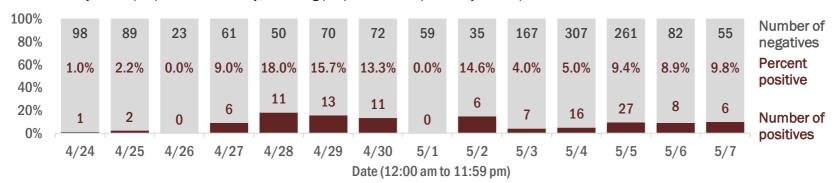
Hospitalization counts include anyone who was hospitalized at some point during their illness. It does not reflect the number of people currently hospitalized.

Other race includes any person with a race of American Indian/Alaskan native, Asian, native Hawaiian/Pacific Islander, or other.

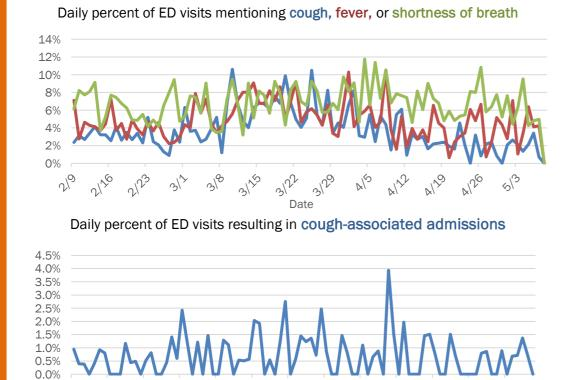
### Laboratory testing for Florida residents and non-Florida residents over the past 2 weeks

Number and percent of positive labs

These counts include the number of people for whom the department received laboratory results by day. This percent is the number of people who test positive for the first time divided by all the people tested that day, excluding people who have previously tested positive.

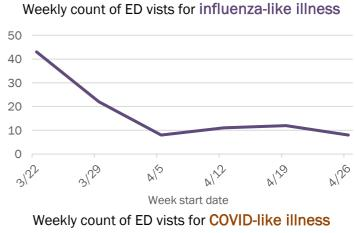


# Emergency department (ED) chief complaint and admission data for Charlotte County



3/20

3/22

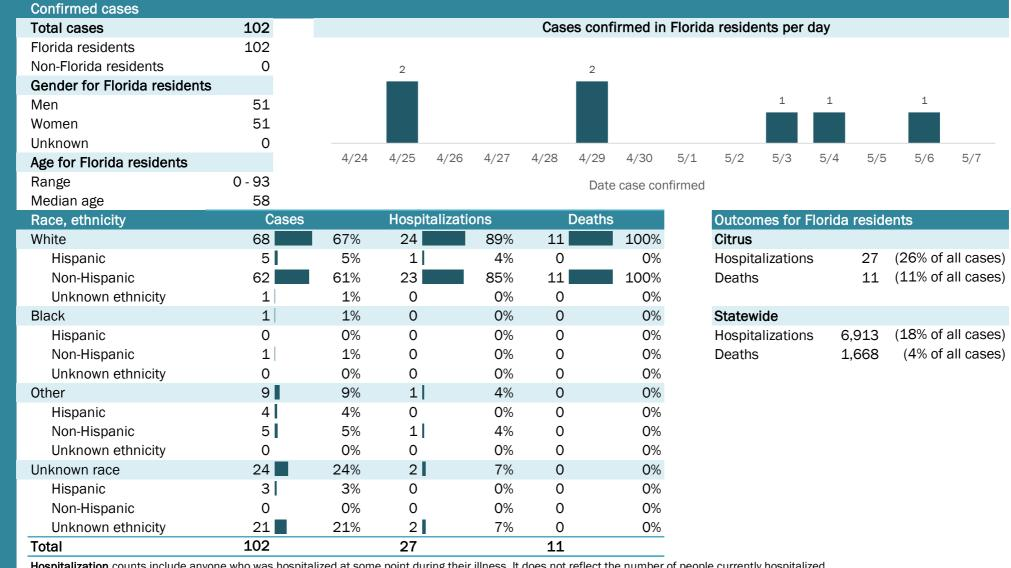




# **Coronavirus: summary for Citrus County**

Data for May 8, 2020 (verified at 10 AM)

Data in this report are provisional and subject to change.



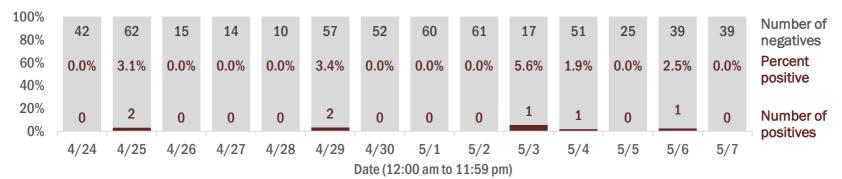
Hospitalization counts include anyone who was hospitalized at some point during their illness. It does not reflect the number of people currently hospitalized.

Other race includes any person with a race of American Indian/Alaskan native, Asian, native Hawaiian/Pacific Islander, or other.

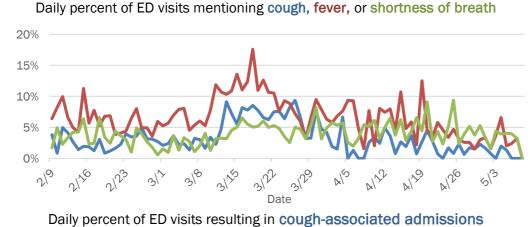
### Laboratory testing for Florida residents and non-Florida residents over the past 2 weeks

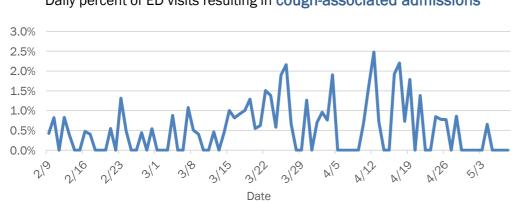
Number and percent of positive labs

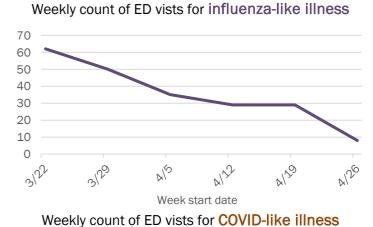
These counts include the number of people for whom the department received laboratory results by day. This percent is the number of people who test positive for the first time divided by all the people tested that day, excluding people who have previously tested positive.



# Emergency department (ED) chief complaint and admission data for Citrus County





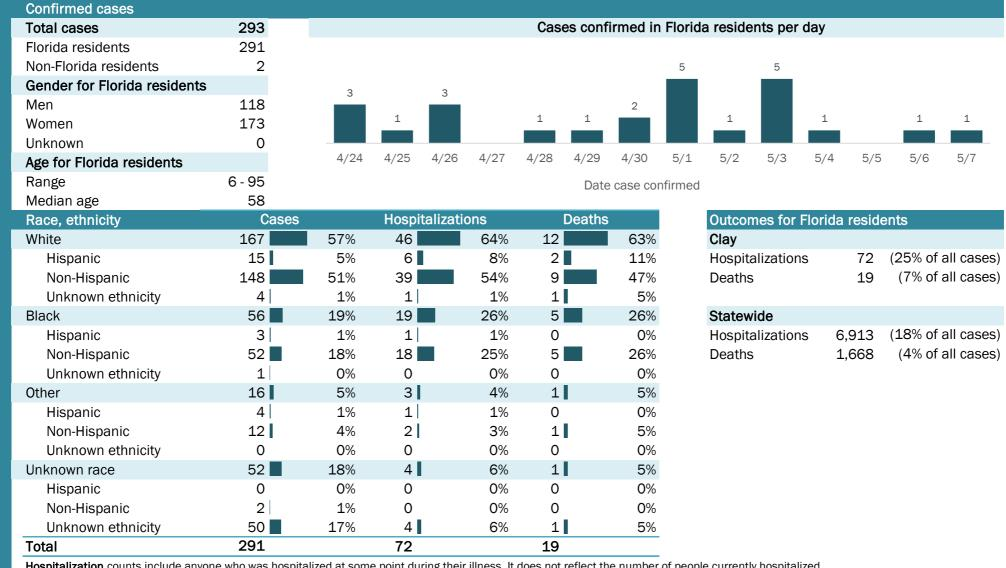




# **Coronavirus: summary for Clay County**

Data for May 8, 2020 (verified at 10 AM)

Data in this report are provisional and subject to change.



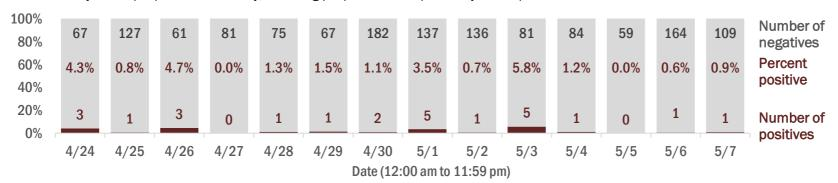
Hospitalization counts include anyone who was hospitalized at some point during their illness. It does not reflect the number of people currently hospitalized.

Other race includes any person with a race of American Indian/Alaskan native, Asian, native Hawaiian/Pacific Islander, or other.

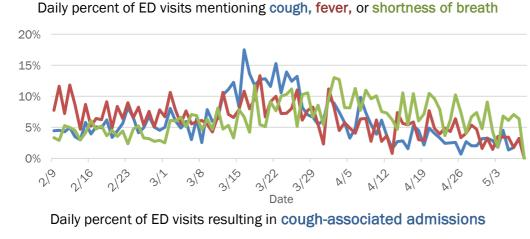
### Laboratory testing for Florida residents and non-Florida residents over the past 2 weeks

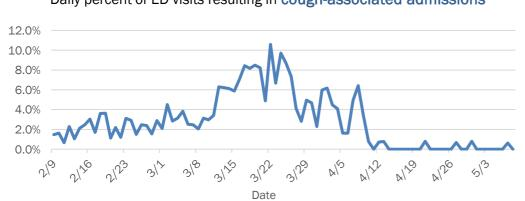
Number and percent of positive labs

These counts include the number of people for whom the department received laboratory results by day. This percent is the number of people who test positive for the first time divided by all the people tested that day, excluding people who have previously tested positive.

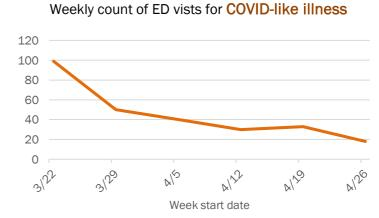


# Emergency department (ED) chief complaint and admission data for Clay County





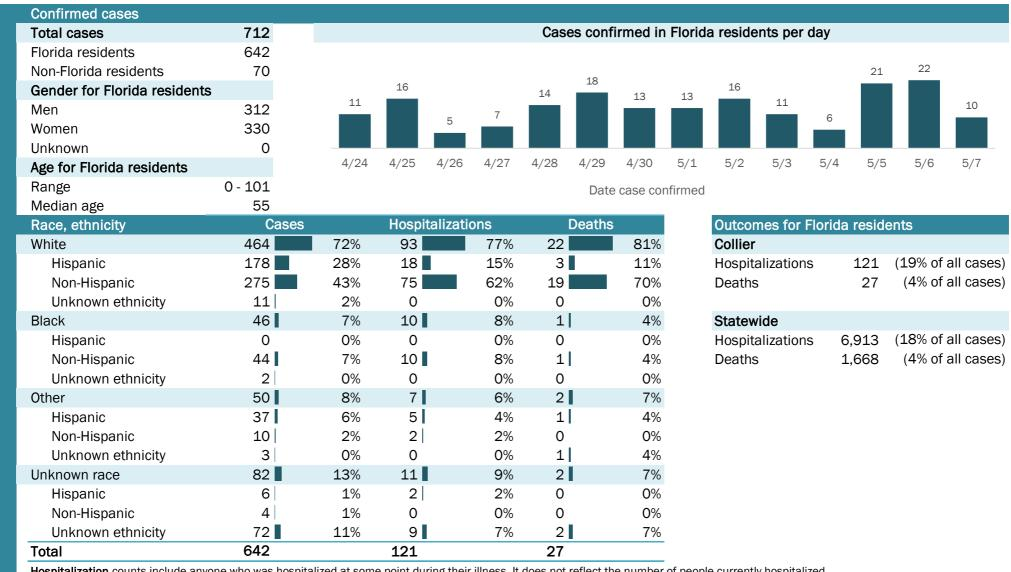
# Weekly count of ED vists for influenza-like illness 80 70 60 50 40 30 0 3/22 Week start date



# **Coronavirus: summary for Collier County**

Data for May 8, 2020 (verified at 10 AM)

Data in this report are provisional and subject to change.



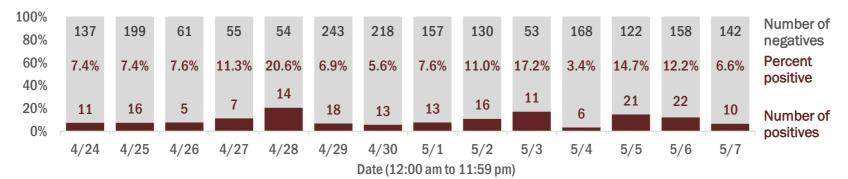
Hospitalization counts include anyone who was hospitalized at some point during their illness. It does not reflect the number of people currently hospitalized.

Other race includes any person with a race of American Indian/Alaskan native, Asian, native Hawaiian/Pacific Islander, or other.

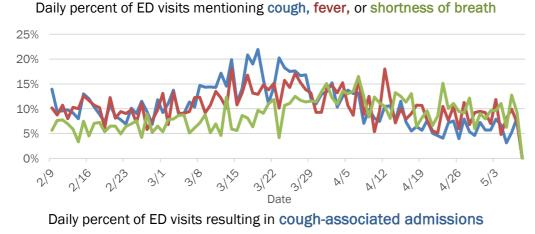
### Laboratory testing for Florida residents and non-Florida residents over the past 2 weeks

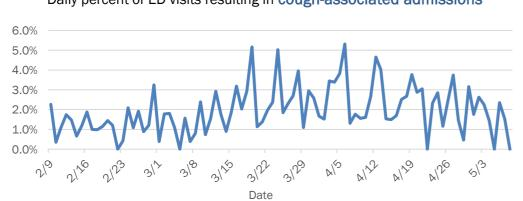
Number and percent of positive labs

These counts include the number of people for whom the department received laboratory results by day. This percent is the number of people who test positive for the first time divided by all the people tested that day, excluding people who have previously tested positive.

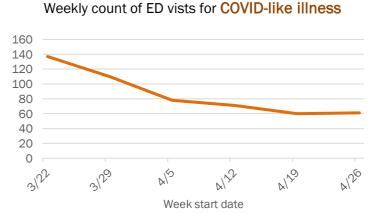


# Emergency department (ED) chief complaint and admission data for Collier County





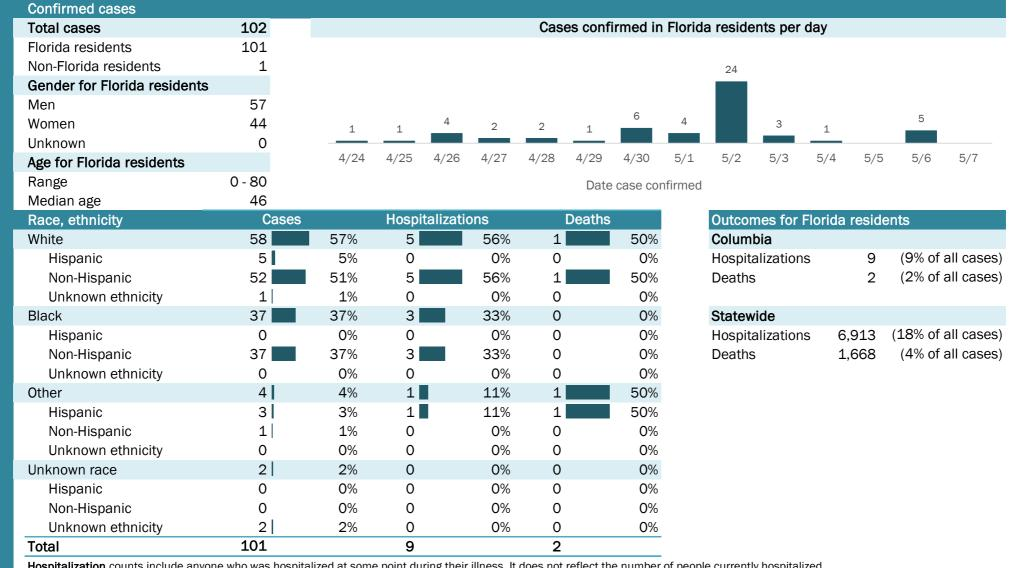
# Weekly count of ED vists for influenza-like illness 140 120 100 80 60 40 20 0 Week start date



# **Coronavirus: summary for Columbia County**

Data for May 8, 2020 (verified at 10 AM)

Data in this report are provisional and subject to change.



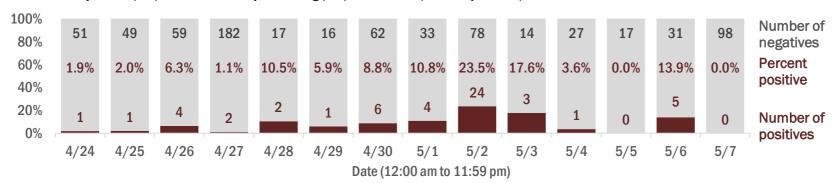
Hospitalization counts include anyone who was hospitalized at some point during their illness. It does not reflect the number of people currently hospitalized.

Other race includes any person with a race of American Indian/Alaskan native, Asian, native Hawaiian/Pacific Islander, or other.

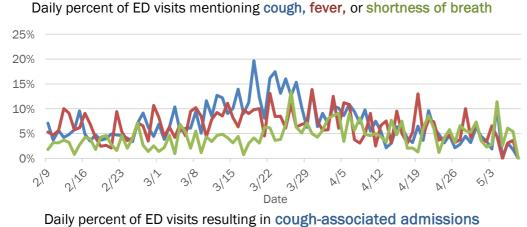
### Laboratory testing for Florida residents and non-Florida residents over the past 2 weeks

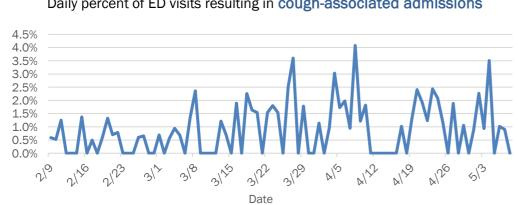
Number and percent of positive labs

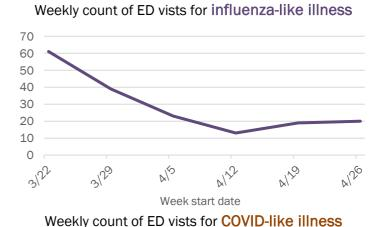
These counts include the number of people for whom the department received laboratory results by day. This percent is the number of people who test positive for the first time divided by all the people tested that day, excluding people who have previously tested positive.



# Emergency department (ED) chief complaint and admission data for Columbia County





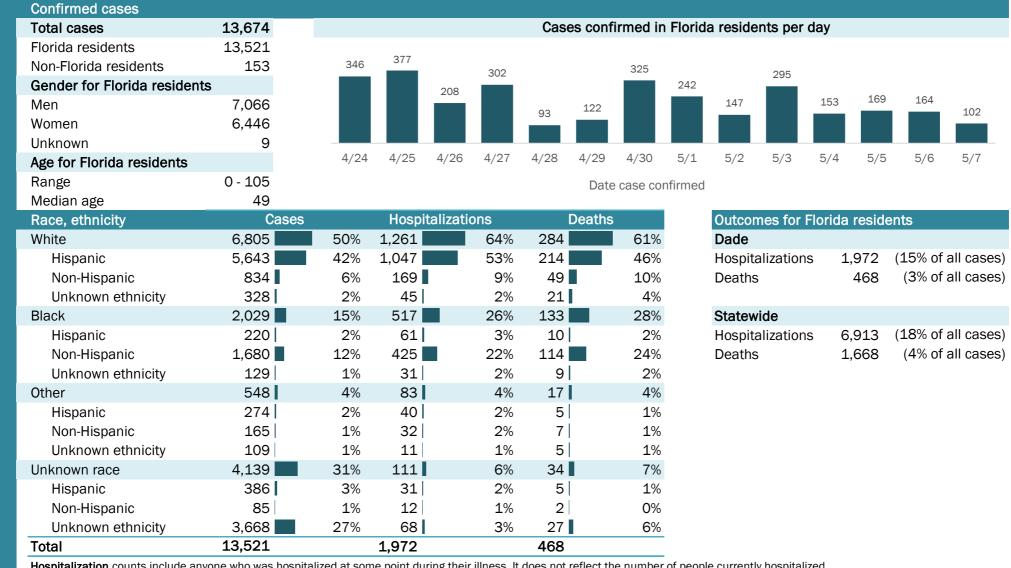




# **Coronavirus: summary for Dade County**

Data for May 8, 2020 (verified at 10 AM)

Data in this report are provisional and subject to change.



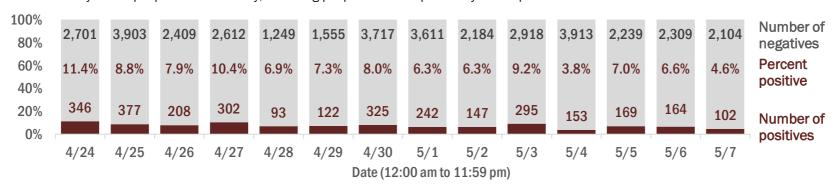
Hospitalization counts include anyone who was hospitalized at some point during their illness. It does not reflect the number of people currently hospitalized.

Other race includes any person with a race of American Indian/Alaskan native, Asian, native Hawaiian/Pacific Islander, or other.

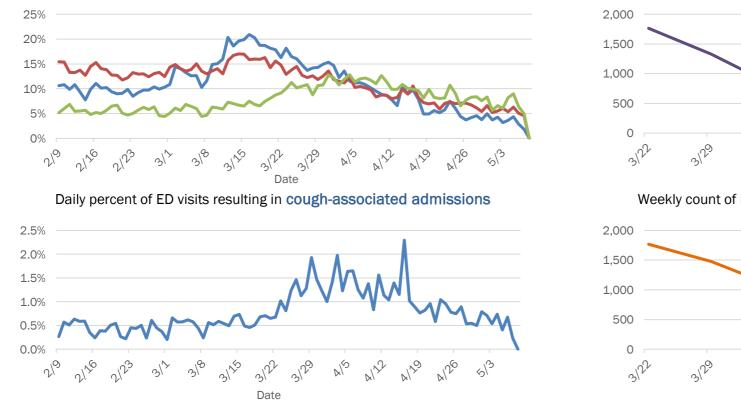
### Laboratory testing for Florida residents and non-Florida residents over the past 2 weeks

Number and percent of positive labs

These counts include the number of people for whom the department received laboratory results by day. This percent is the number of people who test positive for the first time divided by all the people tested that day, excluding people who have previously tested positive.



# Emergency department (ED) chief complaint and admission data for Dade County Daily percent of ED visits mentioning cough, fever, or shortness of breath



Week start date

Weekly count of ED vists for COVID-like illness

2,000

1,500

1,000

500

Week start date

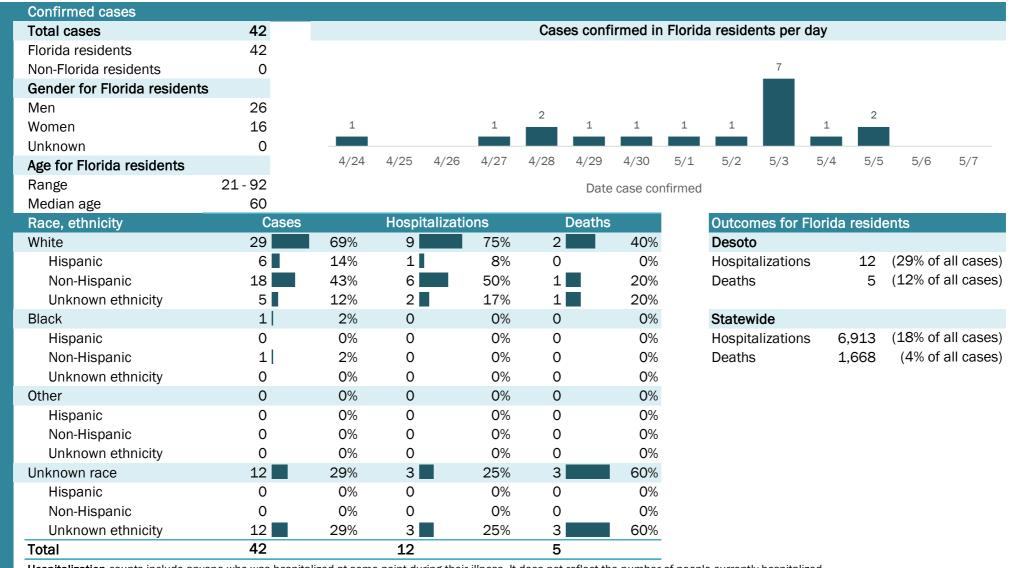
Week start date

Weekly count of ED vists for influenza-like illness

# **Coronavirus: summary for Desoto County**

Data for May 8, 2020 (verified at 10 AM)

Data in this report are provisional and subject to change.



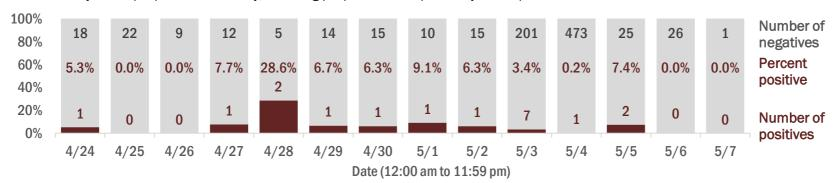
Hospitalization counts include anyone who was hospitalized at some point during their illness. It does not reflect the number of people currently hospitalized.

Other race includes any person with a race of American Indian/Alaskan native, Asian, native Hawaiian/Pacific Islander, or other.

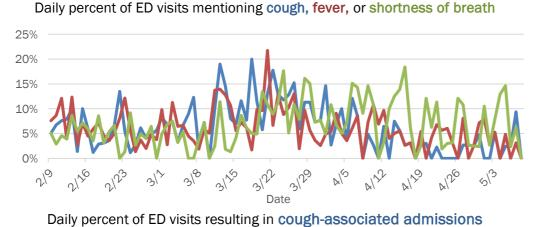
### Laboratory testing for Florida residents and non-Florida residents over the past 2 weeks

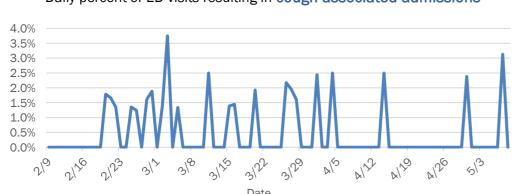
Number and percent of positive labs

These counts include the number of people for whom the department received laboratory results by day. This percent is the number of people who test positive for the first time divided by all the people tested that day, excluding people who have previously tested positive.

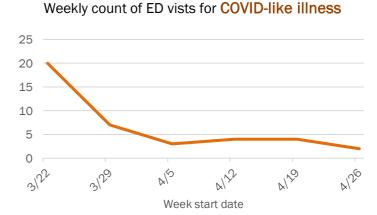


# Emergency department (ED) chief complaint and admission data for Desoto County





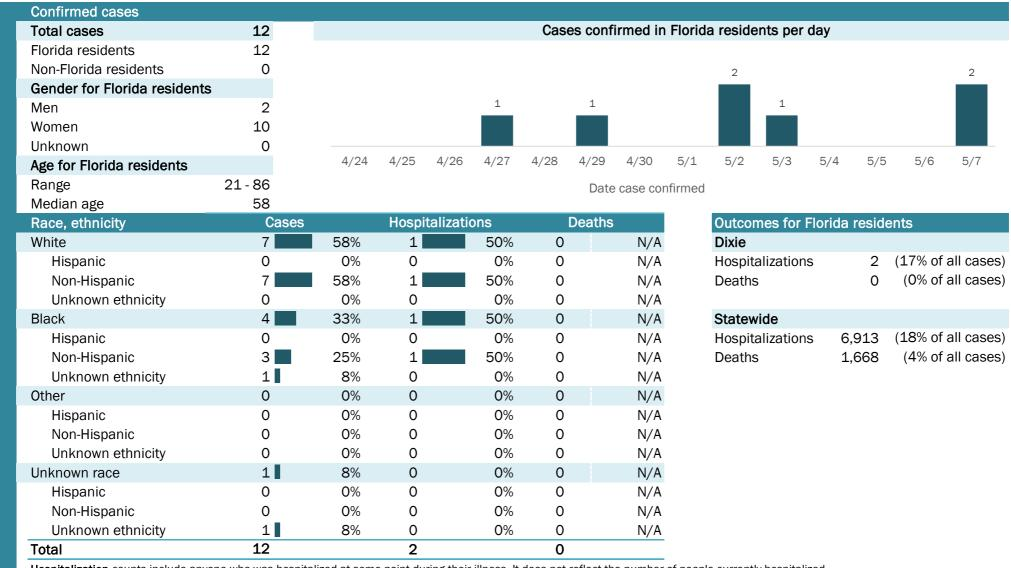
# Weekly count of ED vists for influenza-like illness 25 20 15 10 5 Week start date



# **Coronavirus: summary for Dixie County**

Data for May 8, 2020 (verified at 10 AM)

Data in this report are provisional and subject to change.



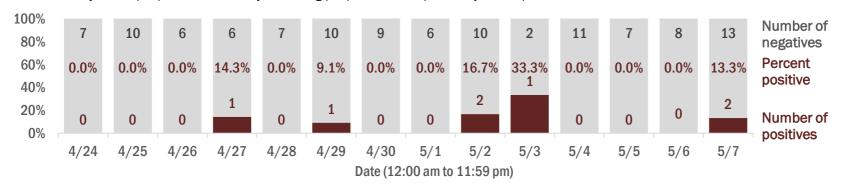
Hospitalization counts include anyone who was hospitalized at some point during their illness. It does not reflect the number of people currently hospitalized.

Other race includes any person with a race of American Indian/Alaskan native, Asian, native Hawaiian/Pacific Islander, or other.

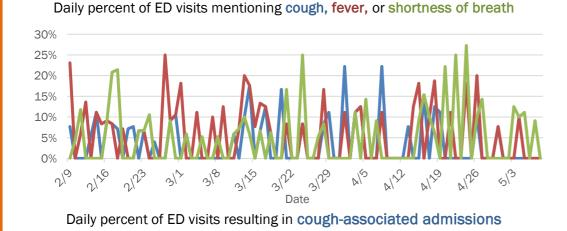
### Laboratory testing for Florida residents and non-Florida residents over the past 2 weeks

Number and percent of positive labs

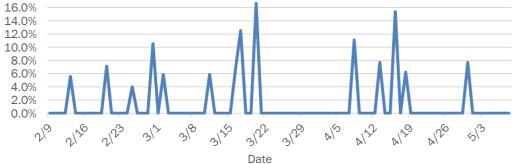
These counts include the number of people for whom the department received laboratory results by day. This percent is the number of people who test positive for the first time divided by all the people tested that day, excluding people who have previously tested positive.



# Emergency department (ED) chief complaint and admission data for Dixie County







### Weekly count of ED vists for influenza-like illness



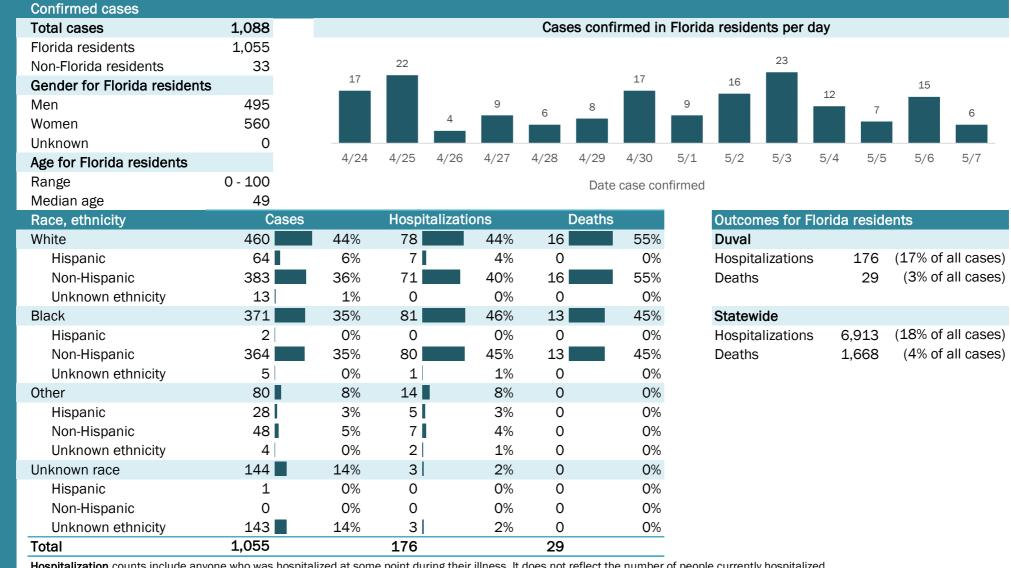
# Weekly count of ED vists for COVID-like illness



# **Coronavirus: summary for Duval County**

Data for May 8, 2020 (verified at 10 AM)

Data in this report are provisional and subject to change.



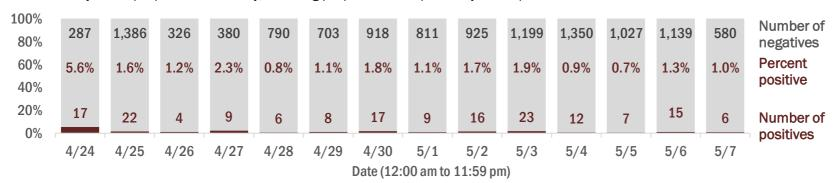
Hospitalization counts include anyone who was hospitalized at some point during their illness. It does not reflect the number of people currently hospitalized.

Other race includes any person with a race of American Indian/Alaskan native, Asian, native Hawaiian/Pacific Islander, or other.

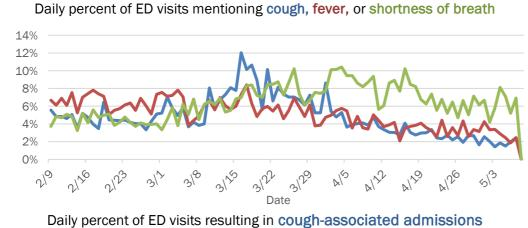
### Laboratory testing for Florida residents and non-Florida residents over the past 2 weeks

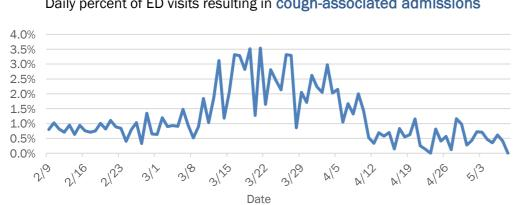
Number and percent of positive labs

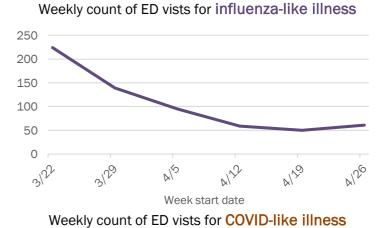
These counts include the number of people for whom the department received laboratory results by day. This percent is the number of people who test positive for the first time divided by all the people tested that day, excluding people who have previously tested positive.

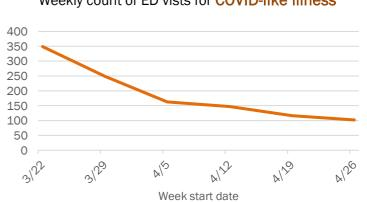


# Emergency department (ED) chief complaint and admission data for Duval County





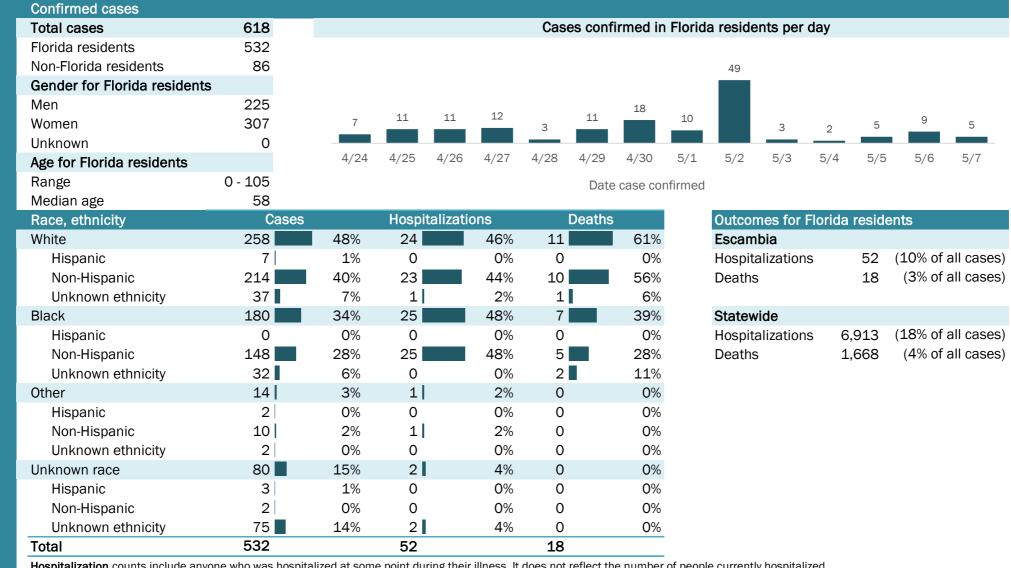




# **Coronavirus: summary for Escambia County**

Data for May 8, 2020 (verified at 10 AM)

Data in this report are provisional and subject to change.



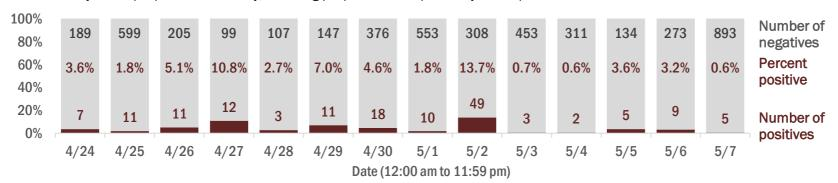
Hospitalization counts include anyone who was hospitalized at some point during their illness. It does not reflect the number of people currently hospitalized.

Other race includes any person with a race of American Indian/Alaskan native, Asian, native Hawaiian/Pacific Islander, or other.

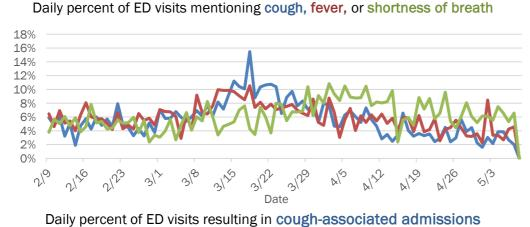
### Laboratory testing for Florida residents and non-Florida residents over the past 2 weeks

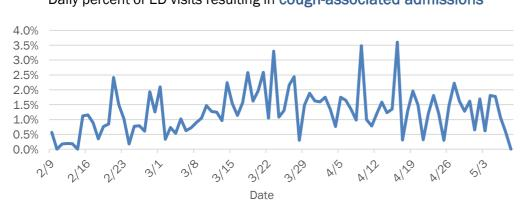
Number and percent of positive labs

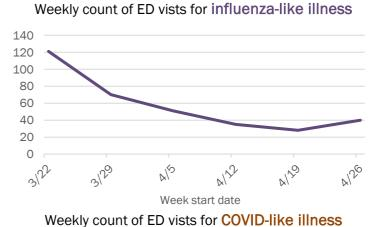
These counts include the number of people for whom the department received laboratory results by day. This percent is the number of people who test positive for the first time divided by all the people tested that day, excluding people who have previously tested positive.

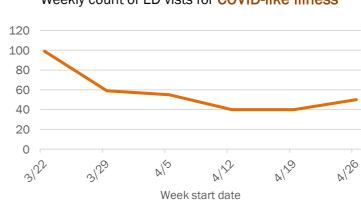


# Emergency department (ED) chief complaint and admission data for Escambia County





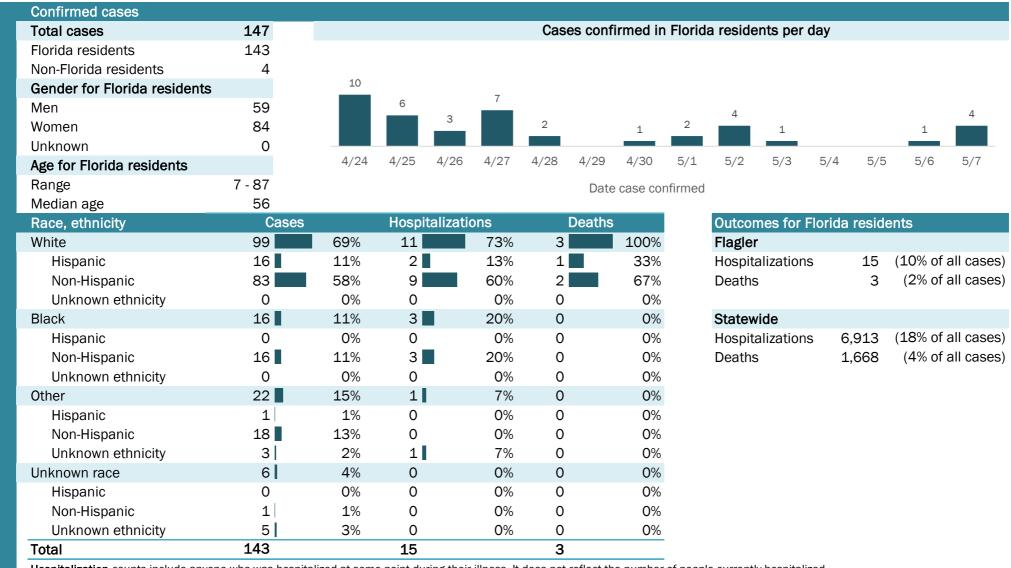




# **Coronavirus: summary for Flagler County**

Data for May 8, 2020 (verified at 10 AM)

Data in this report are provisional and subject to change.



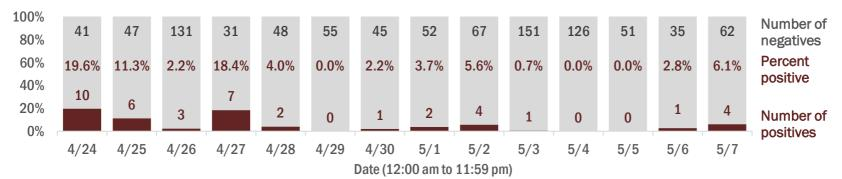
Hospitalization counts include anyone who was hospitalized at some point during their illness. It does not reflect the number of people currently hospitalized.

Other race includes any person with a race of American Indian/Alaskan native, Asian, native Hawaiian/Pacific Islander, or other.

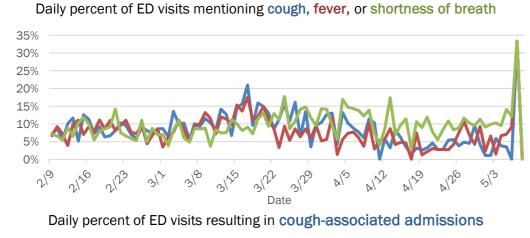
### Laboratory testing for Florida residents and non-Florida residents over the past 2 weeks

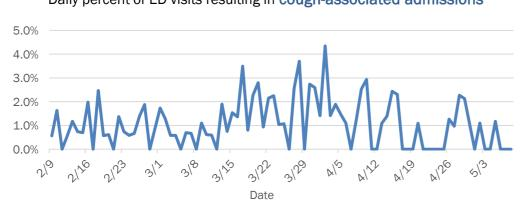
Number and percent of positive labs

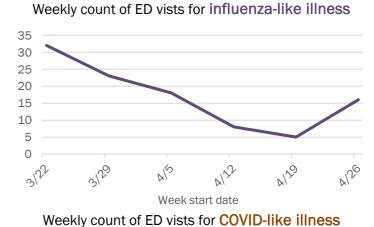
These counts include the number of people for whom the department received laboratory results by day. This percent is the number of people who test positive for the first time divided by all the people tested that day, excluding people who have previously tested positive.

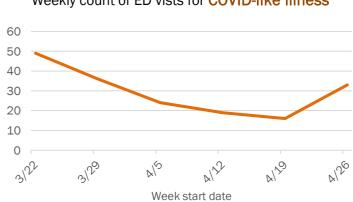


# Emergency department (ED) chief complaint and admission data for Flagler County





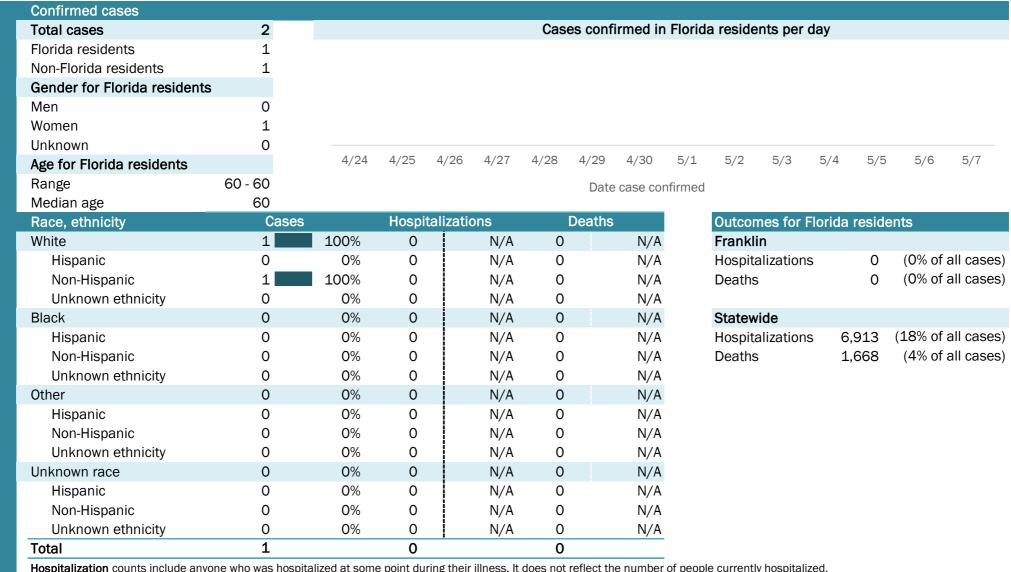




# **Coronavirus: summary for Franklin County**

Data for May 8, 2020 (verified at 10 AM)

Data in this report are provisional and subject to change.



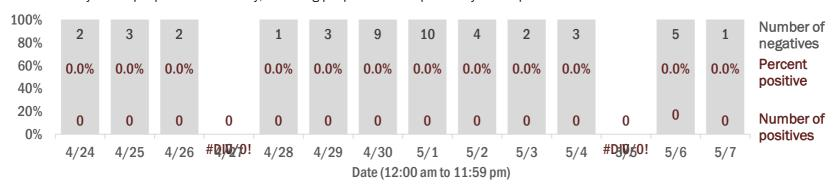
Hospitalization counts include anyone who was hospitalized at some point during their illness. It does not reflect the number of people currently hospitalized.

Other race includes any person with a race of American Indian/Alaskan native, Asian, native Hawaiian/Pacific Islander, or other.

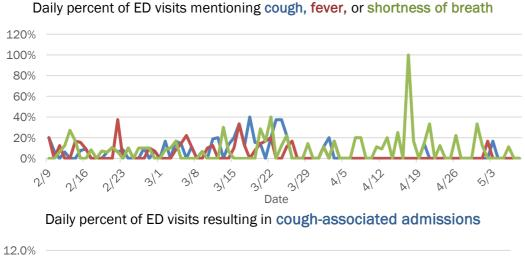
### Laboratory testing for Florida residents and non-Florida residents over the past 2 weeks

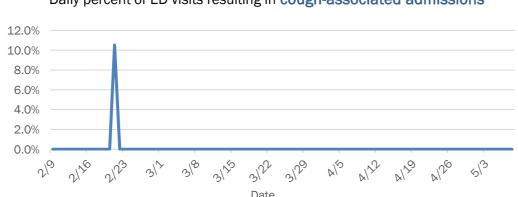
Number and percent of positive labs

These counts include the number of people for whom the department received laboratory results by day. This percent is the number of people who test positive for the first time divided by all the people tested that day, excluding people who have previously tested positive.

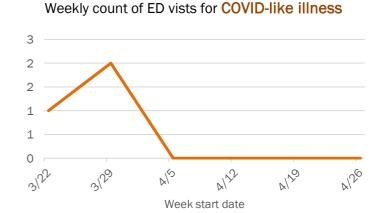


# Emergency department (ED) chief complaint and admission data for Franklin County





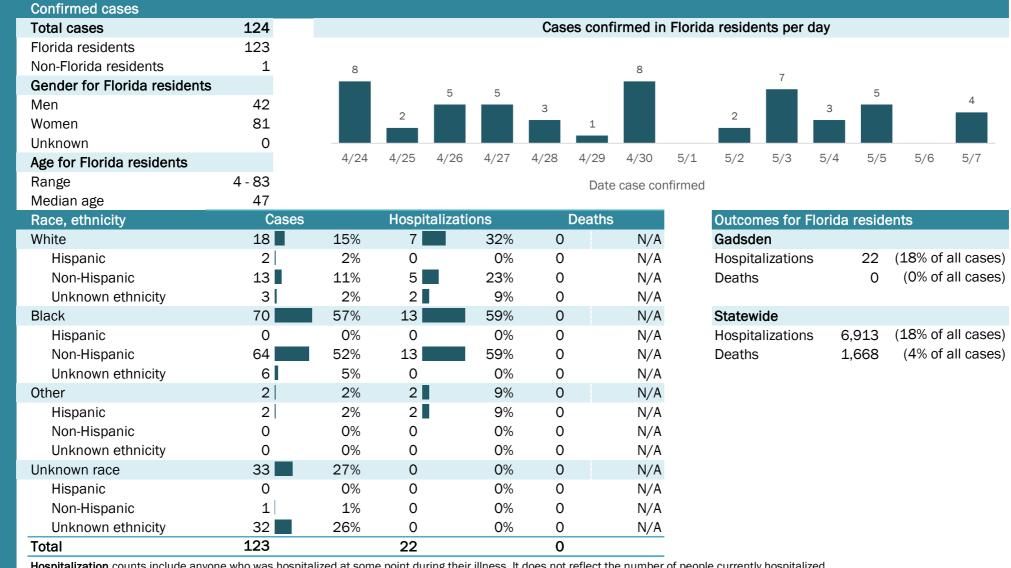
# Weekly count of ED vists for influenza-like illness 0 3/22 Week start date



# **Coronavirus: summary for Gadsden County**

Data for May 8, 2020 (verified at 10 AM)

Data in this report are provisional and subject to change.



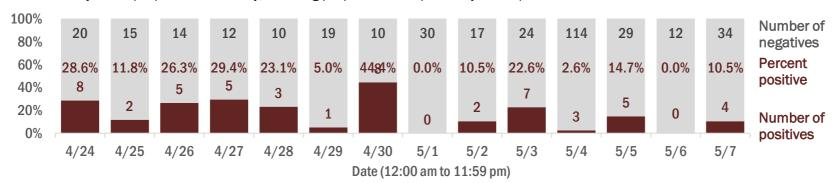
Hospitalization counts include anyone who was hospitalized at some point during their illness. It does not reflect the number of people currently hospitalized.

Other race includes any person with a race of American Indian/Alaskan native, Asian, native Hawaiian/Pacific Islander, or other.

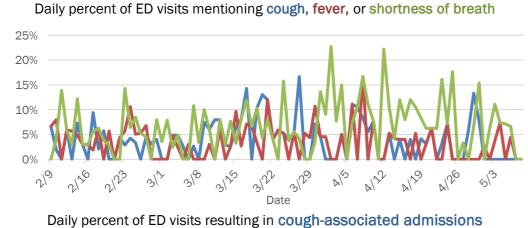
### Laboratory testing for Florida residents and non-Florida residents over the past 2 weeks

Number and percent of positive labs

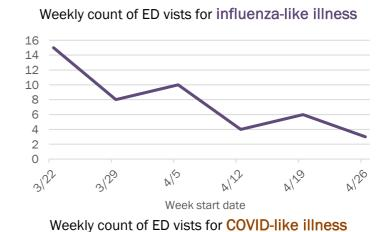
These counts include the number of people for whom the department received laboratory results by day. This percent is the number of people who test positive for the first time divided by all the people tested that day, excluding people who have previously tested positive.

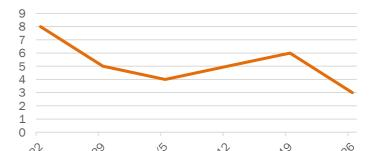


# Emergency department (ED) chief complaint and admission data for Gadsden County







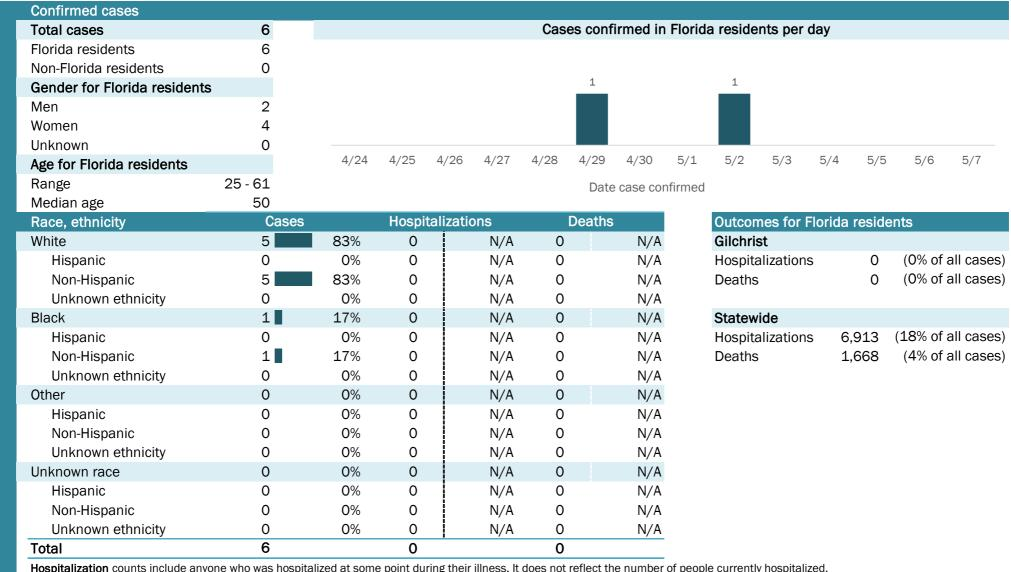


Week start date

# **Coronavirus: summary for Gilchrist County**

Data for May 8, 2020 (verified at 10 AM)

Data in this report are provisional and subject to change.



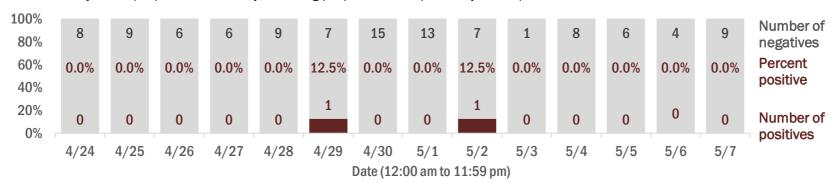
Hospitalization counts include anyone who was hospitalized at some point during their illness. It does not reflect the number of people currently hospitalized.

Other race includes any person with a race of American Indian/Alaskan native, Asian, native Hawaiian/Pacific Islander, or other.

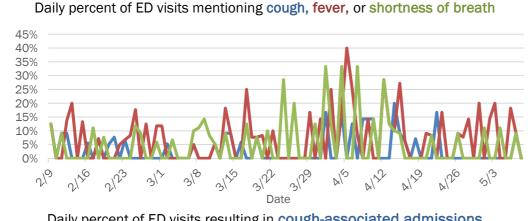
### Laboratory testing for Florida residents and non-Florida residents over the past 2 weeks

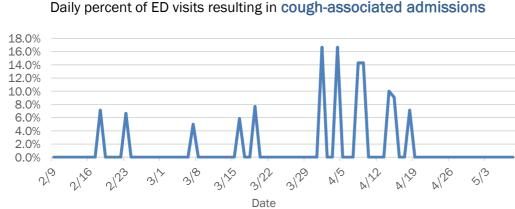
Number and percent of positive labs

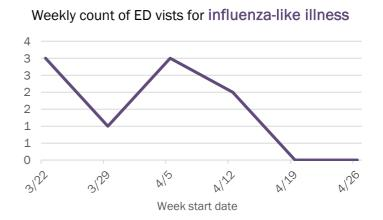
These counts include the number of people for whom the department received laboratory results by day. This percent is the number of people who test positive for the first time divided by all the people tested that day, excluding people who have previously tested positive.

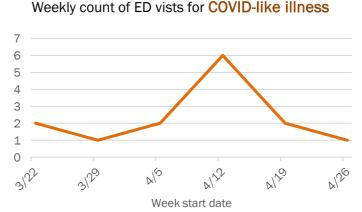


# Emergency department (ED) chief complaint and admission data for Gilchrist County





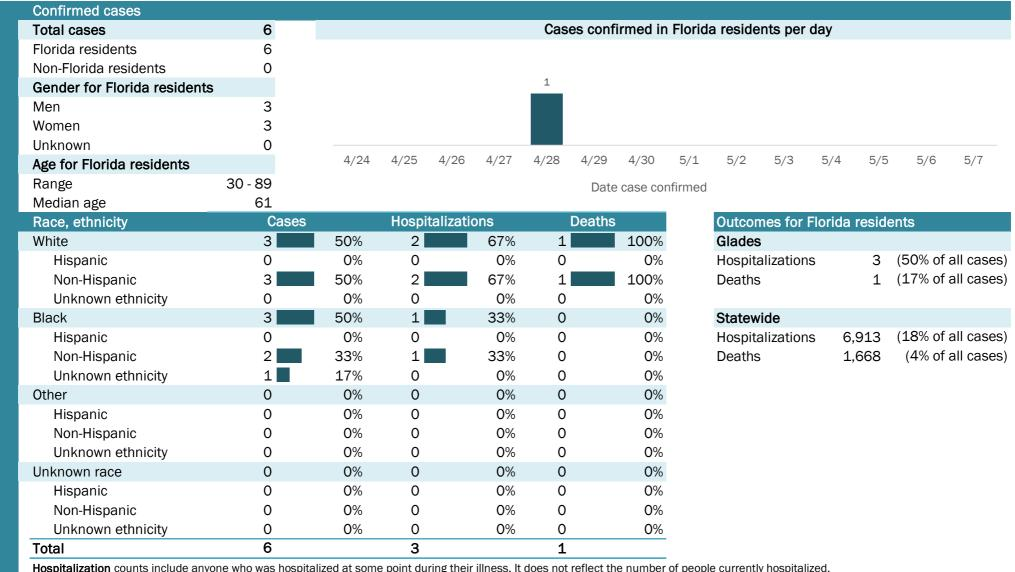




# **Coronavirus: summary for Glades County**

Data for May 8, 2020 (verified at 10 AM)

Data in this report are provisional and subject to change.



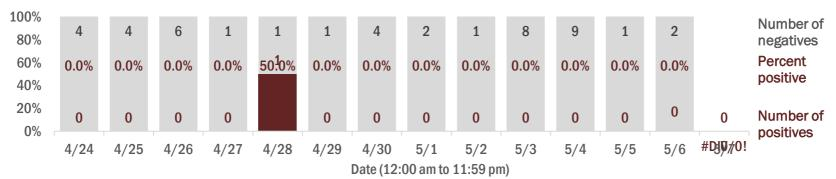
Hospitalization counts include anyone who was hospitalized at some point during their illness. It does not reflect the number of people currently hospitalized.

Other race includes any person with a race of American Indian/Alaskan native, Asian, native Hawaiian/Pacific Islander, or other.

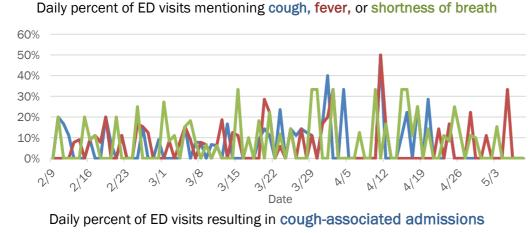
### Laboratory testing for Florida residents and non-Florida residents over the past 2 weeks

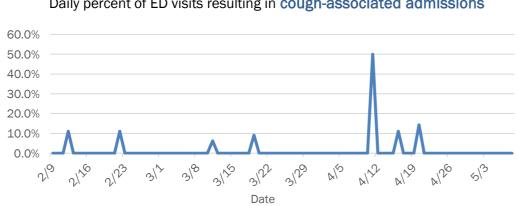
Number and percent of positive labs

These counts include the number of people for whom the department received laboratory results by day. This percent is the number of people who test positive for the first time divided by all the people tested that day, excluding people who have previously tested positive.

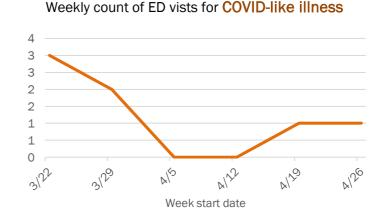


# Emergency department (ED) chief complaint and admission data for Glades County





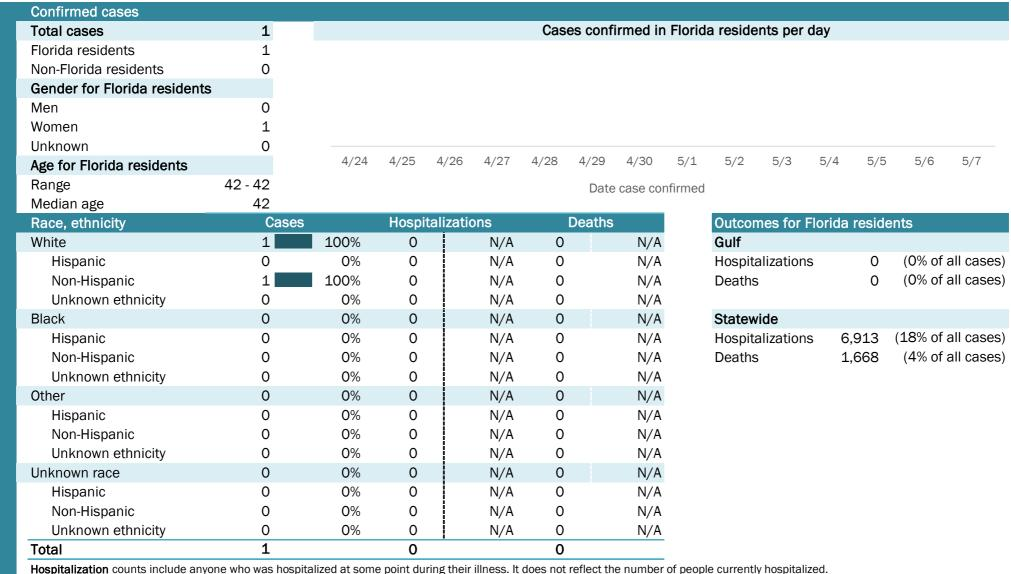
# Weekly count of ED vists for influenza-like illness 3 3 2 0 3/22 Week start date



# **Coronavirus: summary for Gulf County**

Data for May 8, 2020 (verified at 10 AM)

Data in this report are provisional and subject to change.



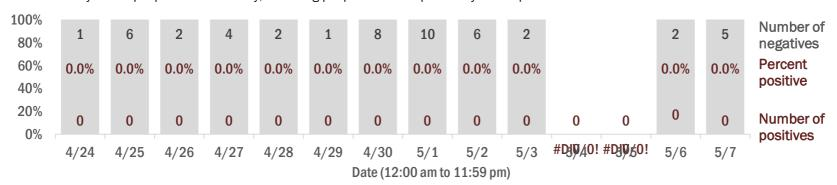
Hospitalization counts include anyone who was hospitalized at some point during their illness. It does not reflect the number of people currently hospitalized.

Other race includes any person with a race of American Indian/Alaskan native, Asian, native Hawaiian/Pacific Islander, or other.

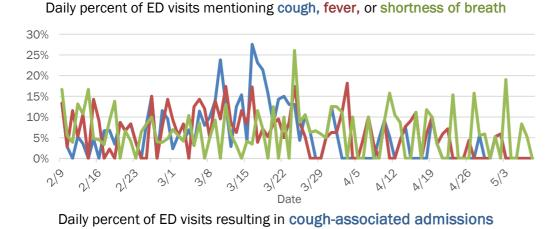
### Laboratory testing for Florida residents and non-Florida residents over the past 2 weeks

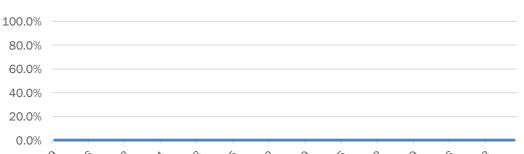
Number and percent of positive labs

These counts include the number of people for whom the department received laboratory results by day. This percent is the number of people who test positive for the first time divided by all the people tested that day, excluding people who have previously tested positive.

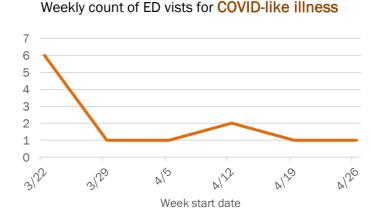


# Emergency department (ED) chief complaint and admission data for Gulf County





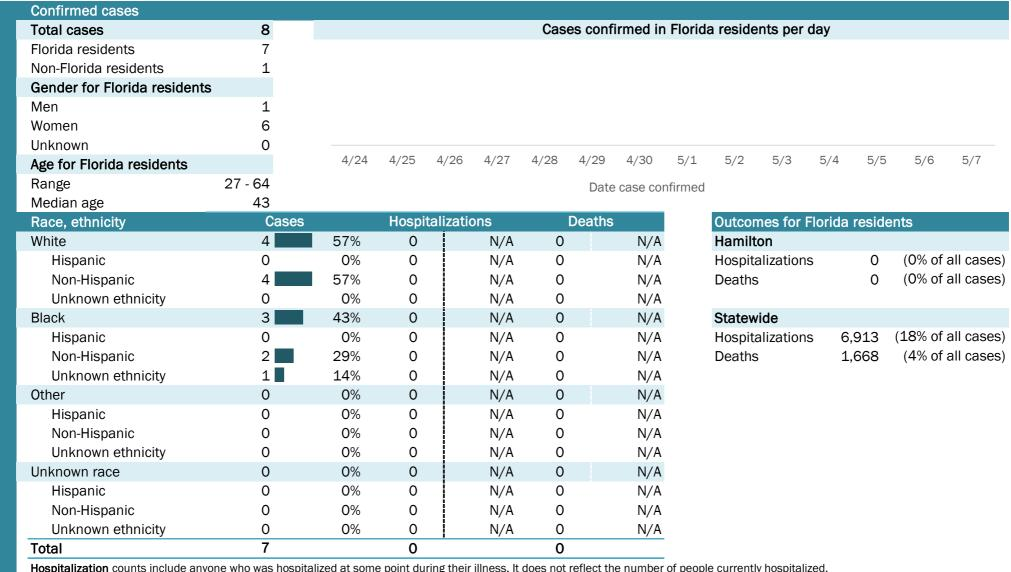
# Weekly count of ED vists for influenza-like illness 6 3 0 3/22 Week start date



# **Coronavirus: summary for Hamilton County**

Data for May 8, 2020 (verified at 10 AM)

Data in this report are provisional and subject to change.



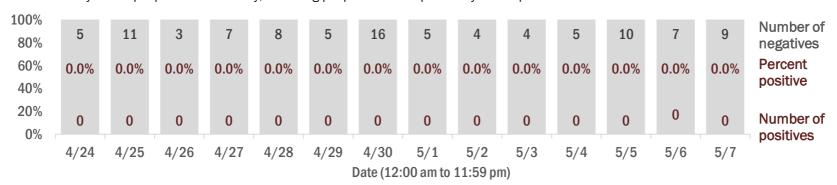
Hospitalization counts include anyone who was hospitalized at some point during their illness. It does not reflect the number of people currently hospitalized.

Other race includes any person with a race of American Indian/Alaskan native, Asian, native Hawaiian/Pacific Islander, or other.

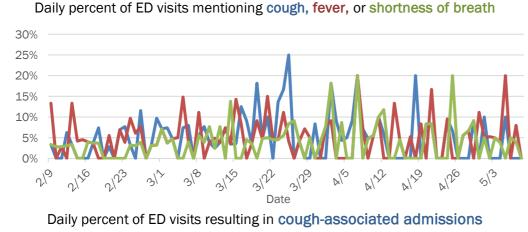
### Laboratory testing for Florida residents and non-Florida residents over the past 2 weeks

Number and percent of positive labs

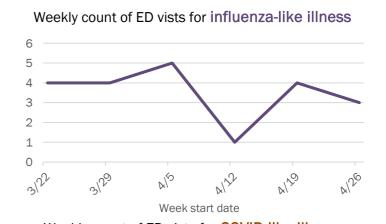
These counts include the number of people for whom the department received laboratory results by day. This percent is the number of people who test positive for the first time divided by all the people tested that day, excluding people who have previously tested positive.

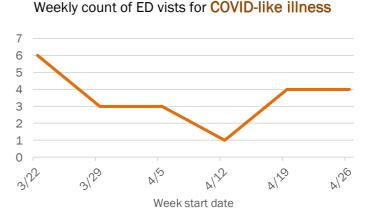


# Emergency department (ED) chief complaint and admission data for Hamilton County





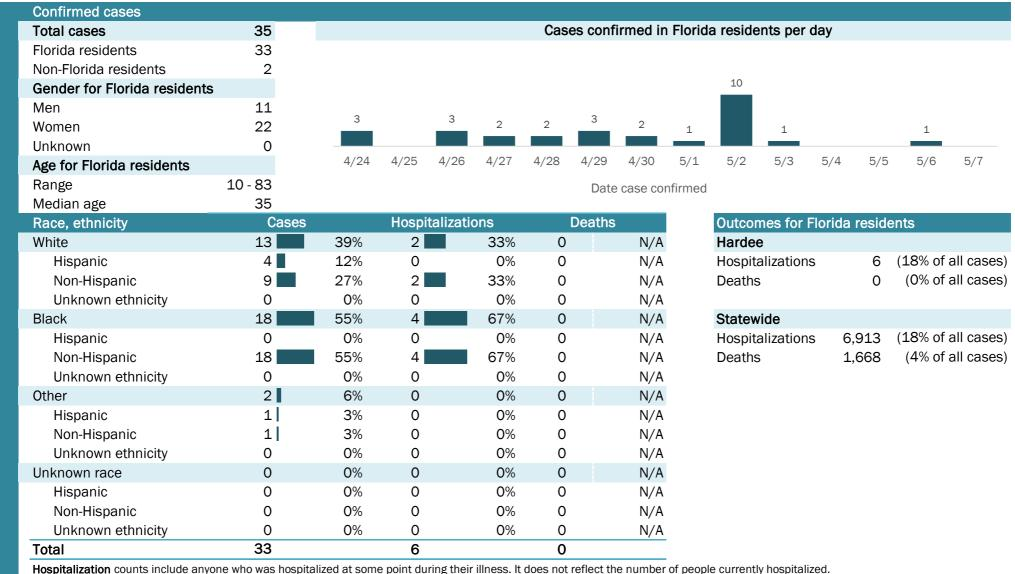




# **Coronavirus: summary for Hardee County**

Data for May 8, 2020 (verified at 10 AM)

Data in this report are provisional and subject to change.



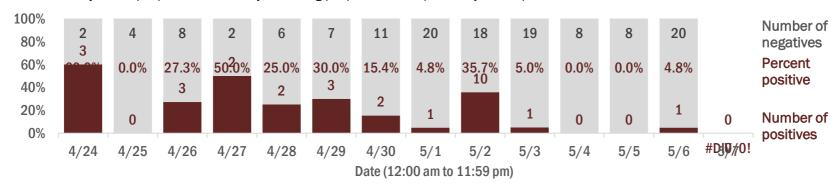
Hospitalization counts include anyone who was hospitalized at some point during their illness. It does not reflect the number of people currently hospitalized.

Other race includes any person with a race of American Indian/Alaskan native, Asian, native Hawaiian/Pacific Islander, or other.

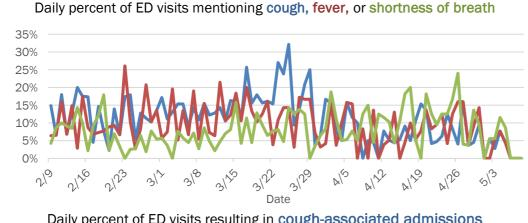
### Laboratory testing for Florida residents and non-Florida residents over the past 2 weeks

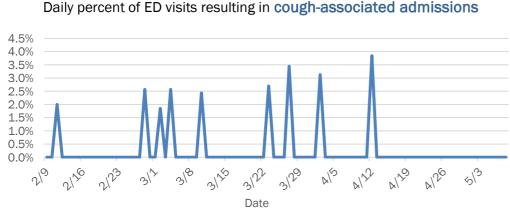
Number and percent of positive labs

These counts include the number of people for whom the department received laboratory results by day. This percent is the number of people who test positive for the first time divided by all the people tested that day, excluding people who have previously tested positive.

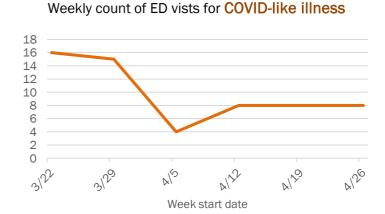


### Emergency department (ED) chief complaint and admission data for Hardee County





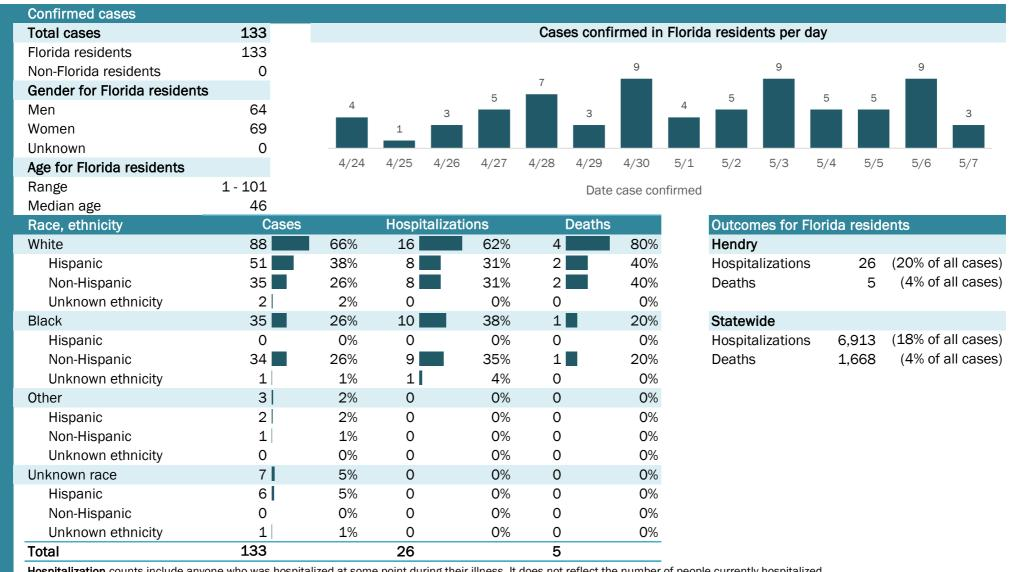
# Weekly count of ED vists for influenza-like illness 14 12 10 8 0 3/22 Week start date



# **Coronavirus: summary for Hendry County**

Data for May 8, 2020 (verified at 10 AM)

Data in this report are provisional and subject to change.



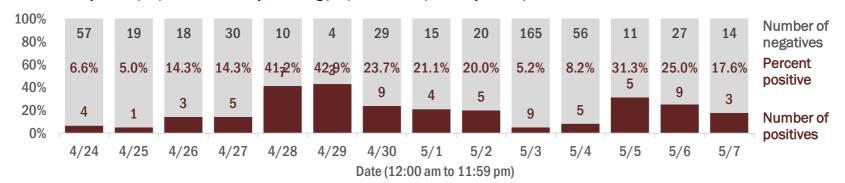
Hospitalization counts include anyone who was hospitalized at some point during their illness. It does not reflect the number of people currently hospitalized.

Other race includes any person with a race of American Indian/Alaskan native, Asian, native Hawaiian/Pacific Islander, or other.

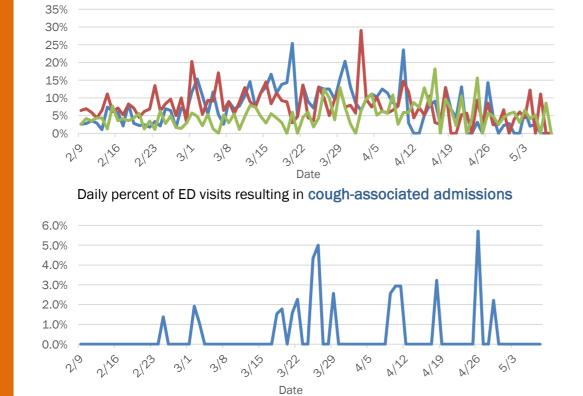
### Laboratory testing for Florida residents and non-Florida residents over the past 2 weeks

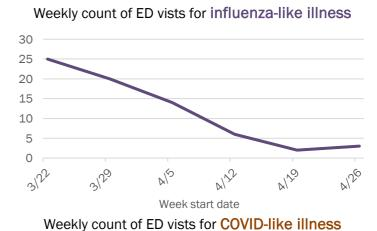
Number and percent of positive labs

These counts include the number of people for whom the department received laboratory results by day. This percent is the number of people who test positive for the first time divided by all the people tested that day, excluding people who have previously tested positive.



# Emergency department (ED) chief complaint and admission data for Hendry County Daily percent of ED visits mentioning cough, fever, or shortness of breath



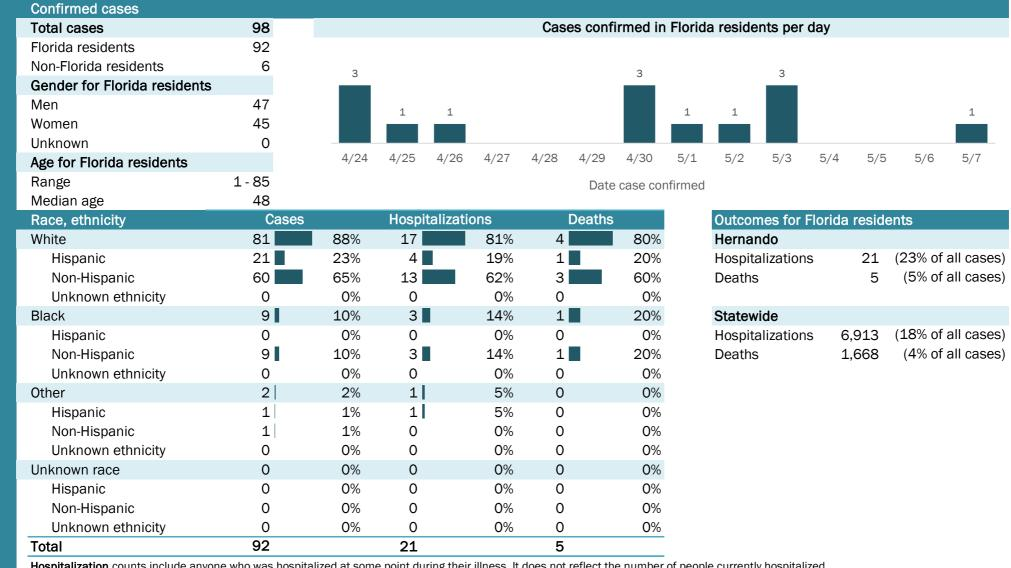




# **Coronavirus: summary for Hernando County**

Data for May 8, 2020 (verified at 10 AM)

Data in this report are provisional and subject to change.



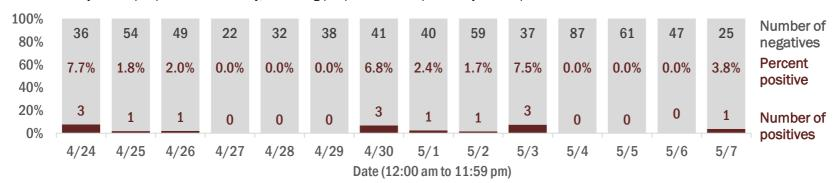
Hospitalization counts include anyone who was hospitalized at some point during their illness. It does not reflect the number of people currently hospitalized.

Other race includes any person with a race of American Indian/Alaskan native, Asian, native Hawaiian/Pacific Islander, or other.

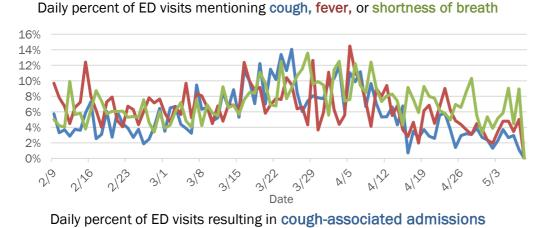
### Laboratory testing for Florida residents and non-Florida residents over the past 2 weeks

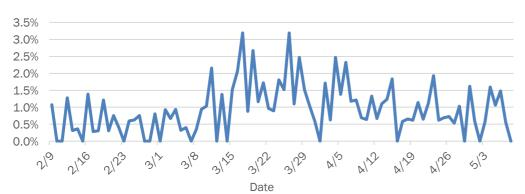
Number and percent of positive labs

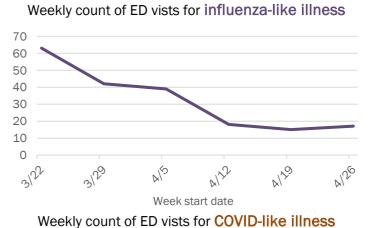
These counts include the number of people for whom the department received laboratory results by day. This percent is the number of people who test positive for the first time divided by all the people tested that day, excluding people who have previously tested positive.

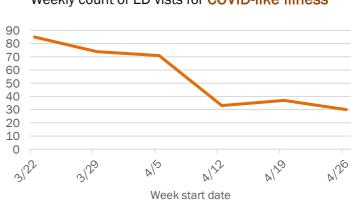


# Emergency department (ED) chief complaint and admission data for Hernando County





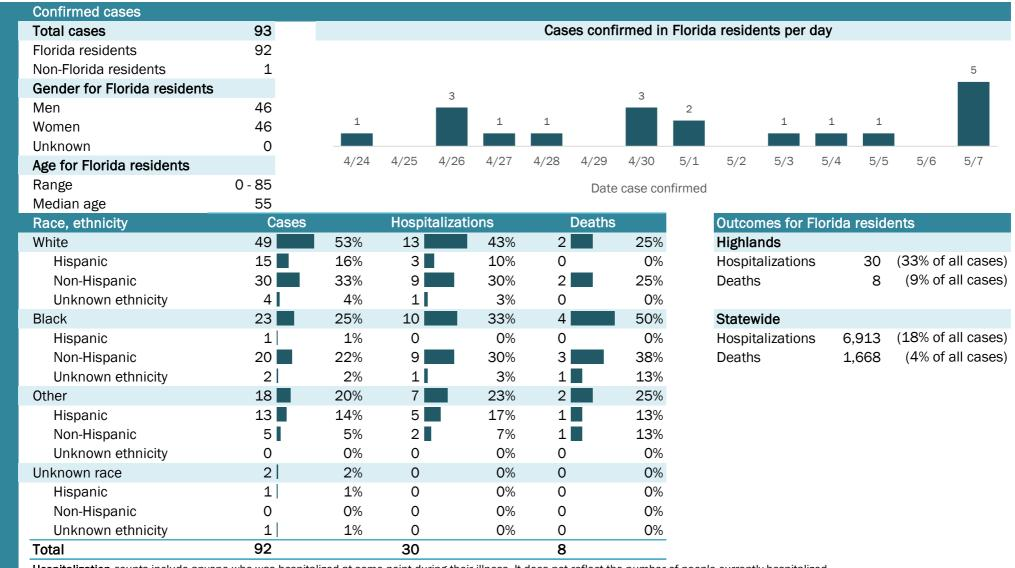




# **Coronavirus: summary for Highlands County**

Data for May 8, 2020 (verified at 10 AM)

Data in this report are provisional and subject to change.



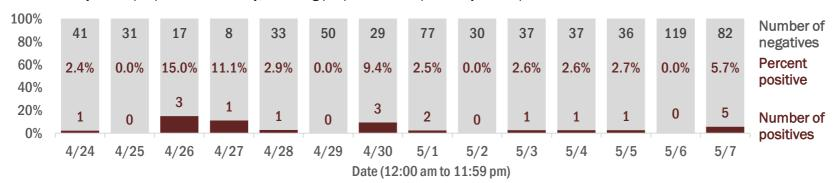
Hospitalization counts include anyone who was hospitalized at some point during their illness. It does not reflect the number of people currently hospitalized.

Other race includes any person with a race of American Indian/Alaskan native, Asian, native Hawaiian/Pacific Islander, or other.

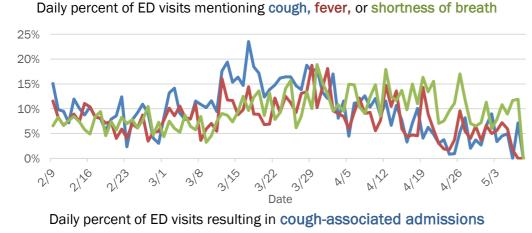
### Laboratory testing for Florida residents and non-Florida residents over the past 2 weeks

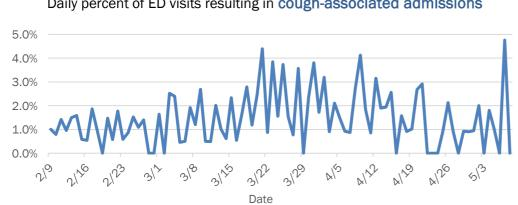
Number and percent of positive labs

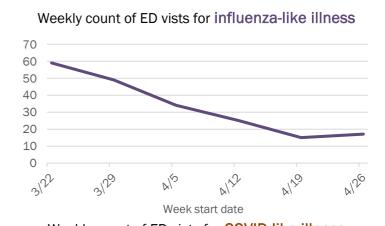
These counts include the number of people for whom the department received laboratory results by day. This percent is the number of people who test positive for the first time divided by all the people tested that day, excluding people who have previously tested positive.

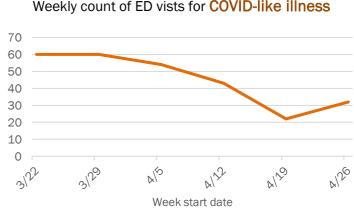


# Emergency department (ED) chief complaint and admission data for Highlands County





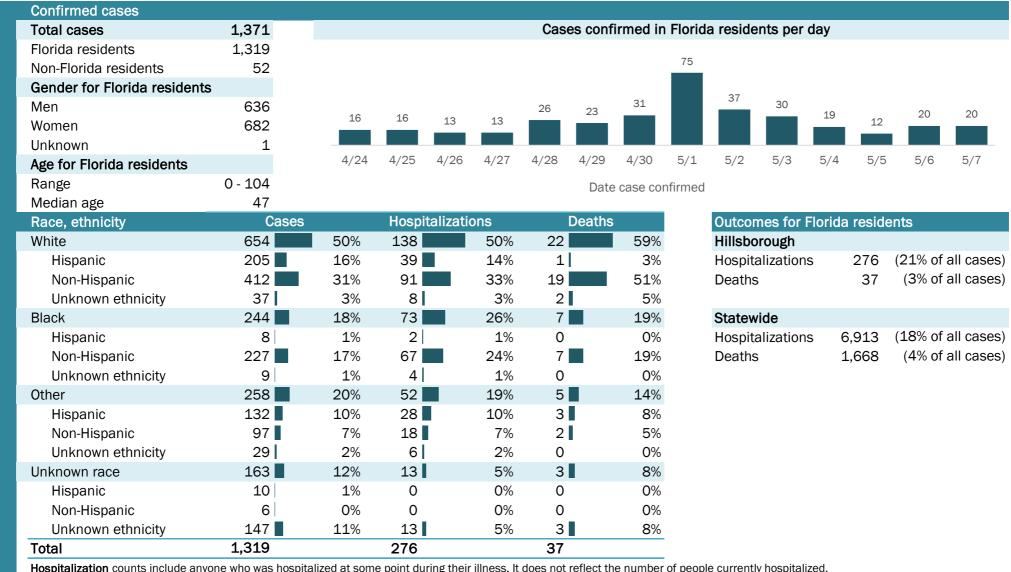




# **Coronavirus: summary for Hillsborough County**

Data for May 8, 2020 (verified at 10 AM)

Data in this report are provisional and subject to change.



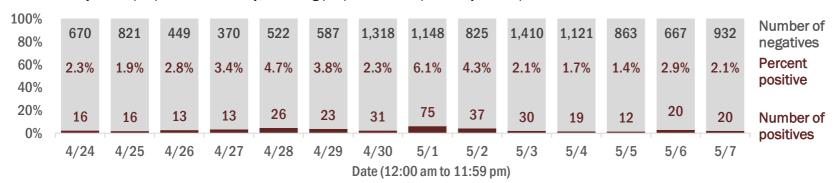
Hospitalization counts include anyone who was hospitalized at some point during their illness. It does not reflect the number of people currently hospitalized.

Other race includes any person with a race of American Indian/Alaskan native, Asian, native Hawaiian/Pacific Islander, or other.

### Laboratory testing for Florida residents and non-Florida residents over the past 2 weeks

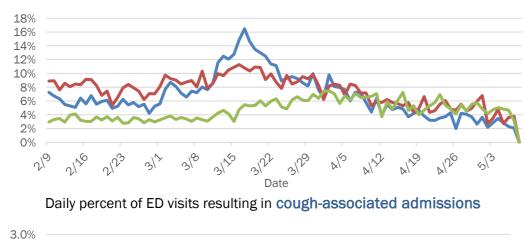
Number and percent of positive labs

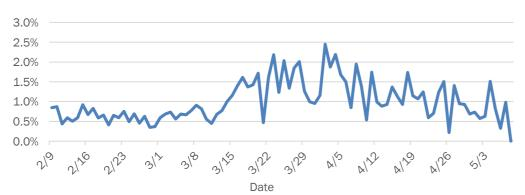
These counts include the number of people for whom the department received laboratory results by day. This percent is the number of people who test positive for the first time divided by all the people tested that day, excluding people who have previously tested positive.

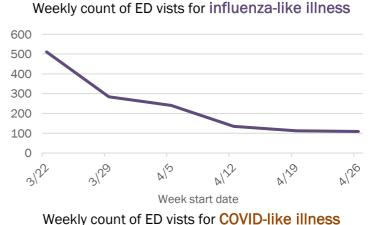


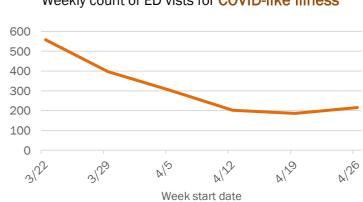
# Emergency department (ED) chief complaint and admission data for Hillsborough County

Daily percent of ED visits mentioning cough, fever, or shortness of breath





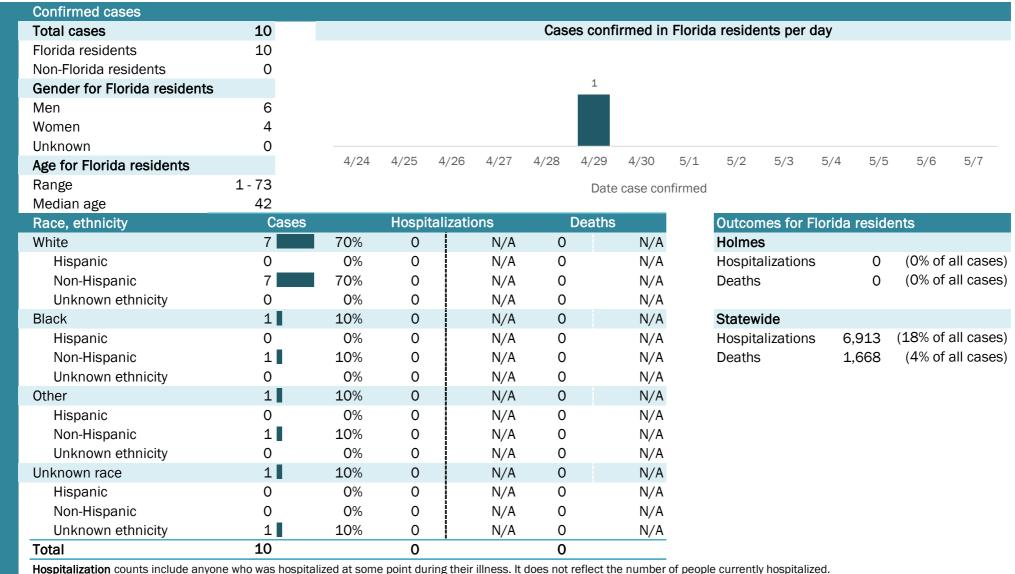




# **Coronavirus: summary for Holmes County**

Data for May 8, 2020 (verified at 10 AM)

Data in this report are provisional and subject to change.



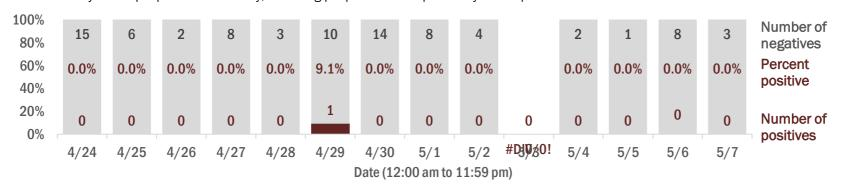
Hospitalization counts include anyone who was hospitalized at some point during their illness. It does not reflect the number of people currently hospitalized.

Other race includes any person with a race of American Indian/Alaskan native, Asian, native Hawaiian/Pacific Islander, or other.

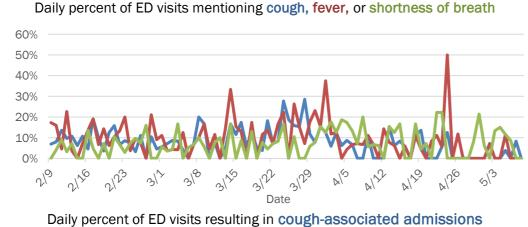
### Laboratory testing for Florida residents and non-Florida residents over the past 2 weeks

Number and percent of positive labs

These counts include the number of people for whom the department received laboratory results by day. This percent is the number of people who test positive for the first time divided by all the people tested that day, excluding people who have previously tested positive.

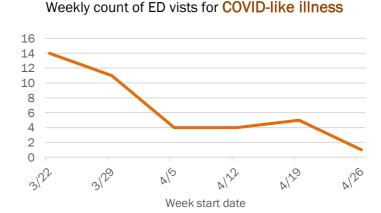


# Emergency department (ED) chief complaint and admission data for Holmes County





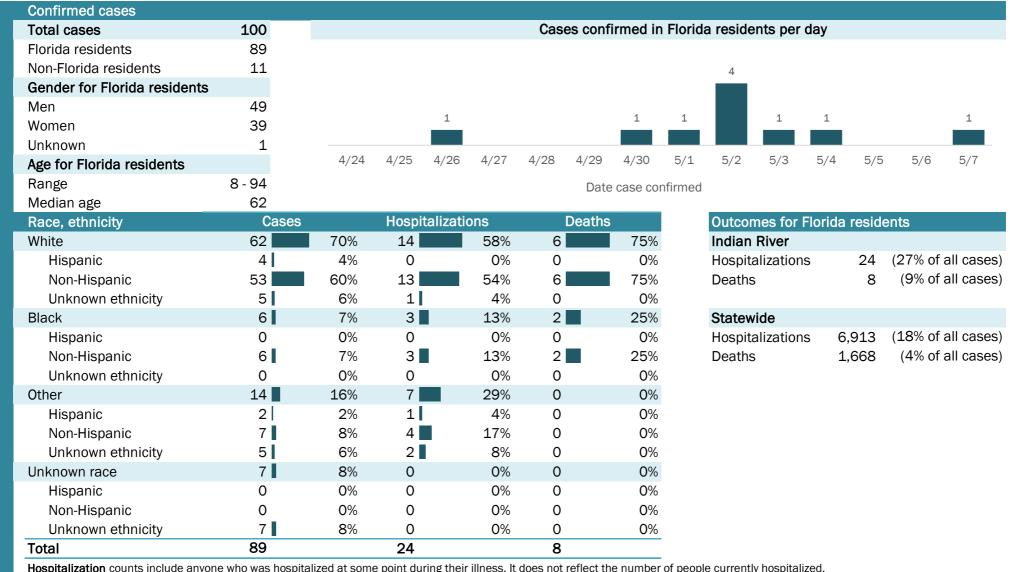
# Weekly count of ED vists for influenza-like illness 0 3/22 Week start date



# **Coronavirus: summary for Indian River County**

Data for May 8, 2020 (verified at 10 AM)

Data in this report are provisional and subject to change.



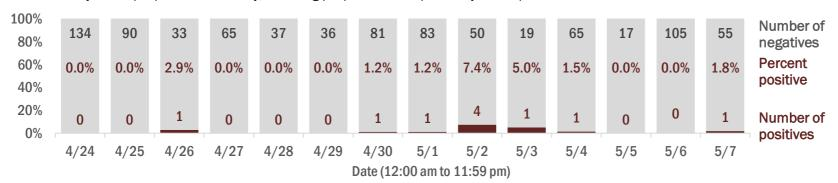
Hospitalization counts include anyone who was hospitalized at some point during their illness. It does not reflect the number of people currently hospitalized.

Other race includes any person with a race of American Indian/Alaskan native, Asian, native Hawaiian/Pacific Islander, or other.

### Laboratory testing for Florida residents and non-Florida residents over the past 2 weeks

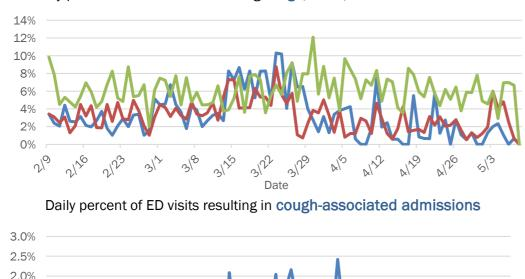
Number and percent of positive labs

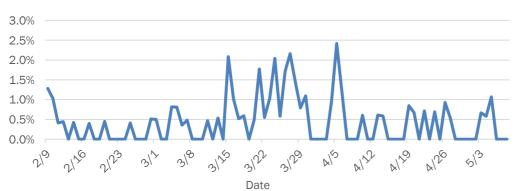
These counts include the number of people for whom the department received laboratory results by day. This percent is the number of people who test positive for the first time divided by all the people tested that day, excluding people who have previously tested positive.

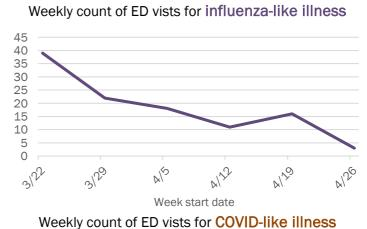


# Emergency department (ED) chief complaint and admission data for Indian River County

Daily percent of ED visits mentioning cough, fever, or shortness of breath





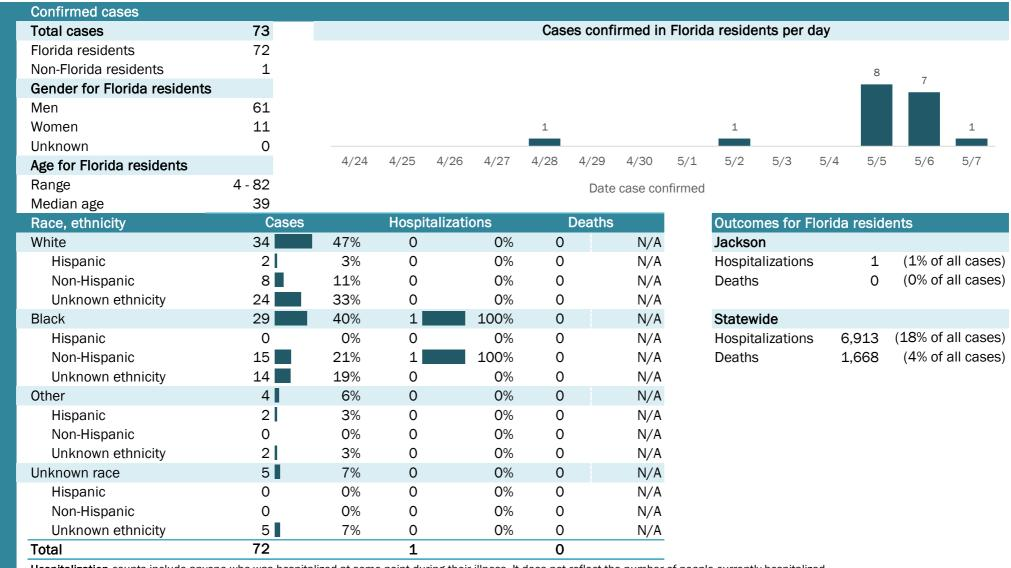




# **Coronavirus: summary for Jackson County**

Data for May 8, 2020 (verified at 10 AM)

Data in this report are provisional and subject to change.



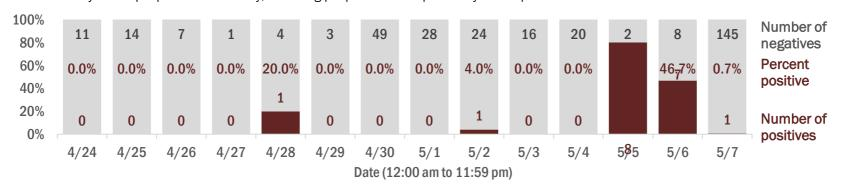
Hospitalization counts include anyone who was hospitalized at some point during their illness. It does not reflect the number of people currently hospitalized.

Other race includes any person with a race of American Indian/Alaskan native, Asian, native Hawaiian/Pacific Islander, or other.

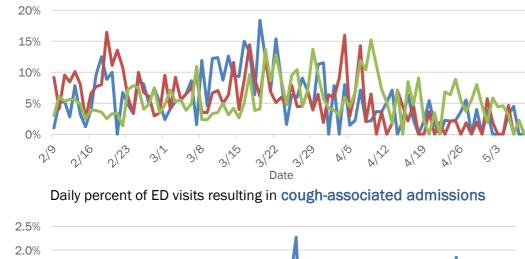
### Laboratory testing for Florida residents and non-Florida residents over the past 2 weeks

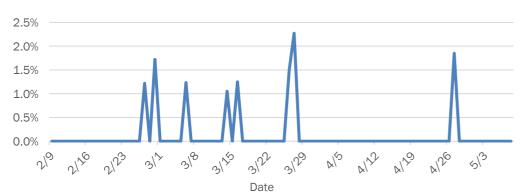
Number and percent of positive labs

These counts include the number of people for whom the department received laboratory results by day. This percent is the number of people who test positive for the first time divided by all the people tested that day, excluding people who have previously tested positive.



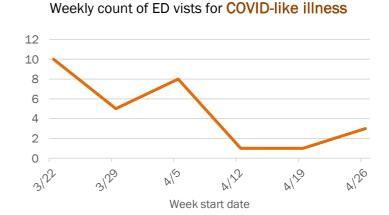
# Emergency department (ED) chief complaint and admission data for Jackson County Daily percent of ED visits mentioning cough, fever, or shortness of breath





# 

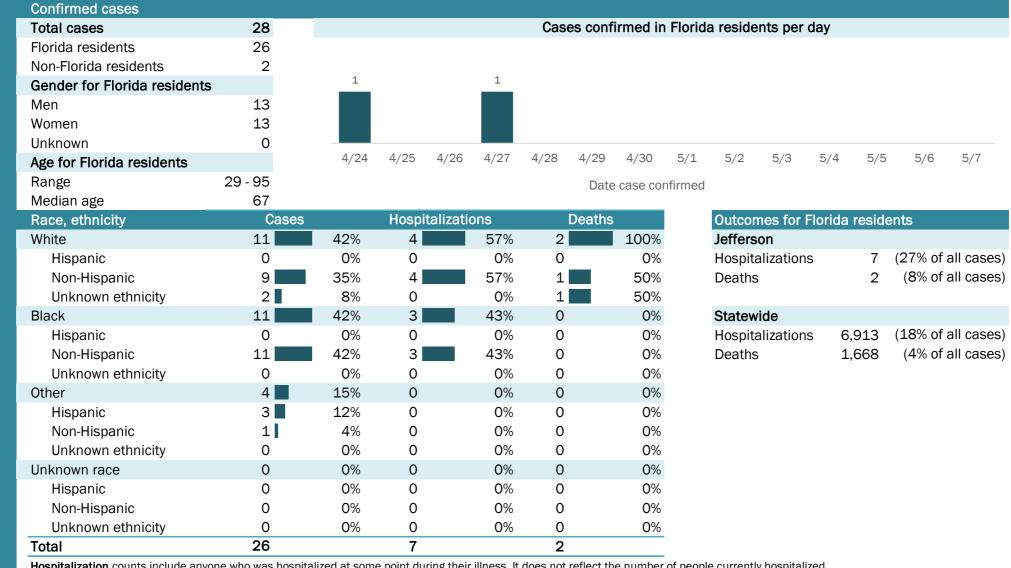
Weekly count of ED vists for influenza-like illness



# **Coronavirus: summary for Jefferson County**

Data for May 8, 2020 (verified at 10 AM)

Data in this report are provisional and subject to change.



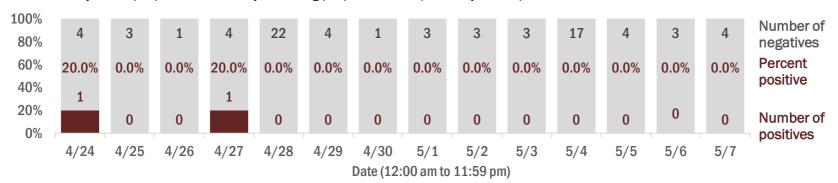
Hospitalization counts include anyone who was hospitalized at some point during their illness. It does not reflect the number of people currently hospitalized.

Other race includes any person with a race of American Indian/Alaskan native, Asian, native Hawaiian/Pacific Islander, or other.

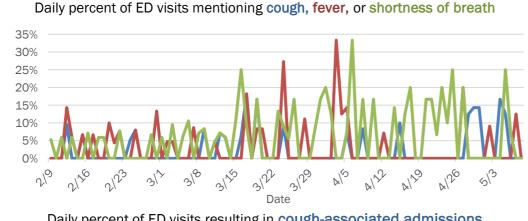
### Laboratory testing for Florida residents and non-Florida residents over the past 2 weeks

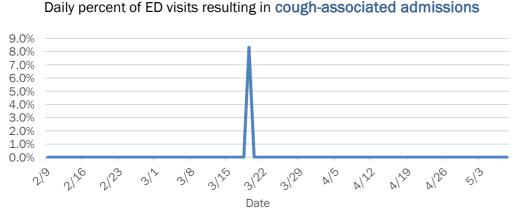
Number and percent of positive labs

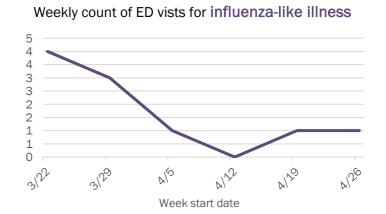
These counts include the number of people for whom the department received laboratory results by day. This percent is the number of people who test positive for the first time divided by all the people tested that day, excluding people who have previously tested positive.

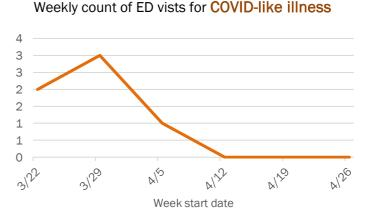


# Emergency department (ED) chief complaint and admission data for Jefferson County





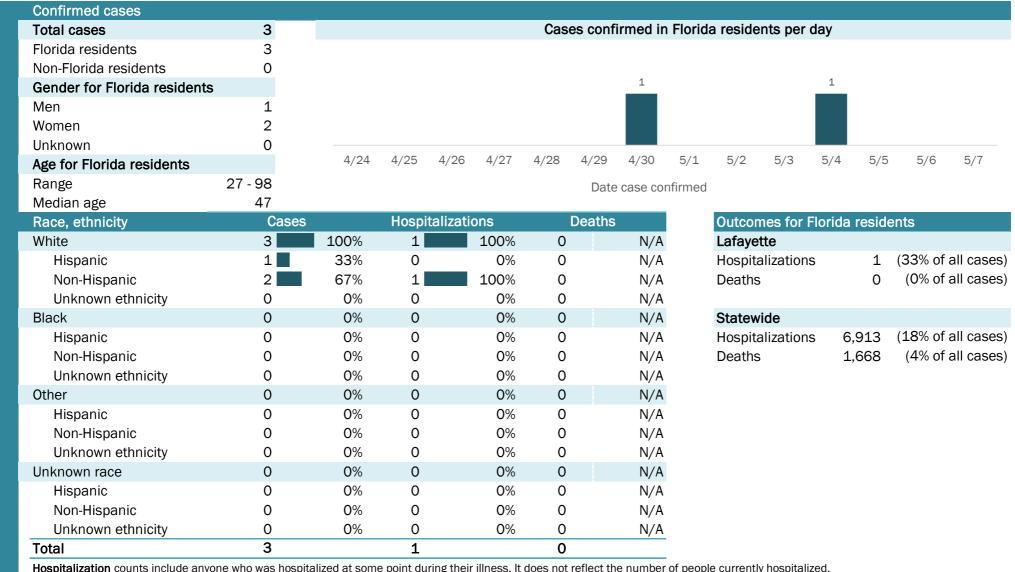




# **Coronavirus: summary for Lafayette County**

Data for May 8, 2020 (verified at 10 AM)

Data in this report are provisional and subject to change.



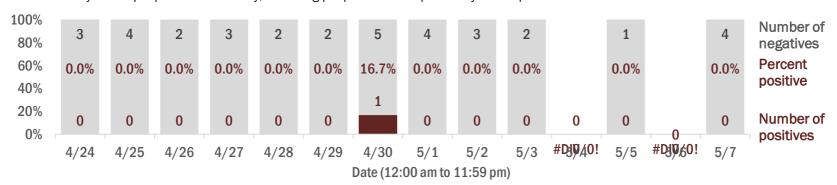
Hospitalization counts include anyone who was hospitalized at some point during their illness. It does not reflect the number of people currently hospitalized.

Other race includes any person with a race of American Indian/Alaskan native, Asian, native Hawaiian/Pacific Islander, or other.

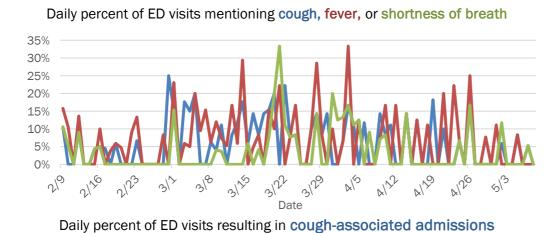
### Laboratory testing for Florida residents and non-Florida residents over the past 2 weeks

Number and percent of positive labs

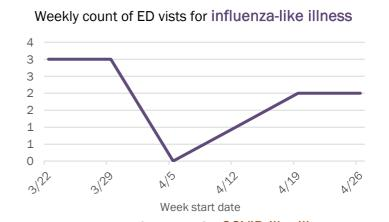
These counts include the number of people for whom the department received laboratory results by day. This percent is the number of people who test positive for the first time divided by all the people tested that day, excluding people who have previously tested positive.

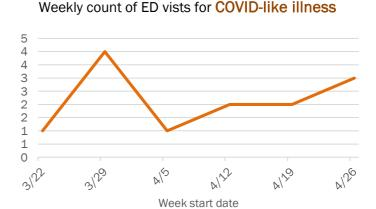


# Emergency department (ED) chief complaint and admission data for Lafayette County





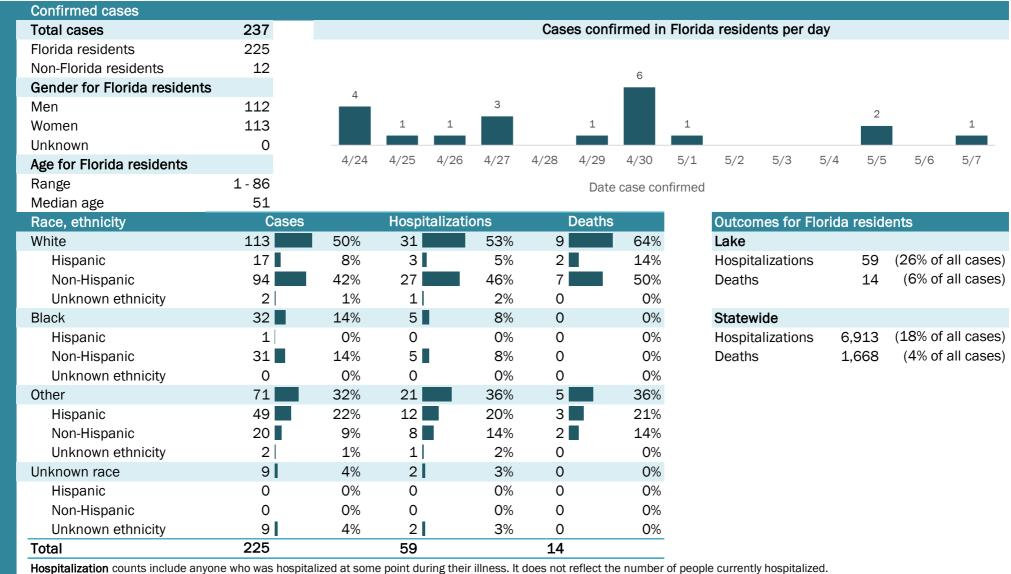




# **Coronavirus: summary for Lake County**

Data for May 8, 2020 (verified at 10 AM)

Data in this report are provisional and subject to change.

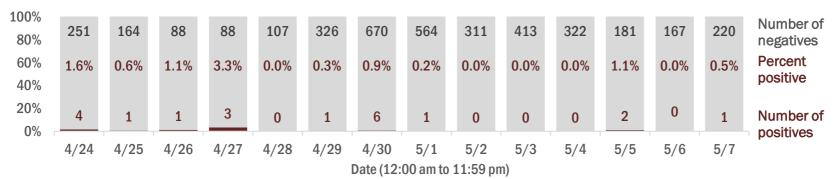


Other race includes any person with a race of American Indian/Alaskan native, Asian, native Hawaiian/Pacific Islander, or other.

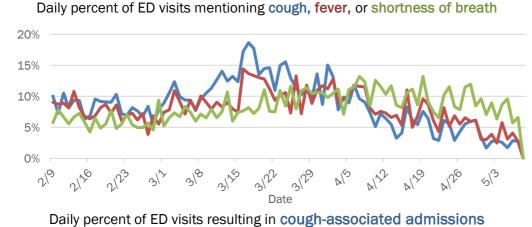
### Laboratory testing for Florida residents and non-Florida residents over the past 2 weeks

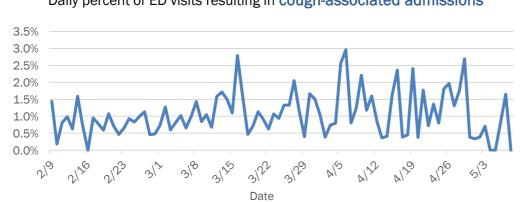
Number and percent of positive labs

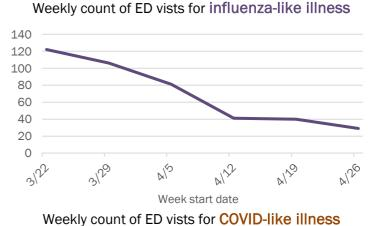
These counts include the number of people for whom the department received laboratory results by day. This percent is the number of people who test positive for the first time divided by all the people tested that day, excluding people who have previously tested positive.

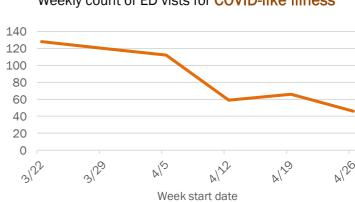


# Emergency department (ED) chief complaint and admission data for Lake County





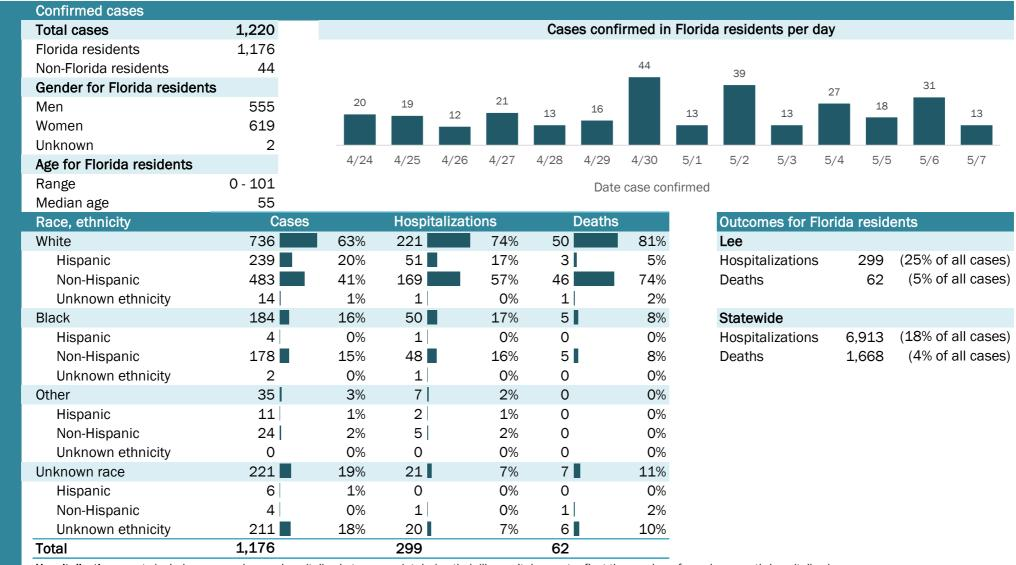




# **Coronavirus: summary for Lee County**

Data for May 8, 2020 (verified at 10 AM)

Data in this report are provisional and subject to change.



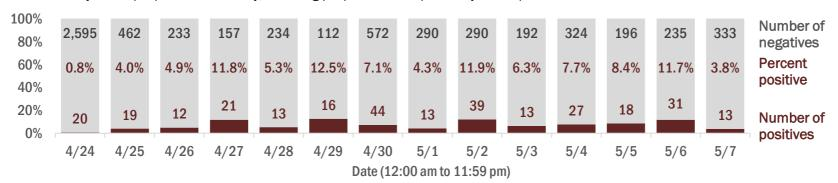
Hospitalization counts include anyone who was hospitalized at some point during their illness. It does not reflect the number of people currently hospitalized.

Other race includes any person with a race of American Indian/Alaskan native, Asian, native Hawaiian/Pacific Islander, or other.

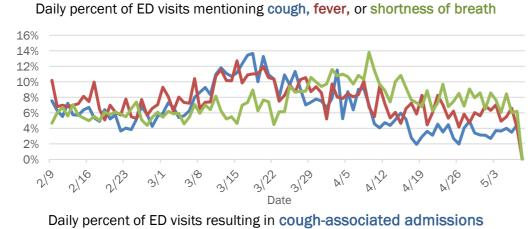
### Laboratory testing for Florida residents and non-Florida residents over the past 2 weeks

Number and percent of positive labs

These counts include the number of people for whom the department received laboratory results by day. This percent is the number of people who test positive for the first time divided by all the people tested that day, excluding people who have previously tested positive.

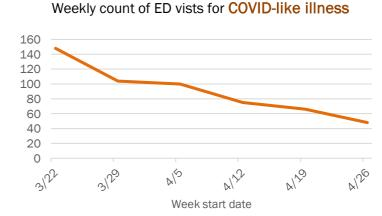


# Emergency department (ED) chief complaint and admission data for Lee County





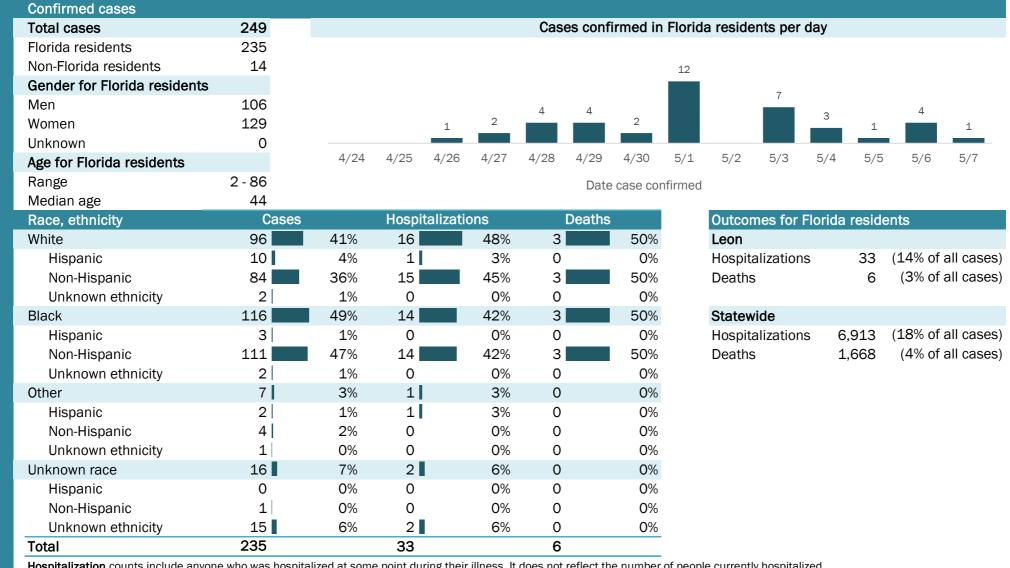
# Weekly count of ED vists for influenza-like illness 400 350 300 250 200 150 100 50 Week start date



# **Coronavirus: summary for Leon County**

Data for May 8, 2020 (verified at 10 AM)

Data in this report are provisional and subject to change.



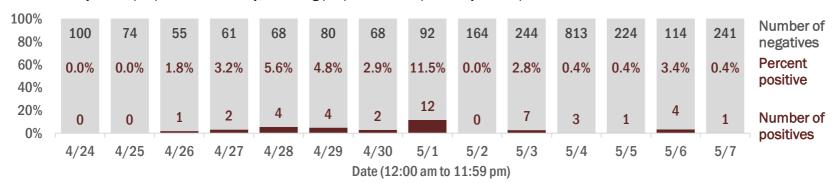
Hospitalization counts include anyone who was hospitalized at some point during their illness. It does not reflect the number of people currently hospitalized.

Other race includes any person with a race of American Indian/Alaskan native, Asian, native Hawaiian/Pacific Islander, or other.

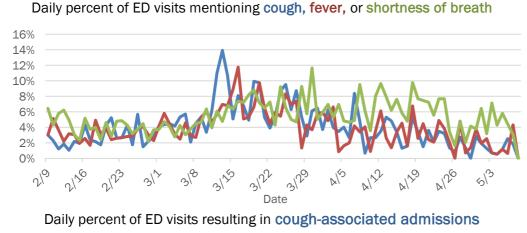
### Laboratory testing for Florida residents and non-Florida residents over the past 2 weeks

Number and percent of positive labs

These counts include the number of people for whom the department received laboratory results by day. This percent is the number of people who test positive for the first time divided by all the people tested that day, excluding people who have previously tested positive.

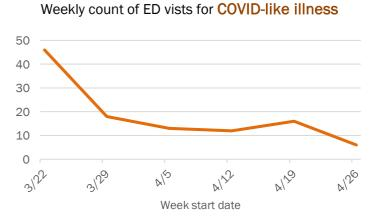


### Emergency department (ED) chief complaint and admission data for Leon County





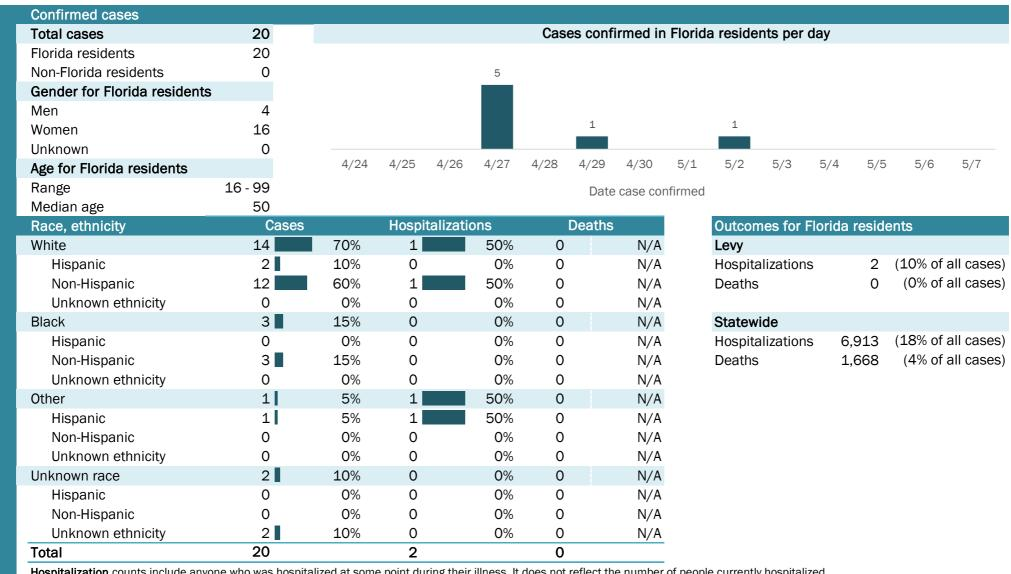
### Weekly count of ED vists for influenza-like illness 70 60 50 40 30 20 10 0 3/22 Week start date



# **Coronavirus: summary for Levy County**

Data for May 8, 2020 (verified at 10 AM)

Data in this report are provisional and subject to change.



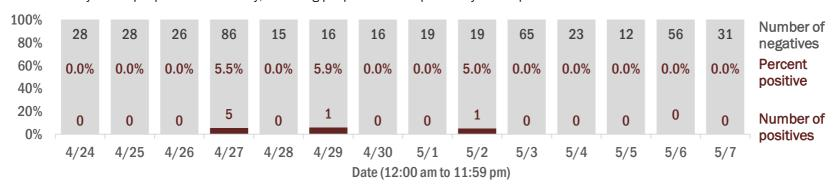
Hospitalization counts include anyone who was hospitalized at some point during their illness. It does not reflect the number of people currently hospitalized.

Other race includes any person with a race of American Indian/Alaskan native, Asian, native Hawaiian/Pacific Islander, or other.

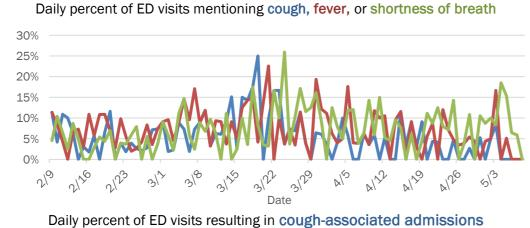
### Laboratory testing for Florida residents and non-Florida residents over the past 2 weeks

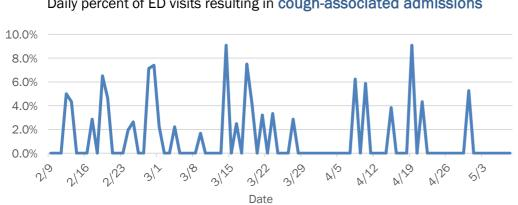
Number and percent of positive labs

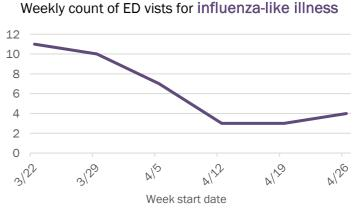
These counts include the number of people for whom the department received laboratory results by day. This percent is the number of people who test positive for the first time divided by all the people tested that day, excluding people who have previously tested positive.

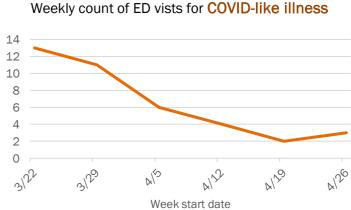


### Emergency department (ED) chief complaint and admission data for Levy County





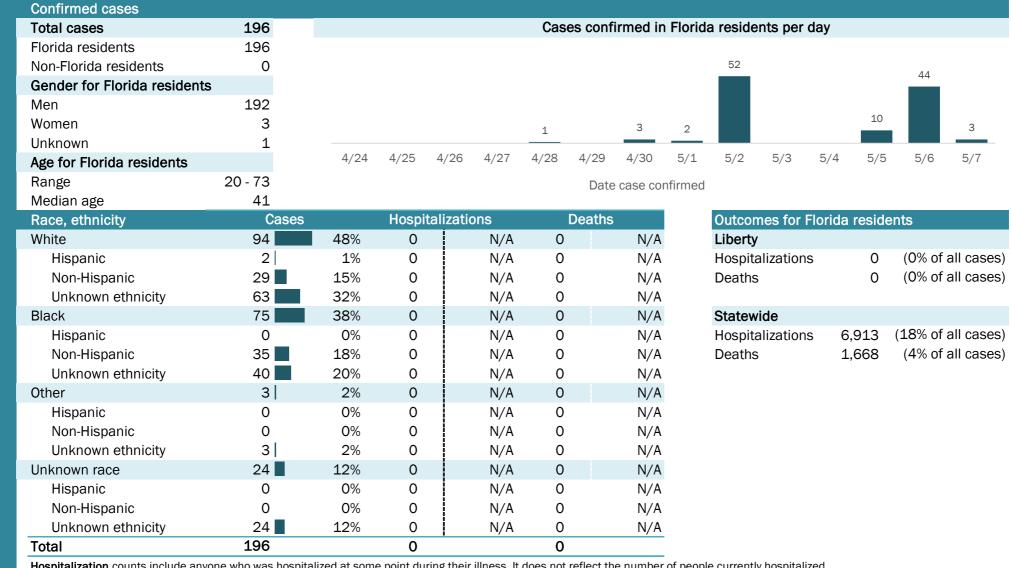




# **Coronavirus: summary for Liberty County**

Data for May 8, 2020 (verified at 10 AM)

Data in this report are provisional and subject to change.



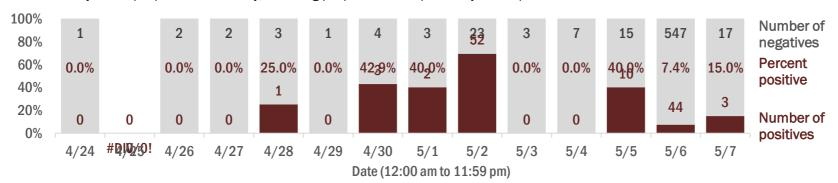
Hospitalization counts include anyone who was hospitalized at some point during their illness. It does not reflect the number of people currently hospitalized.

Other race includes any person with a race of American Indian/Alaskan native, Asian, native Hawaiian/Pacific Islander, or other.

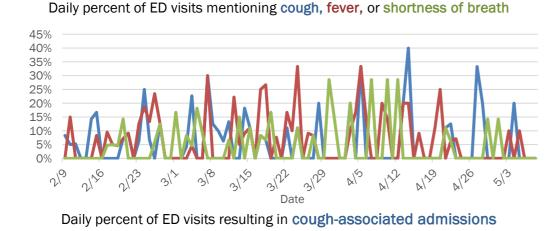
### Laboratory testing for Florida residents and non-Florida residents over the past 2 weeks

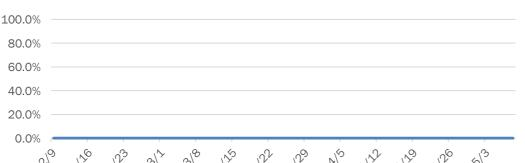
Number and percent of positive labs

These counts include the number of people for whom the department received laboratory results by day. This percent is the number of people who test positive for the first time divided by all the people tested that day, excluding people who have previously tested positive.

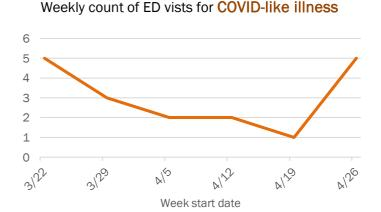


### Emergency department (ED) chief complaint and admission data for Liberty County





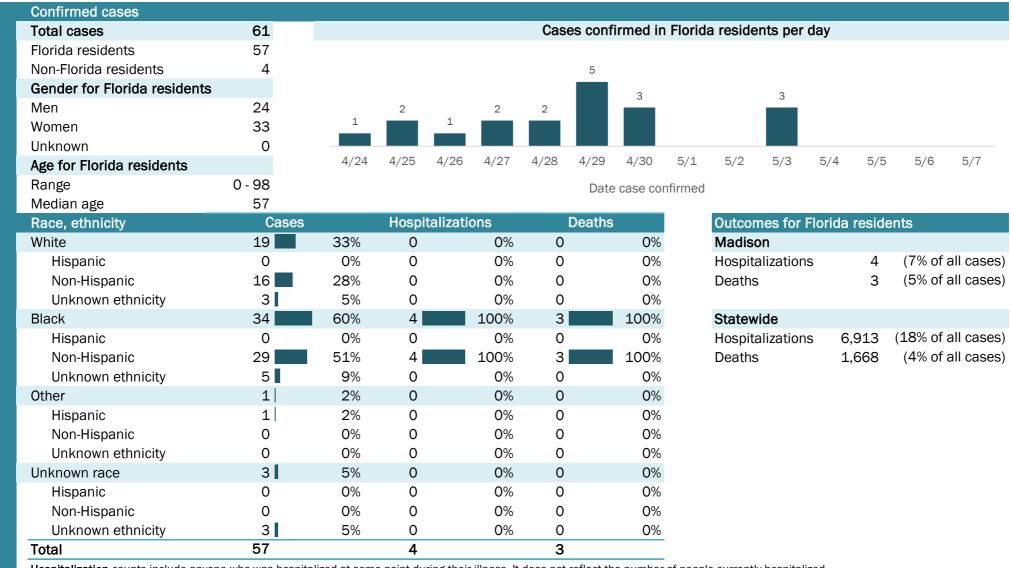
## Weekly count of ED vists for influenza-like illness 3 3 2 2 0 3/22 Week start date



# **Coronavirus: summary for Madison County**

Data for May 8, 2020 (verified at 10 AM)

Data in this report are provisional and subject to change.



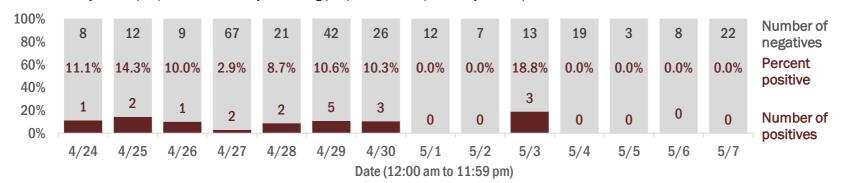
Hospitalization counts include anyone who was hospitalized at some point during their illness. It does not reflect the number of people currently hospitalized.

Other race includes any person with a race of American Indian/Alaskan native, Asian, native Hawaiian/Pacific Islander, or other.

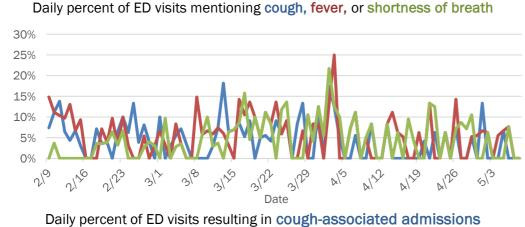
### Laboratory testing for Florida residents and non-Florida residents over the past 2 weeks

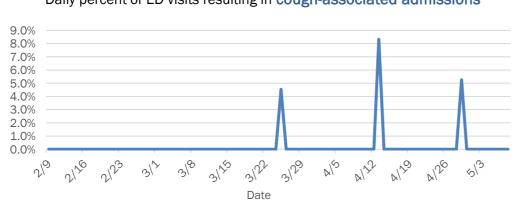
Number and percent of positive labs

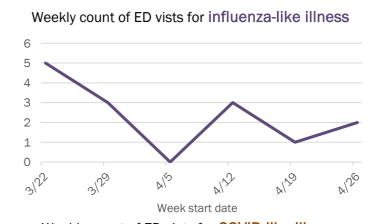
These counts include the number of people for whom the department received laboratory results by day. This percent is the number of people who test positive for the first time divided by all the people tested that day, excluding people who have previously tested positive.

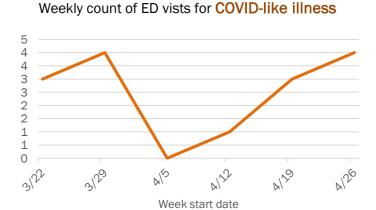


### Emergency department (ED) chief complaint and admission data for Madison County





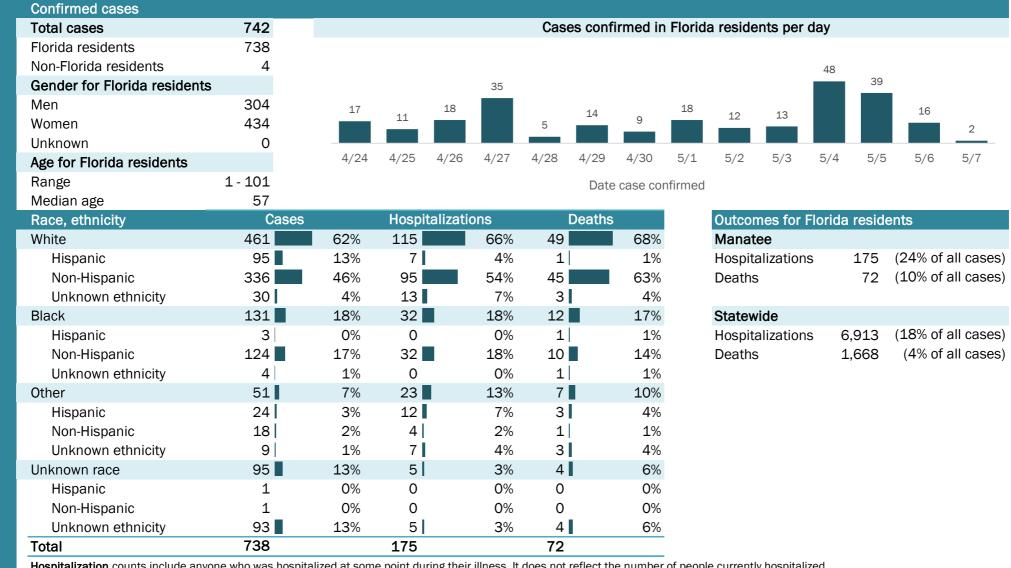




# **Coronavirus: summary for Manatee County**

Data for May 8, 2020 (verified at 10 AM)

Data in this report are provisional and subject to change.



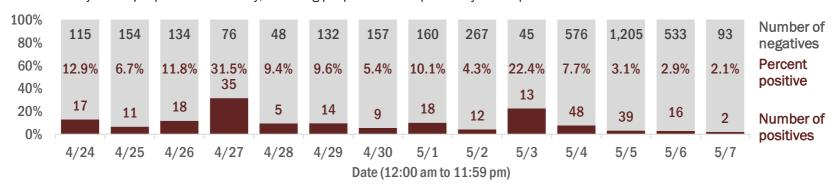
Hospitalization counts include anyone who was hospitalized at some point during their illness. It does not reflect the number of people currently hospitalized.

Other race includes any person with a race of American Indian/Alaskan native, Asian, native Hawaiian/Pacific Islander, or other.

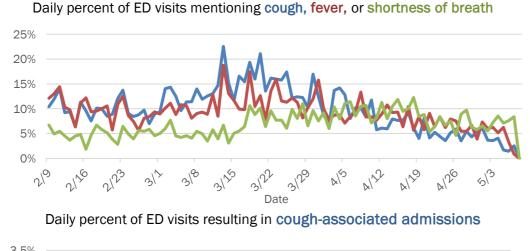
### Laboratory testing for Florida residents and non-Florida residents over the past 2 weeks

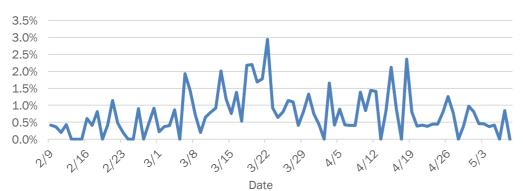
Number and percent of positive labs

These counts include the number of people for whom the department received laboratory results by day. This percent is the number of people who test positive for the first time divided by all the people tested that day, excluding people who have previously tested positive.

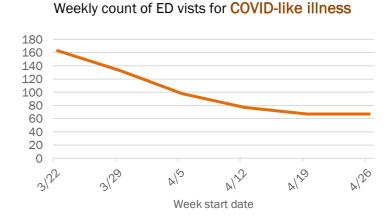


### Emergency department (ED) chief complaint and admission data for Manatee County





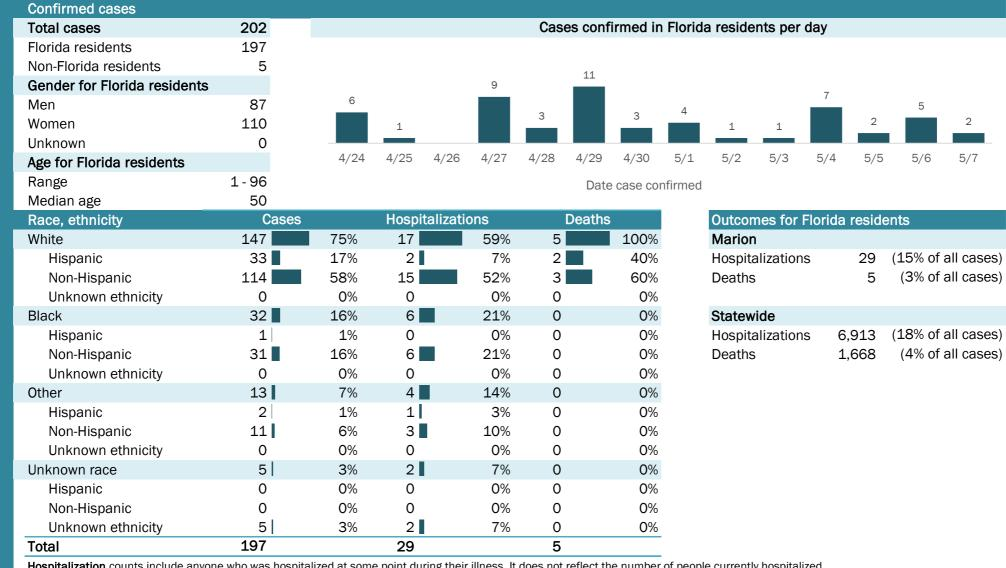
### Weekly count of ED vists for influenza-like illness 180 160 140 120 100 80 60 20 Ò 3/22 Week start date



# **Coronavirus: summary for Marion County**

Data for May 8, 2020 (verified at 10 AM)

Data in this report are provisional and subject to change.



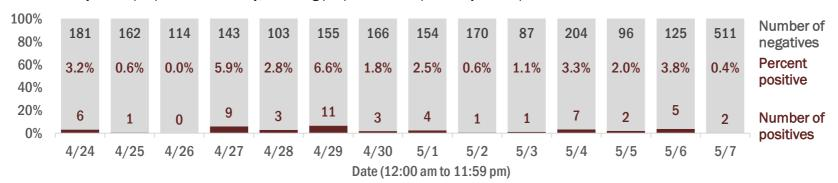
Hospitalization counts include anyone who was hospitalized at some point during their illness. It does not reflect the number of people currently hospitalized.

Other race includes any person with a race of American Indian/Alaskan native, Asian, native Hawaiian/Pacific Islander, or other.

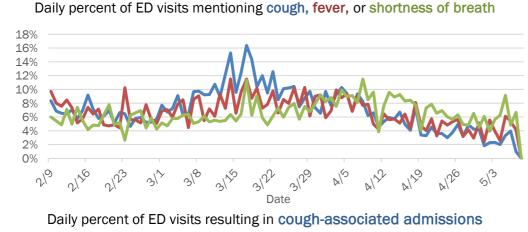
### Laboratory testing for Florida residents and non-Florida residents over the past 2 weeks

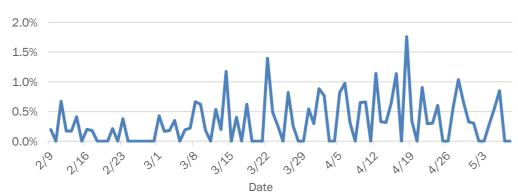
Number and percent of positive labs

These counts include the number of people for whom the department received laboratory results by day. This percent is the number of people who test positive for the first time divided by all the people tested that day, excluding people who have previously tested positive.

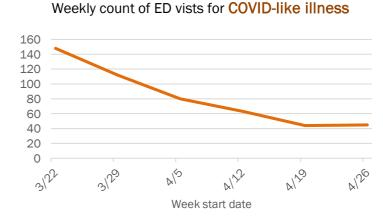


### Emergency department (ED) chief complaint and admission data for Marion County





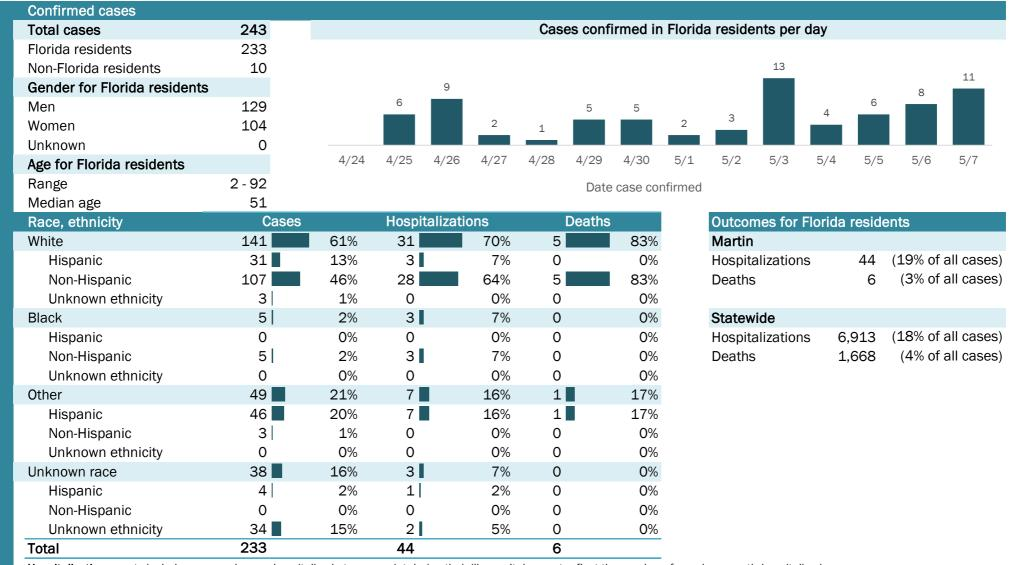
# Weekly count of ED vists for influenza-like illness 200 150 100 50 Week start date



# **Coronavirus: summary for Martin County**

Data for May 8, 2020 (verified at 10 AM)

Data in this report are provisional and subject to change.



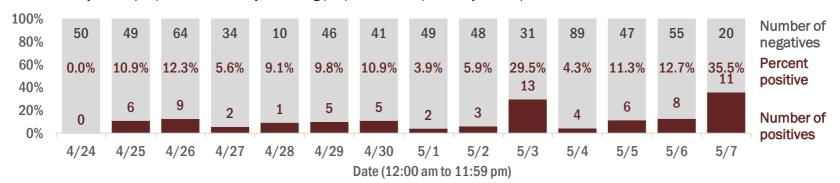
Hospitalization counts include anyone who was hospitalized at some point during their illness. It does not reflect the number of people currently hospitalized.

Other race includes any person with a race of American Indian/Alaskan native, Asian, native Hawaiian/Pacific Islander, or other.

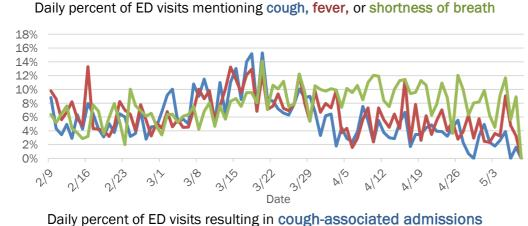
### Laboratory testing for Florida residents and non-Florida residents over the past 2 weeks

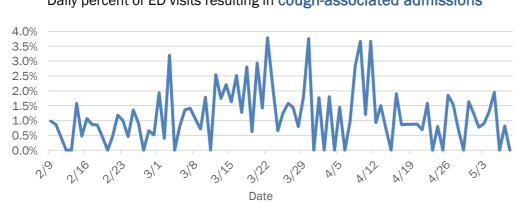
Number and percent of positive labs

These counts include the number of people for whom the department received laboratory results by day. This percent is the number of people who test positive for the first time divided by all the people tested that day, excluding people who have previously tested positive.

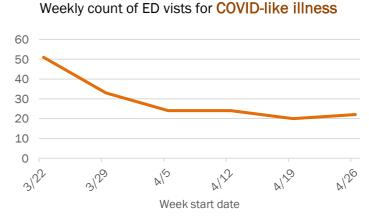


### Emergency department (ED) chief complaint and admission data for Martin County





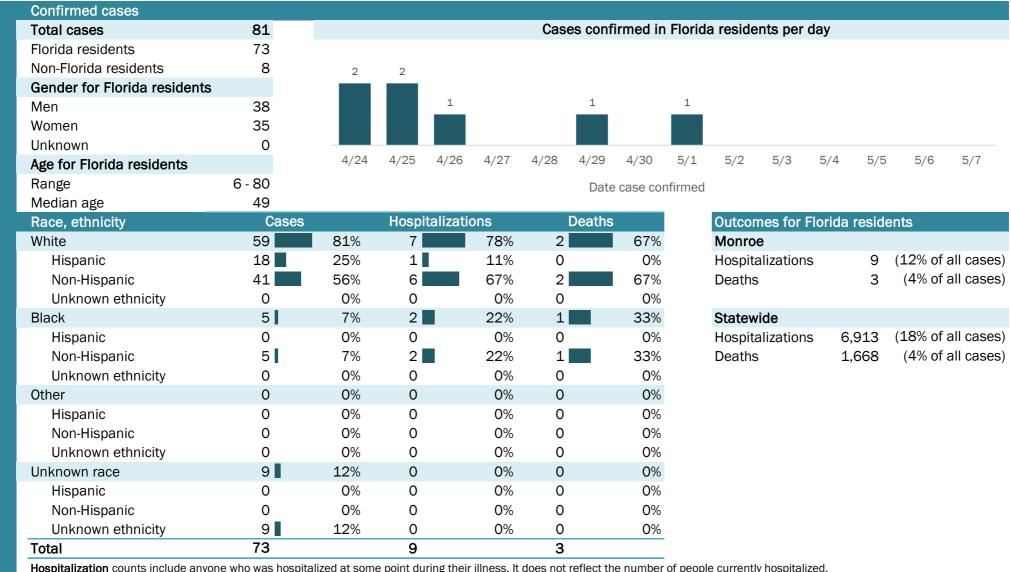
# Weekly count of ED vists for influenza-like illness 40 35 30 25 20 15 10 5 0 Week start date



# **Coronavirus: summary for Monroe County**

Data for May 8, 2020 (verified at 10 AM)

Data in this report are provisional and subject to change.



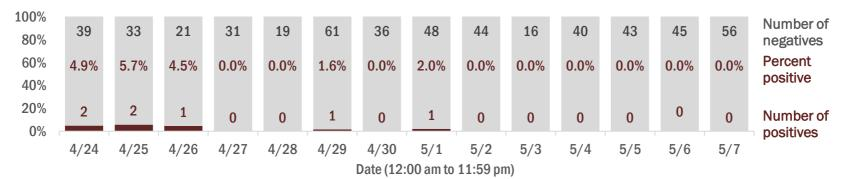
Hospitalization counts include anyone who was hospitalized at some point during their illness. It does not reflect the number of people currently hospitalized.

Other race includes any person with a race of American Indian/Alaskan native, Asian, native Hawaiian/Pacific Islander, or other.

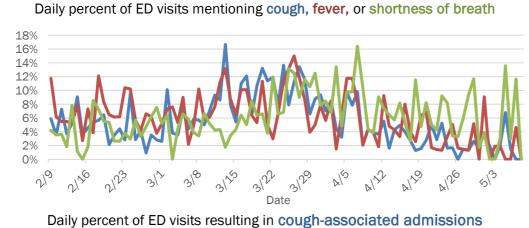
### Laboratory testing for Florida residents and non-Florida residents over the past 2 weeks

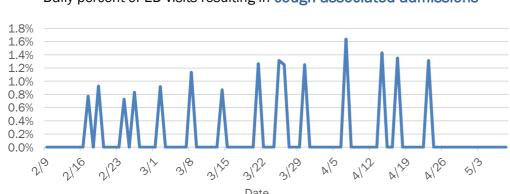
Number and percent of positive labs

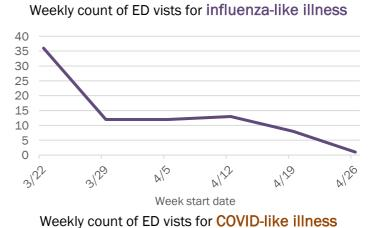
These counts include the number of people for whom the department received laboratory results by day. This percent is the number of people who test positive for the first time divided by all the people tested that day, excluding people who have previously tested positive.

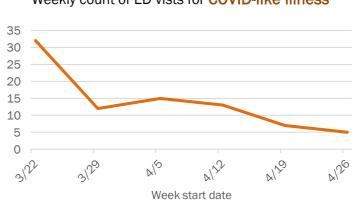


### Emergency department (ED) chief complaint and admission data for Monroe County





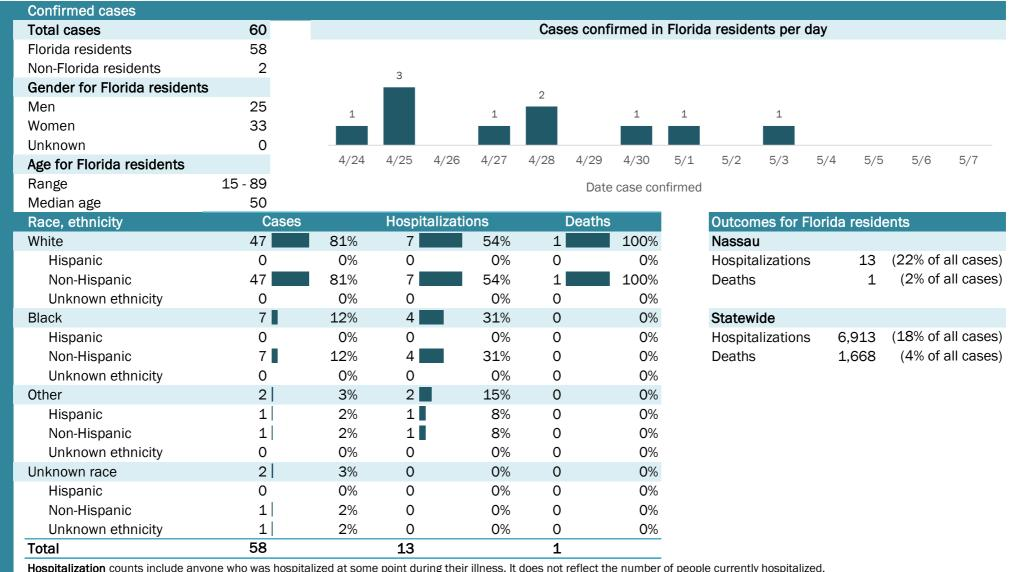




# **Coronavirus: summary for Nassau County**

Data for May 8, 2020 (verified at 10 AM)

Data in this report are provisional and subject to change.



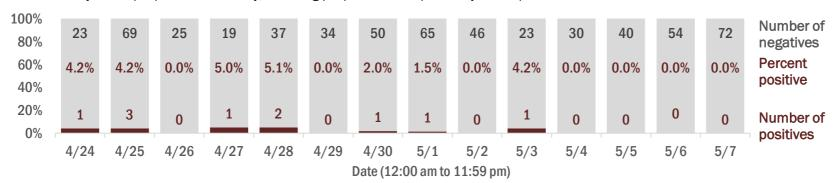
Hospitalization counts include anyone who was hospitalized at some point during their illness. It does not reflect the number of people currently hospitalized.

Other race includes any person with a race of American Indian/Alaskan native, Asian, native Hawaiian/Pacific Islander, or other.

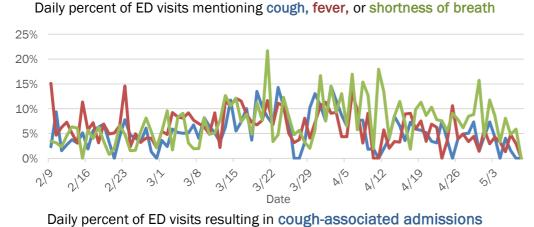
### Laboratory testing for Florida residents and non-Florida residents over the past 2 weeks

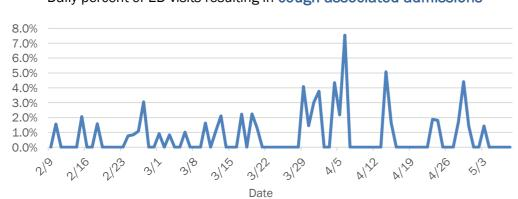
Number and percent of positive labs

These counts include the number of people for whom the department received laboratory results by day. This percent is the number of people who test positive for the first time divided by all the people tested that day, excluding people who have previously tested positive.

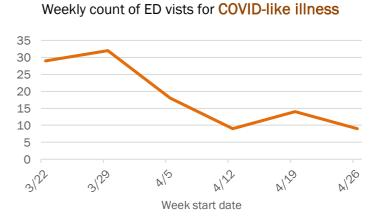


### Emergency department (ED) chief complaint and admission data for Nassau County





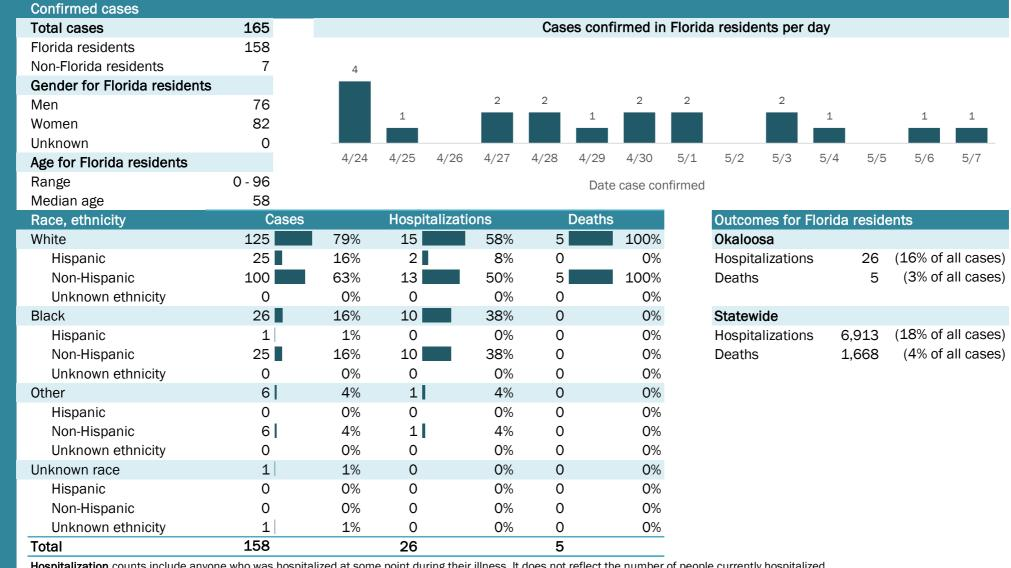
## Weekly count of ED vists for influenza-like illness 25 20 15 10 0 3/22 Week start date



# **Coronavirus: summary for Okaloosa County**

Data for May 8, 2020 (verified at 10 AM)

Data in this report are provisional and subject to change.



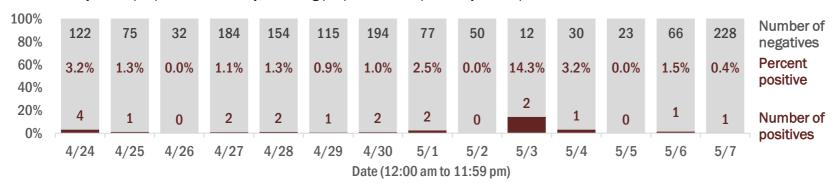
Hospitalization counts include anyone who was hospitalized at some point during their illness. It does not reflect the number of people currently hospitalized.

Other race includes any person with a race of American Indian/Alaskan native, Asian, native Hawaiian/Pacific Islander, or other.

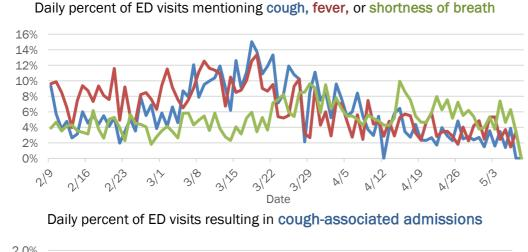
### Laboratory testing for Florida residents and non-Florida residents over the past 2 weeks

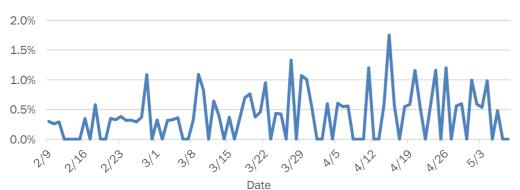
Number and percent of positive labs

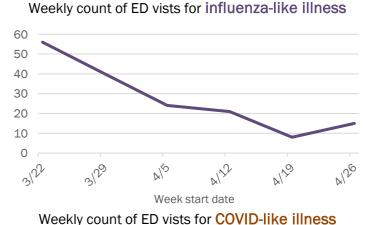
These counts include the number of people for whom the department received laboratory results by day. This percent is the number of people who test positive for the first time divided by all the people tested that day, excluding people who have previously tested positive.

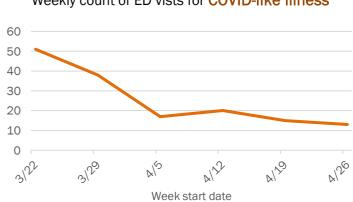


### Emergency department (ED) chief complaint and admission data for Okaloosa County





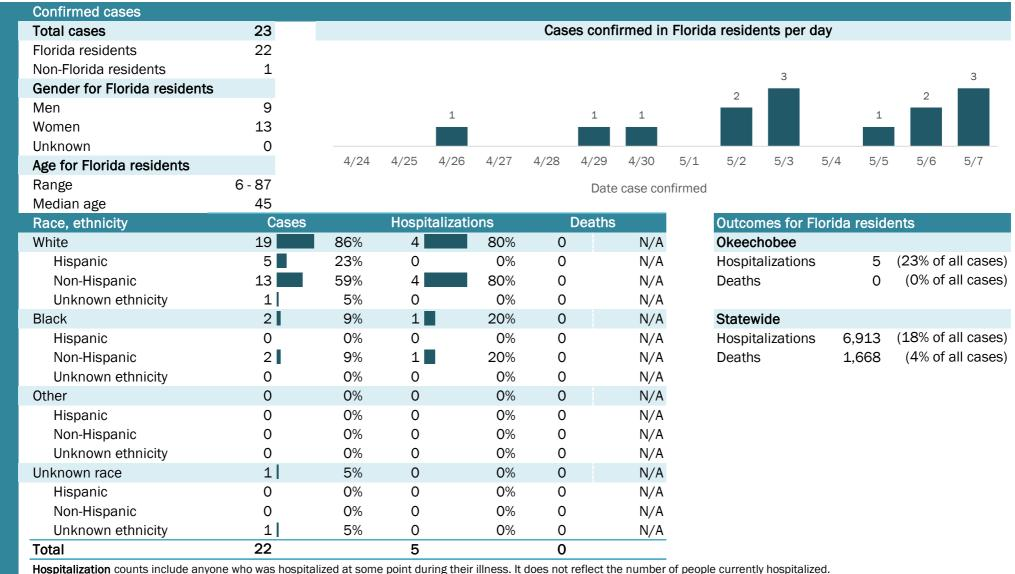




# **Coronavirus: summary for Okeechobee County**

Data for May 8, 2020 (verified at 10 AM)

Data in this report are provisional and subject to change.



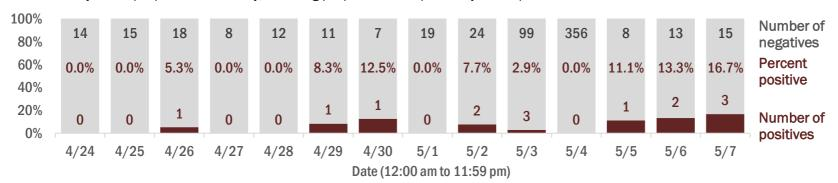
Hospitalization counts include anyone who was hospitalized at some point during their illness. It does not reflect the number of people currently hospitalized.

Other race includes any person with a race of American Indian/Alaskan native, Asian, native Hawaiian/Pacific Islander, or other.

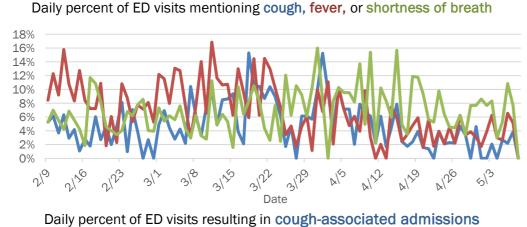
### Laboratory testing for Florida residents and non-Florida residents over the past 2 weeks

Number and percent of positive labs

These counts include the number of people for whom the department received laboratory results by day. This percent is the number of people who test positive for the first time divided by all the people tested that day, excluding people who have previously tested positive.

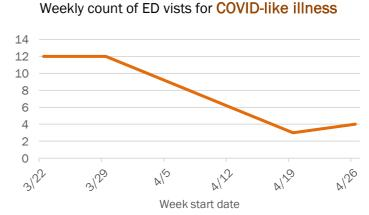


### Emergency department (ED) chief complaint and admission data for Okeechobee County





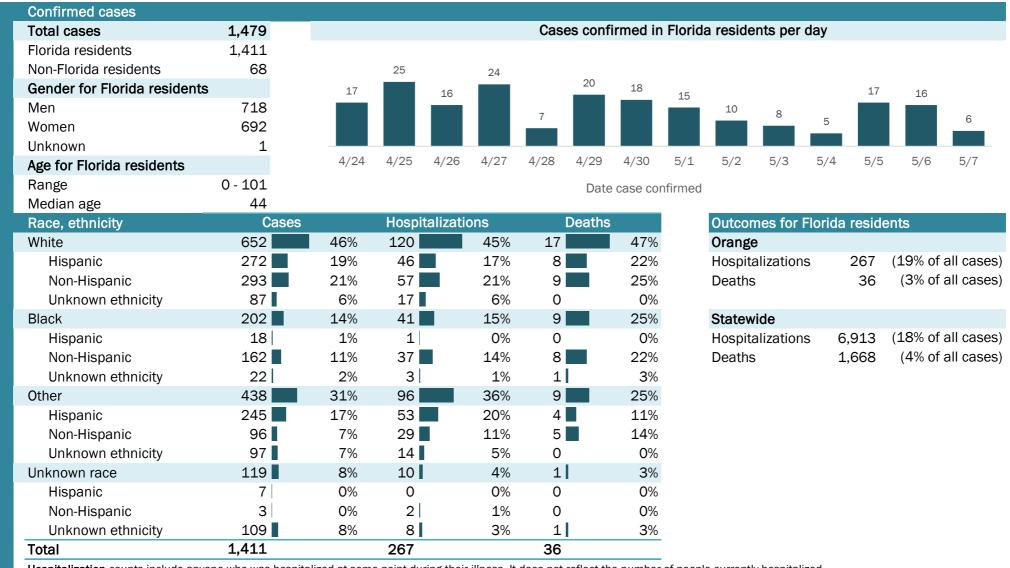
## Weekly count of ED vists for influenza-like illness 18 16 14 12 10 0 3/22 Week start date



# **Coronavirus: summary for Orange County**

Data for May 8, 2020 (verified at 10 AM)

Data in this report are provisional and subject to change.



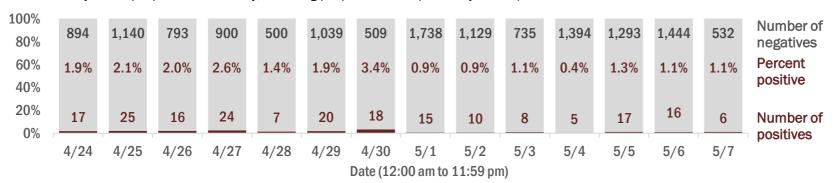
Hospitalization counts include anyone who was hospitalized at some point during their illness. It does not reflect the number of people currently hospitalized.

Other race includes any person with a race of American Indian/Alaskan native, Asian, native Hawaiian/Pacific Islander, or other.

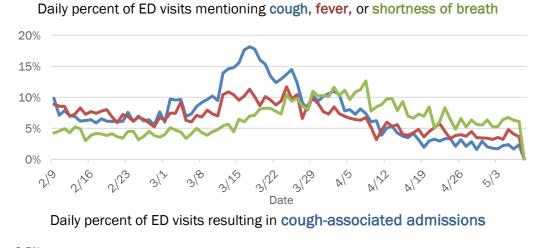
### Laboratory testing for Florida residents and non-Florida residents over the past 2 weeks

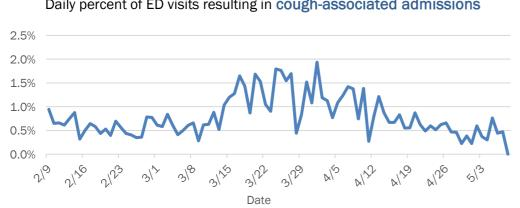
Number and percent of positive labs

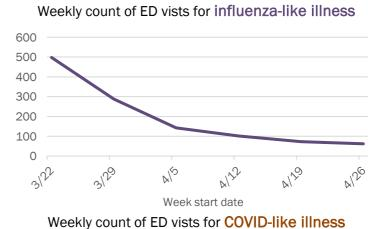
These counts include the number of people for whom the department received laboratory results by day. This percent is the number of people who test positive for the first time divided by all the people tested that day, excluding people who have previously tested positive.

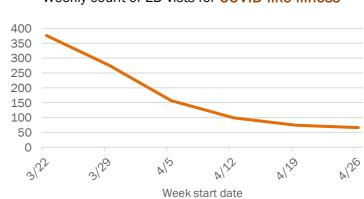


### Emergency department (ED) chief complaint and admission data for Orange County





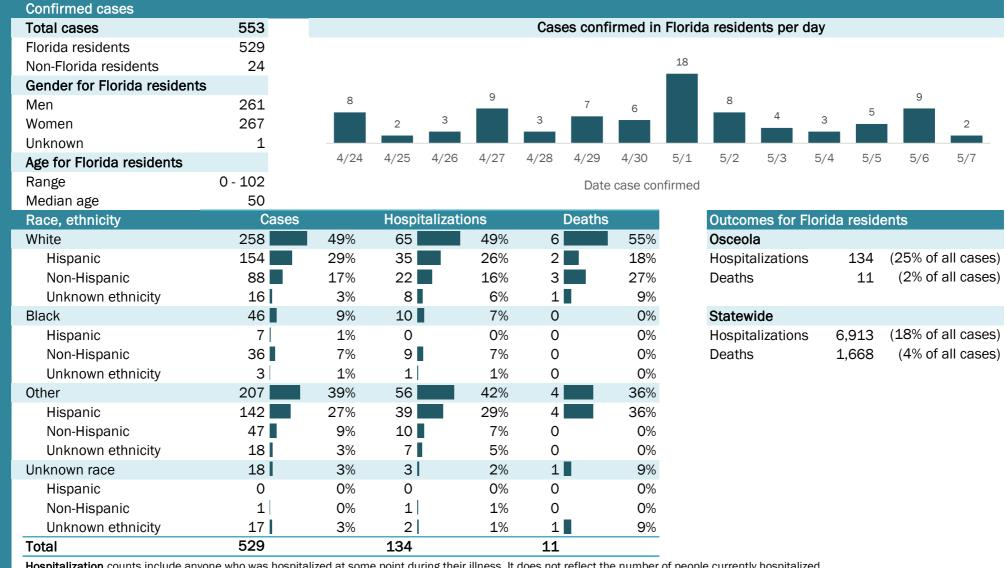




# **Coronavirus: summary for Osceola County**

Data for May 8, 2020 (verified at 10 AM)

Data in this report are provisional and subject to change.



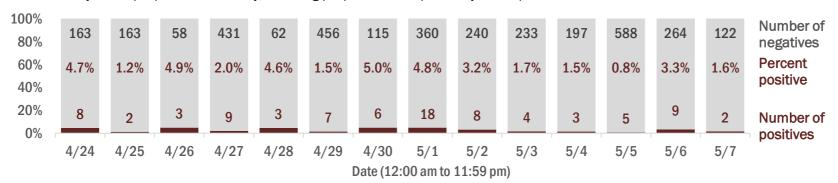
Hospitalization counts include anyone who was hospitalized at some point during their illness. It does not reflect the number of people currently hospitalized.

Other race includes any person with a race of American Indian/Alaskan native, Asian, native Hawaiian/Pacific Islander, or other.

### Laboratory testing for Florida residents and non-Florida residents over the past 2 weeks

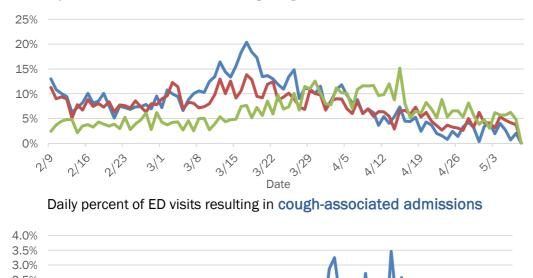
Number and percent of positive labs

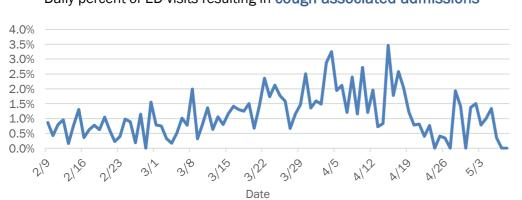
These counts include the number of people for whom the department received laboratory results by day. This percent is the number of people who test positive for the first time divided by all the people tested that day, excluding people who have previously tested positive.

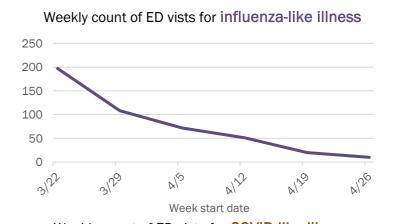


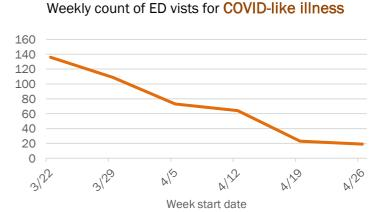
### Emergency department (ED) chief complaint and admission data for Osceola County

Daily percent of ED visits mentioning cough, fever, or shortness of breath





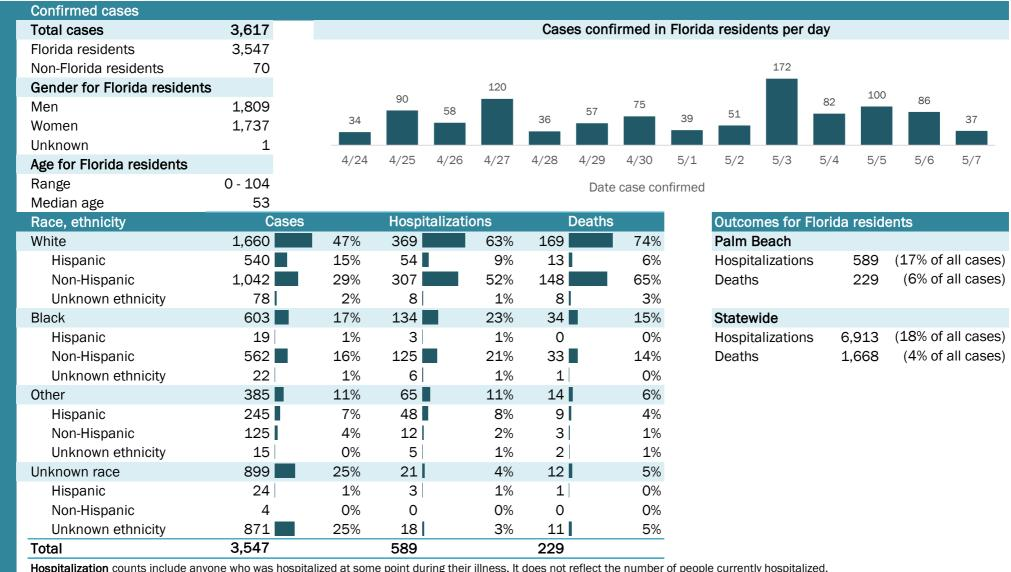




# **Coronavirus: summary for Palm Beach County**

Data for May 8, 2020 (verified at 10 AM)

Data in this report are provisional and subject to change.



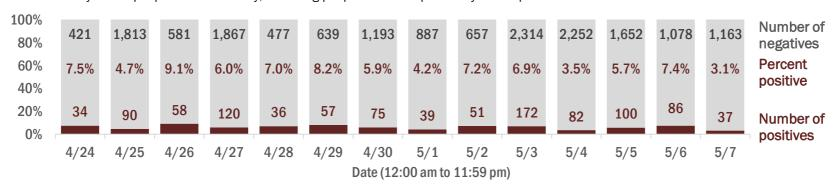
Hospitalization counts include anyone who was hospitalized at some point during their illness. It does not reflect the number of people currently hospitalized.

Other race includes any person with a race of American Indian/Alaskan native, Asian, native Hawaiian/Pacific Islander, or other.

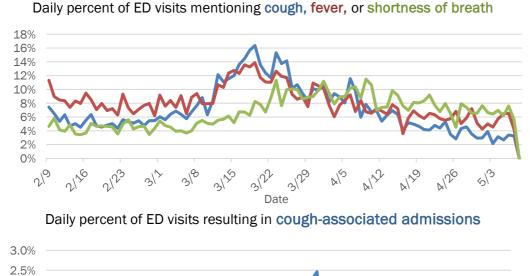
### Laboratory testing for Florida residents and non-Florida residents over the past 2 weeks

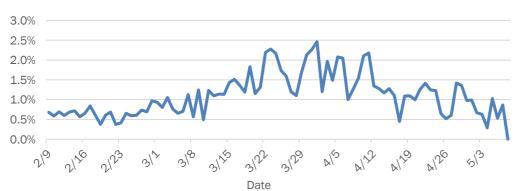
Number and percent of positive labs

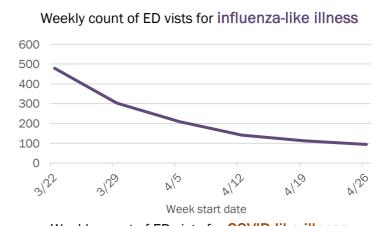
These counts include the number of people for whom the department received laboratory results by day. This percent is the number of people who test positive for the first time divided by all the people tested that day, excluding people who have previously tested positive.

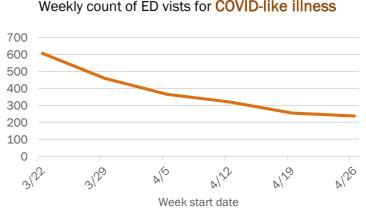


### Emergency department (ED) chief complaint and admission data for Palm Beach County





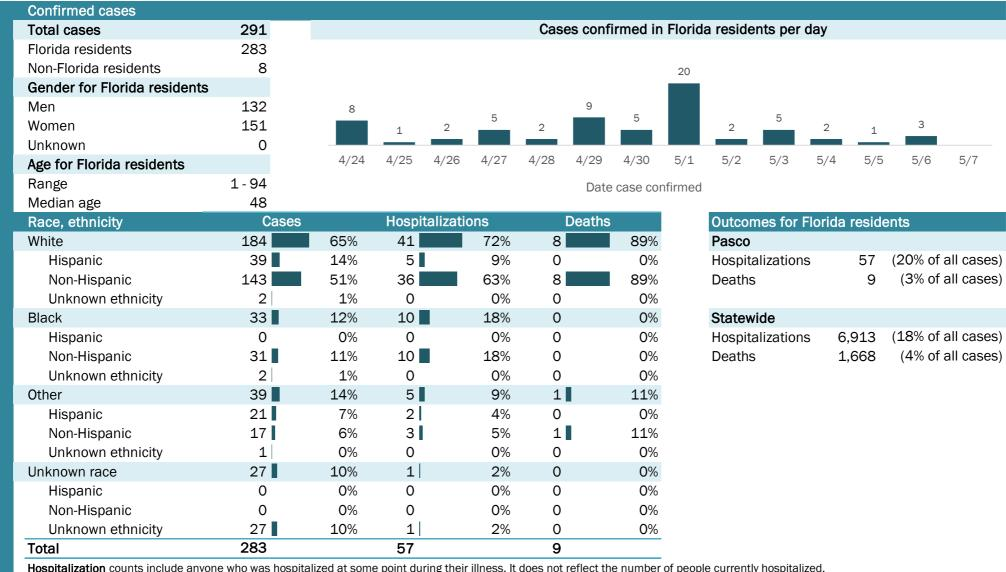




# **Coronavirus: summary for Pasco County**

Data for May 8, 2020 (verified at 10 AM)

Data in this report are provisional and subject to change.



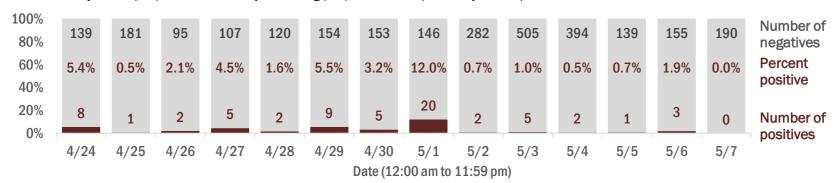
Hospitalization counts include anyone who was hospitalized at some point during their illness. It does not reflect the number of people currently hospitalized.

Other race includes any person with a race of American Indian/Alaskan native, Asian, native Hawaiian/Pacific Islander, or other.

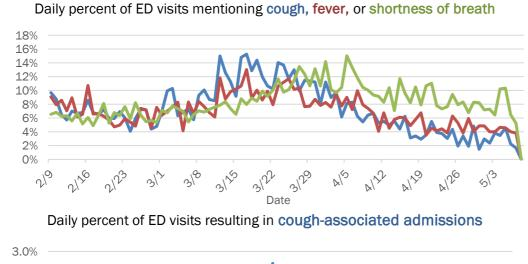
### Laboratory testing for Florida residents and non-Florida residents over the past 2 weeks

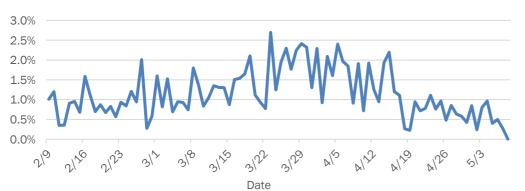
Number and percent of positive labs

These counts include the number of people for whom the department received laboratory results by day. This percent is the number of people who test positive for the first time divided by all the people tested that day, excluding people who have previously tested positive.

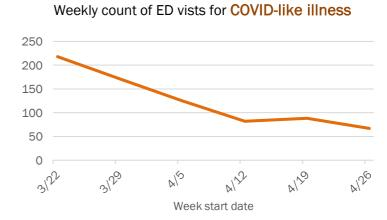


### Emergency department (ED) chief complaint and admission data for Pasco County





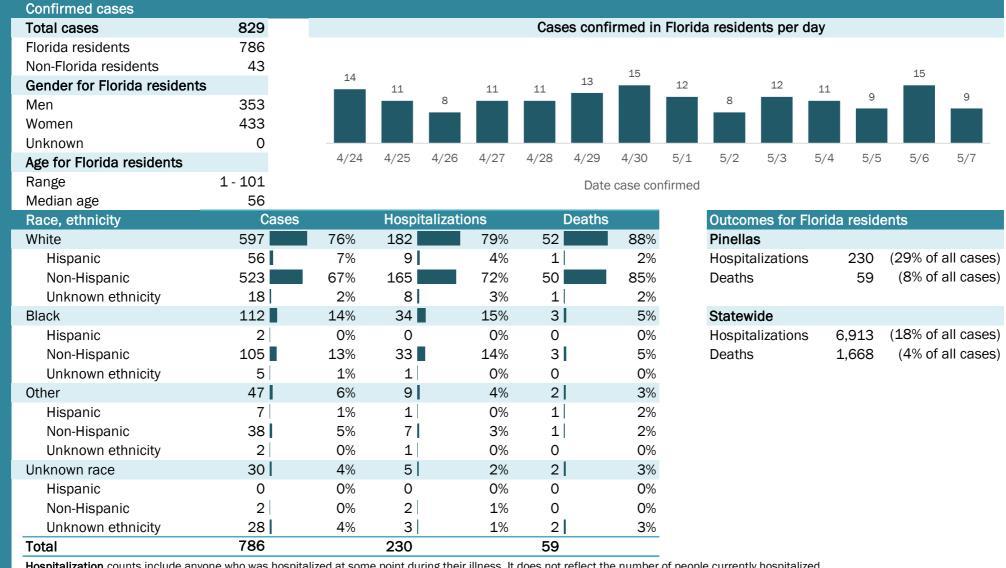
## Weekly count of ED vists for influenza-like illness 250 200 150 100 0 3/22 Week start date



# **Coronavirus: summary for Pinellas County**

Data for May 8, 2020 (verified at 10 AM)

Data in this report are provisional and subject to change.



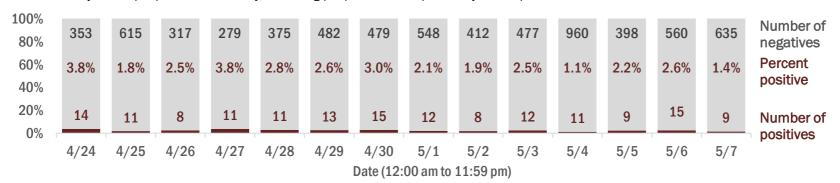
Hospitalization counts include anyone who was hospitalized at some point during their illness. It does not reflect the number of people currently hospitalized.

Other race includes any person with a race of American Indian/Alaskan native, Asian, native Hawaiian/Pacific Islander, or other.

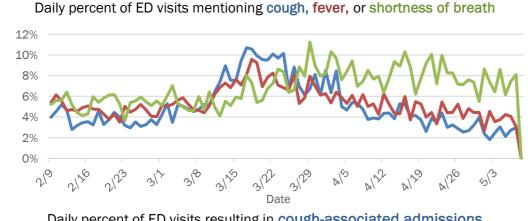
### Laboratory testing for Florida residents and non-Florida residents over the past 2 weeks

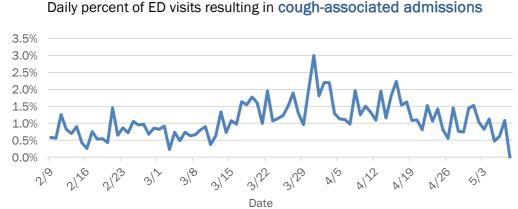
Number and percent of positive labs

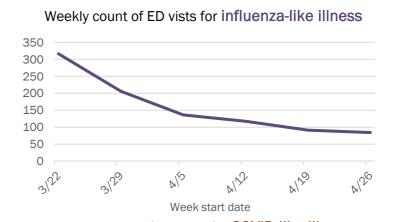
These counts include the number of people for whom the department received laboratory results by day. This percent is the number of people who test positive for the first time divided by all the people tested that day, excluding people who have previously tested positive.

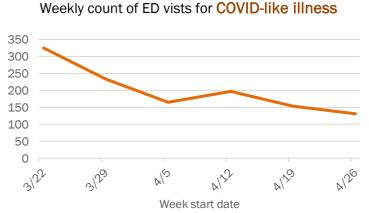


### Emergency department (ED) chief complaint and admission data for Pinellas County





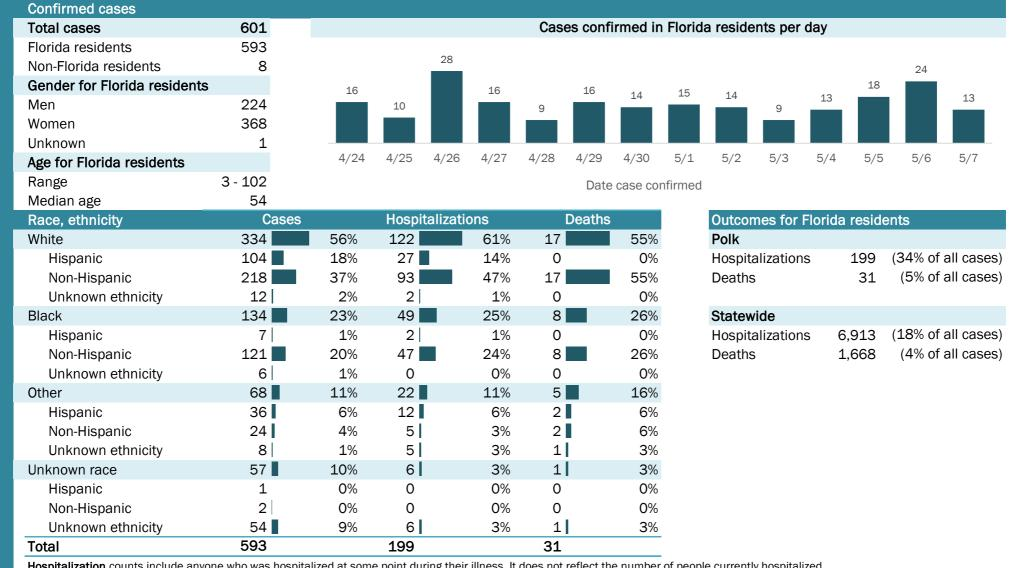




# **Coronavirus: summary for Polk County**

Data for May 8, 2020 (verified at 10 AM)

Data in this report are provisional and subject to change.



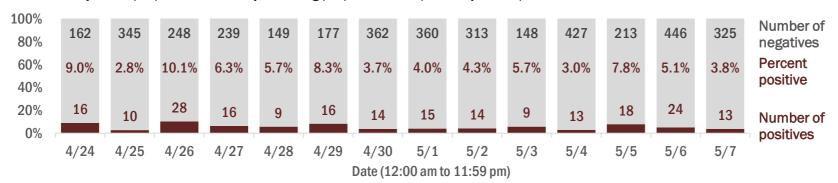
Hospitalization counts include anyone who was hospitalized at some point during their illness. It does not reflect the number of people currently hospitalized.

Other race includes any person with a race of American Indian/Alaskan native, Asian, native Hawaiian/Pacific Islander, or other.

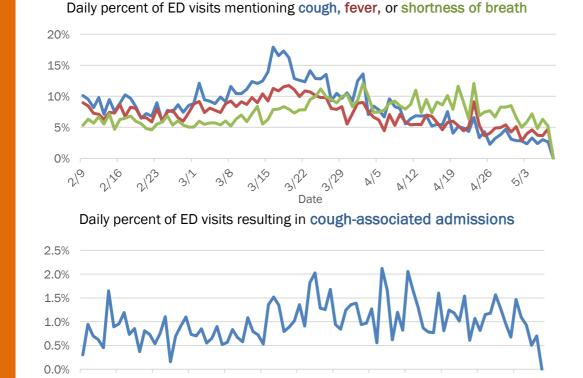
### Laboratory testing for Florida residents and non-Florida residents over the past 2 weeks

Number and percent of positive labs

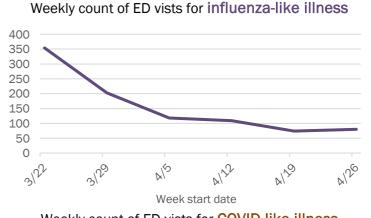
These counts include the number of people for whom the department received laboratory results by day. This percent is the number of people who test positive for the first time divided by all the people tested that day, excluding people who have previously tested positive.

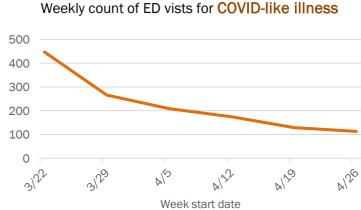


### Emergency department (ED) chief complaint and admission data for Polk County



Date

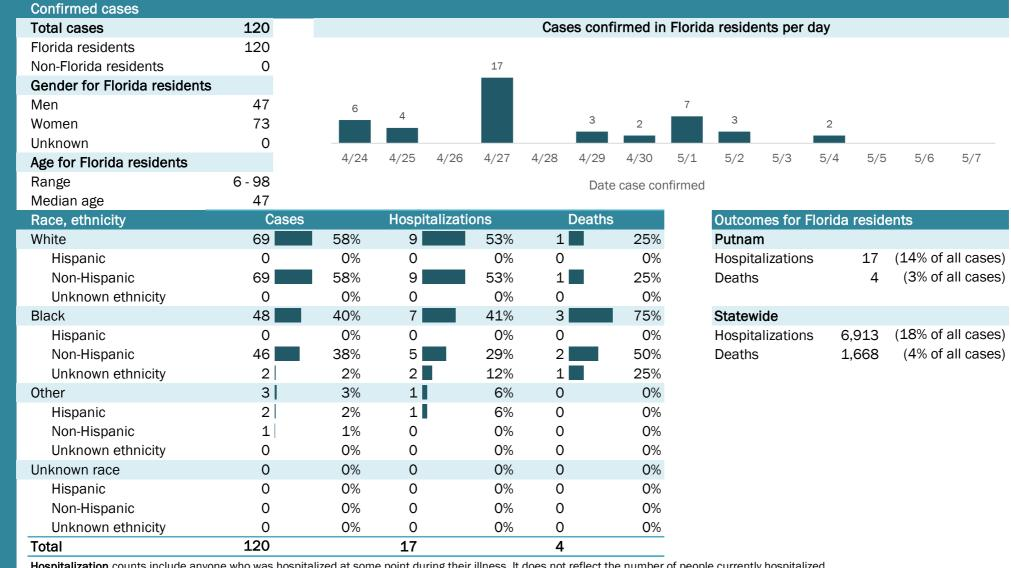




# **Coronavirus: summary for Putnam County**

Data for May 8, 2020 (verified at 10 AM)

Data in this report are provisional and subject to change.



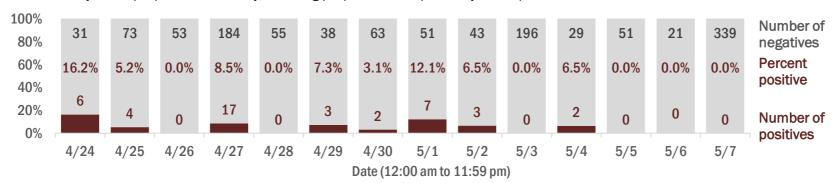
Hospitalization counts include anyone who was hospitalized at some point during their illness. It does not reflect the number of people currently hospitalized.

Other race includes any person with a race of American Indian/Alaskan native, Asian, native Hawaiian/Pacific Islander, or other.

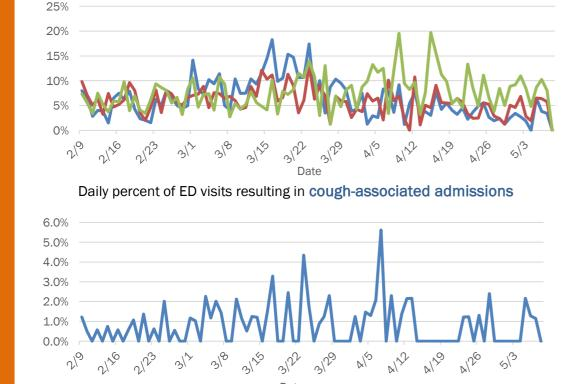
### Laboratory testing for Florida residents and non-Florida residents over the past 2 weeks

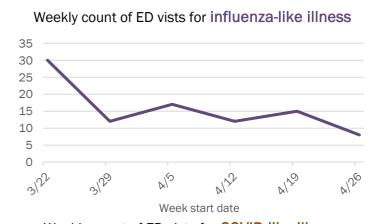
Number and percent of positive labs

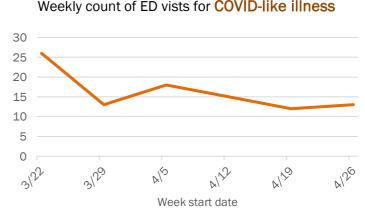
These counts include the number of people for whom the department received laboratory results by day. This percent is the number of people who test positive for the first time divided by all the people tested that day, excluding people who have previously tested positive.



### Emergency department (ED) chief complaint and admission data for Putnam County Daily percent of ED visits mentioning cough, fever, or shortness of breath



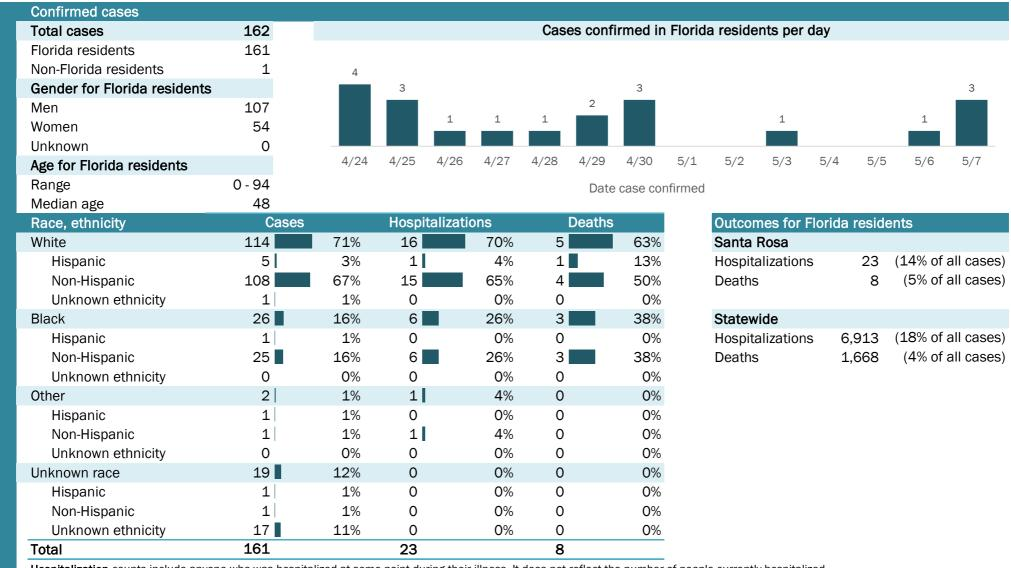




# **Coronavirus: summary for Santa Rosa County**

Data for May 8, 2020 (verified at 10 AM)

Data in this report are provisional and subject to change.



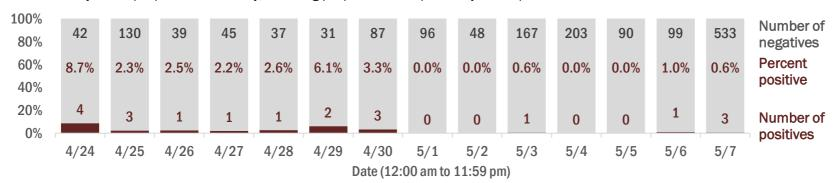
Hospitalization counts include anyone who was hospitalized at some point during their illness. It does not reflect the number of people currently hospitalized.

Other race includes any person with a race of American Indian/Alaskan native, Asian, native Hawaiian/Pacific Islander, or other.

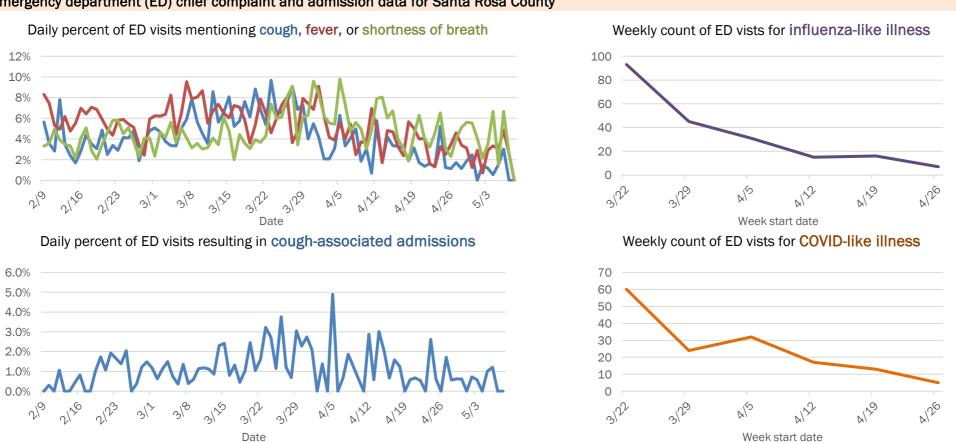
### Laboratory testing for Florida residents and non-Florida residents over the past 2 weeks

Number and percent of positive labs

These counts include the number of people for whom the department received laboratory results by day. This percent is the number of people who test positive for the first time divided by all the people tested that day, excluding people who have previously tested positive.



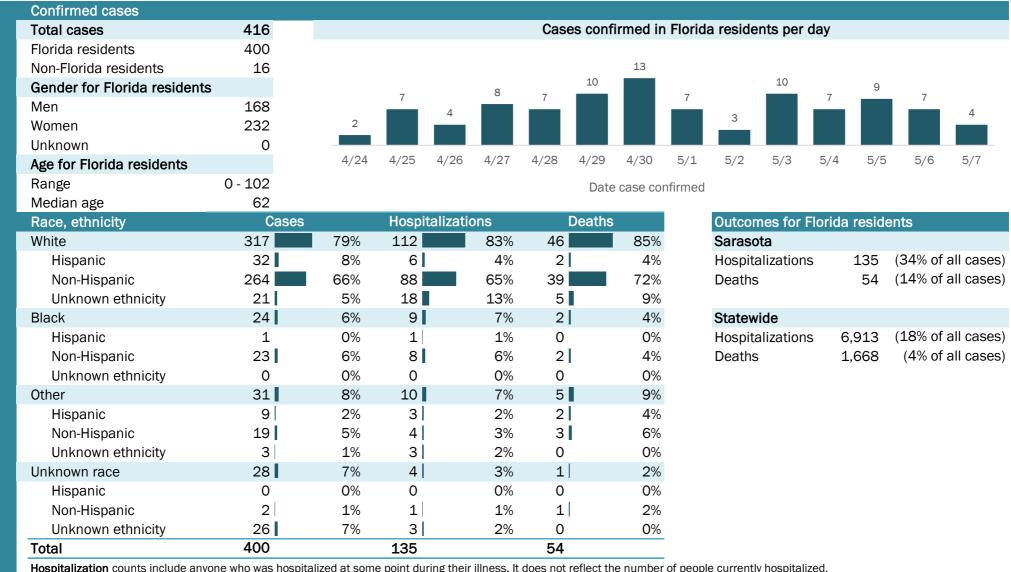
### Emergency department (ED) chief complaint and admission data for Santa Rosa County



# **Coronavirus: summary for Sarasota County**

Data for May 8, 2020 (verified at 10 AM)

Data in this report are provisional and subject to change.



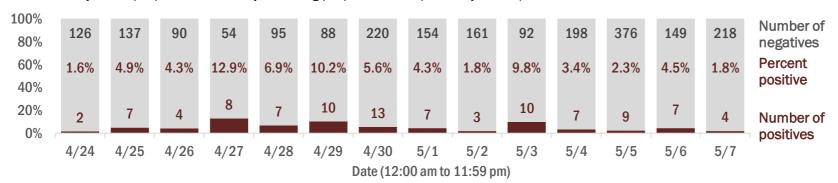
Hospitalization counts include anyone who was hospitalized at some point during their illness. It does not reflect the number of people currently hospitalized.

Other race includes any person with a race of American Indian/Alaskan native, Asian, native Hawaiian/Pacific Islander, or other.

### Laboratory testing for Florida residents and non-Florida residents over the past 2 weeks

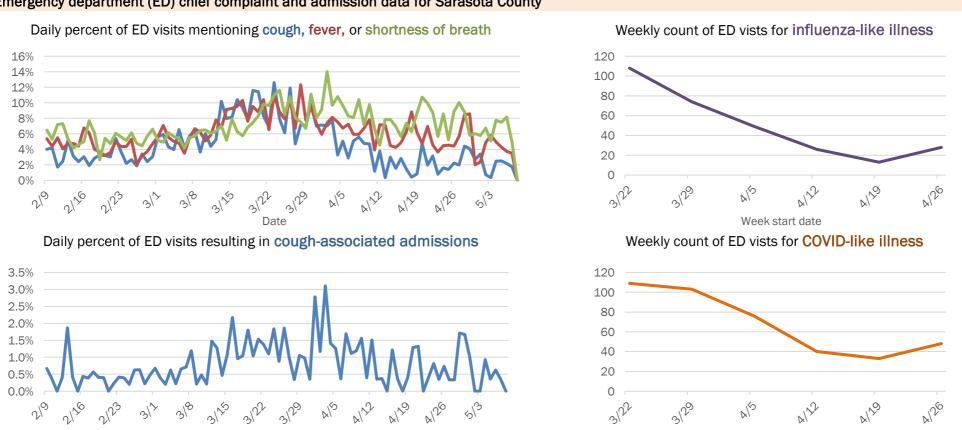
Number and percent of positive labs

These counts include the number of people for whom the department received laboratory results by day. This percent is the number of people who test positive for the first time divided by all the people tested that day, excluding people who have previously tested positive.



### Emergency department (ED) chief complaint and admission data for Sarasota County

Date



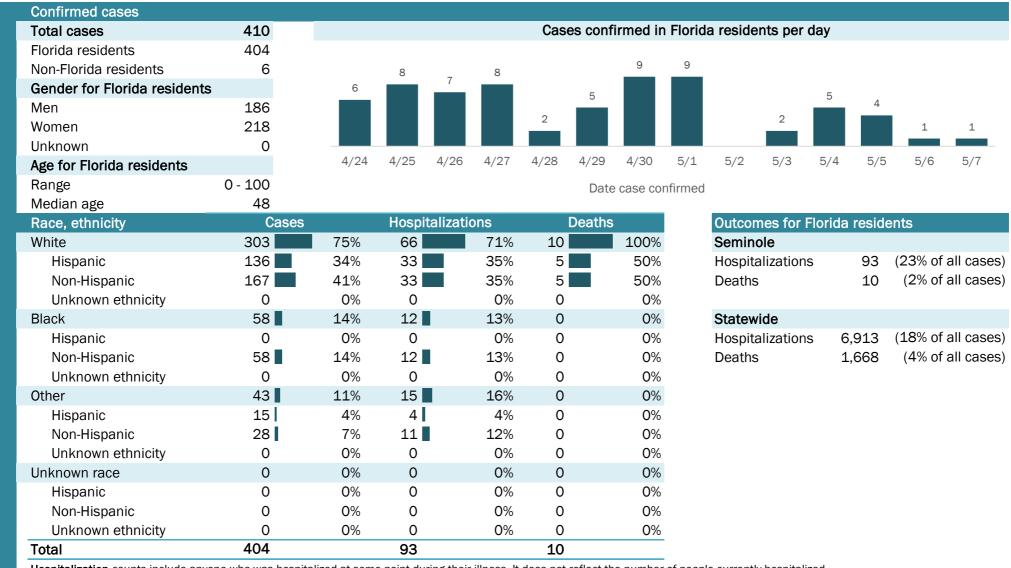
The Electronic Surveillance System for the Early Notification of Community-Based Epidemics (ESSENCE-FL) includes chief complaint data from 213 of 214 Florida EDs. Data are transmitted electronically to ESSENCE-FL daily or hourly.

Week start date

# **Coronavirus: summary for Seminole County**

Data for May 8, 2020 (verified at 10 AM)

Data in this report are provisional and subject to change.



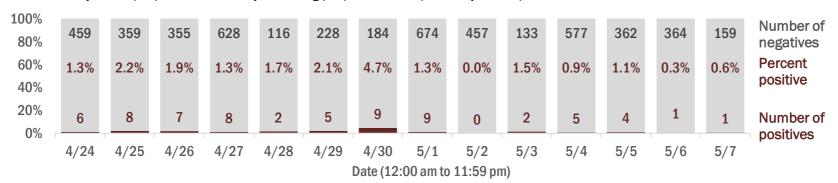
Hospitalization counts include anyone who was hospitalized at some point during their illness. It does not reflect the number of people currently hospitalized.

Other race includes any person with a race of American Indian/Alaskan native, Asian, native Hawaiian/Pacific Islander, or other.

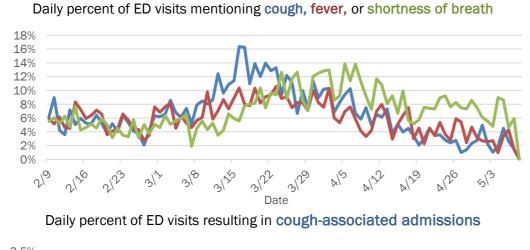
### Laboratory testing for Florida residents and non-Florida residents over the past 2 weeks

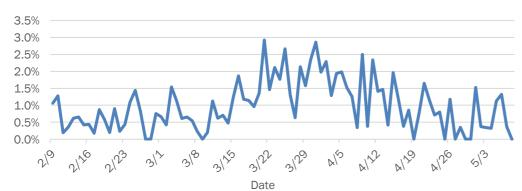
Number and percent of positive labs

These counts include the number of people for whom the department received laboratory results by day. This percent is the number of people who test positive for the first time divided by all the people tested that day, excluding people who have previously tested positive.

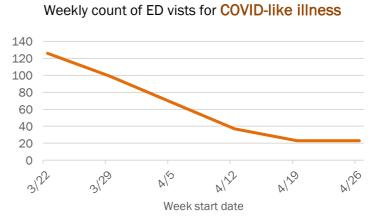


### Emergency department (ED) chief complaint and admission data for Seminole County





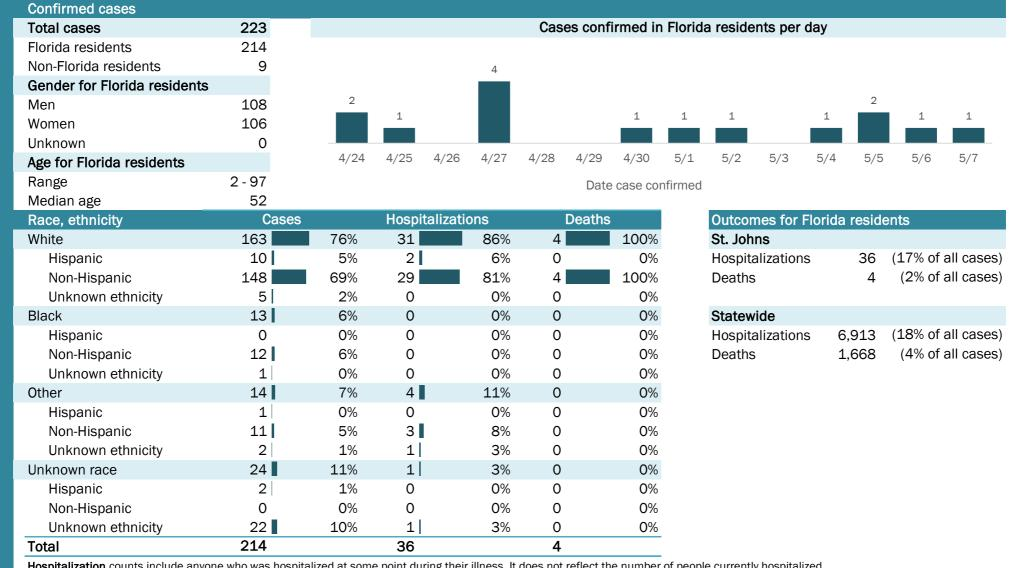
# Weekly count of ED vists for influenza-like illness 160 140 120 100 80 60 40 20 0 Week start date



# **Coronavirus: summary for St. Johns County**

Data for May 8, 2020 (verified at 10 AM)

Data in this report are provisional and subject to change.



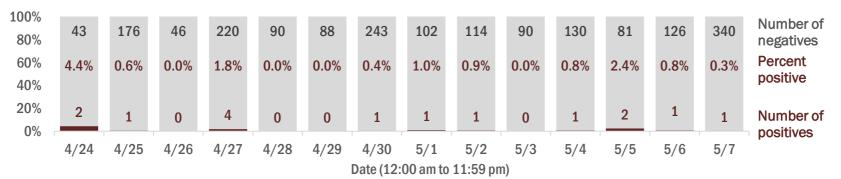
Hospitalization counts include anyone who was hospitalized at some point during their illness. It does not reflect the number of people currently hospitalized.

Other race includes any person with a race of American Indian/Alaskan native, Asian, native Hawaiian/Pacific Islander, or other.

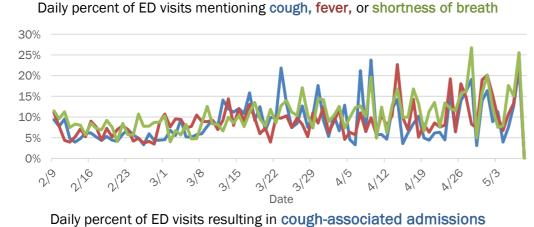
### Laboratory testing for Florida residents and non-Florida residents over the past 2 weeks

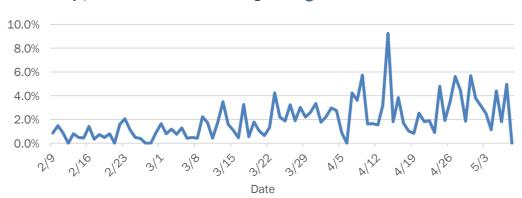
Number and percent of positive labs

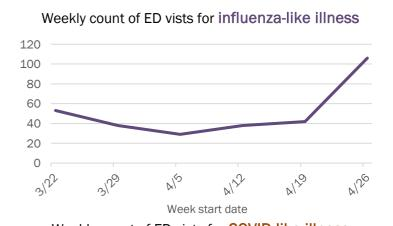
These counts include the number of people for whom the department received laboratory results by day. This percent is the number of people who test positive for the first time divided by all the people tested that day, excluding people who have previously tested positive.

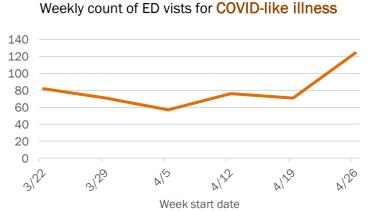


### Emergency department (ED) chief complaint and admission data for St. Johns County





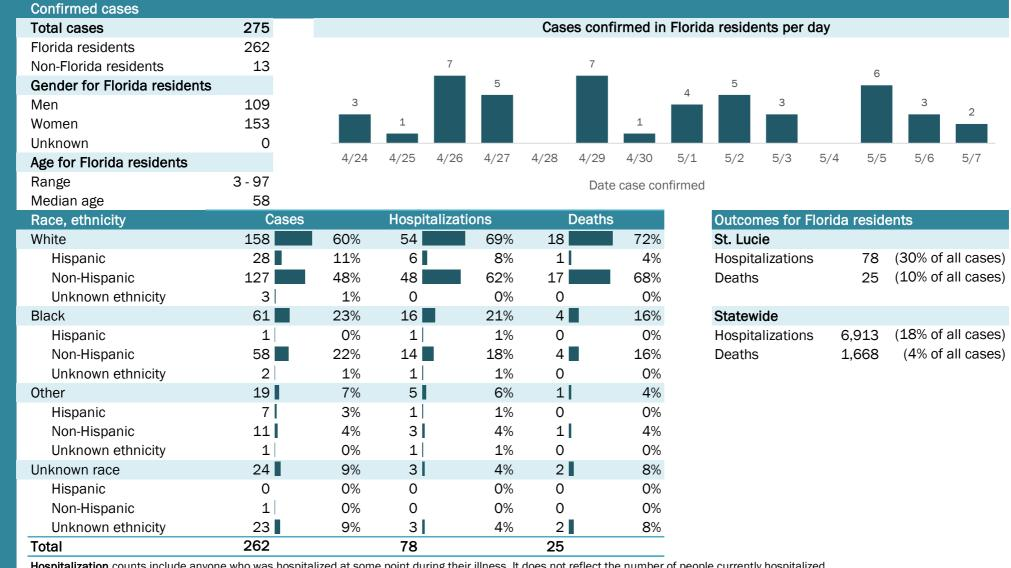




# Coronavirus: summary for St. Lucie County

Data for May 8, 2020 (verified at 10 AM)

Data in this report are provisional and subject to change.



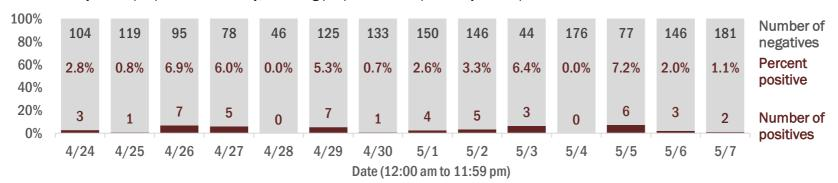
Hospitalization counts include anyone who was hospitalized at some point during their illness. It does not reflect the number of people currently hospitalized.

Other race includes any person with a race of American Indian/Alaskan native, Asian, native Hawaiian/Pacific Islander, or other.

### Laboratory testing for Florida residents and non-Florida residents over the past 2 weeks

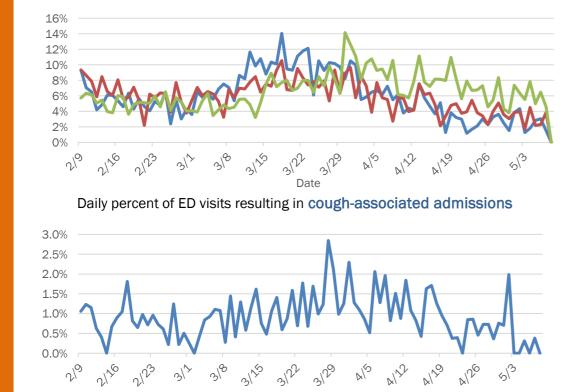
Number and percent of positive labs

These counts include the number of people for whom the department received laboratory results by day. This percent is the number of people who test positive for the first time divided by all the people tested that day, excluding people who have previously tested positive.



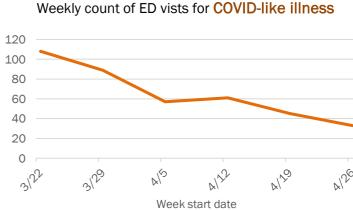
### Emergency department (ED) chief complaint and admission data for St. Lucie County

Daily percent of ED visits mentioning cough, fever, or shortness of breath



Date

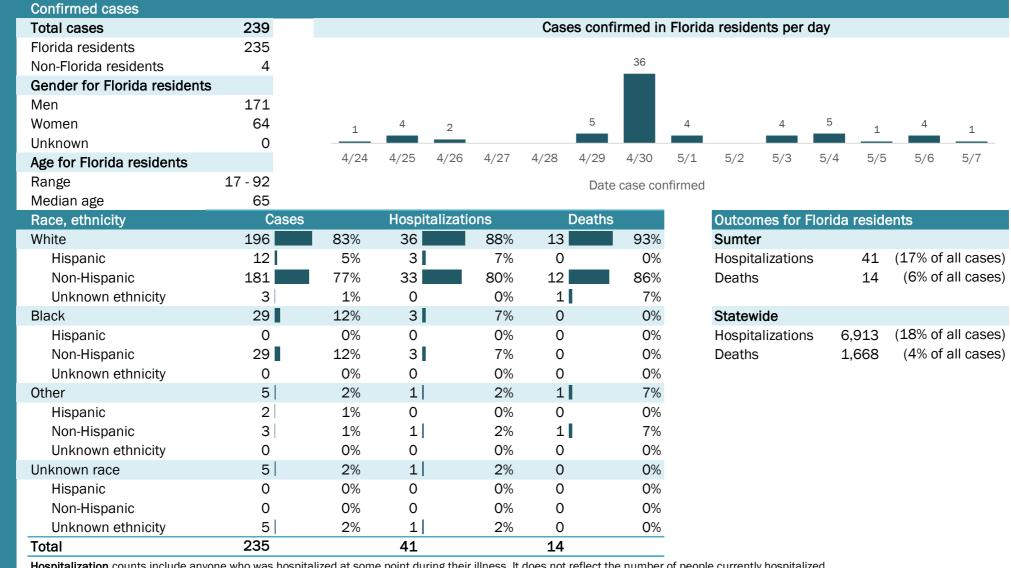




# **Coronavirus: summary for Sumter County**

Data for May 8, 2020 (verified at 10 AM)

Data in this report are provisional and subject to change.



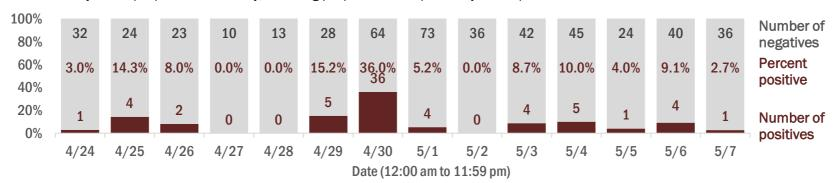
Hospitalization counts include anyone who was hospitalized at some point during their illness. It does not reflect the number of people currently hospitalized.

Other race includes any person with a race of American Indian/Alaskan native, Asian, native Hawaiian/Pacific Islander, or other.

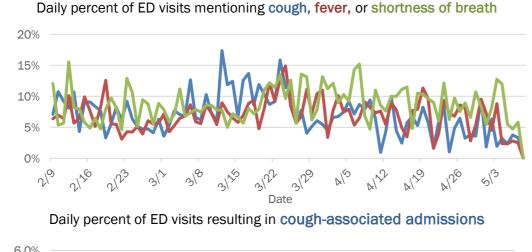
### Laboratory testing for Florida residents and non-Florida residents over the past 2 weeks

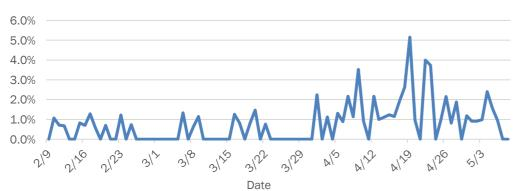
Number and percent of positive labs

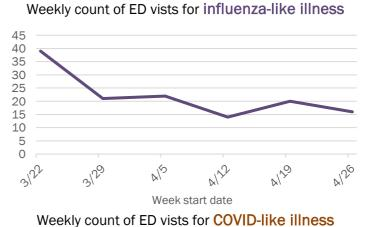
These counts include the number of people for whom the department received laboratory results by day. This percent is the number of people who test positive for the first time divided by all the people tested that day, excluding people who have previously tested positive.

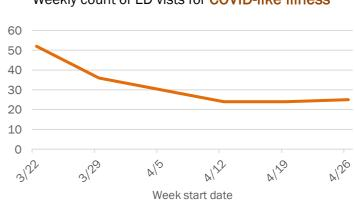


### Emergency department (ED) chief complaint and admission data for Sumter County





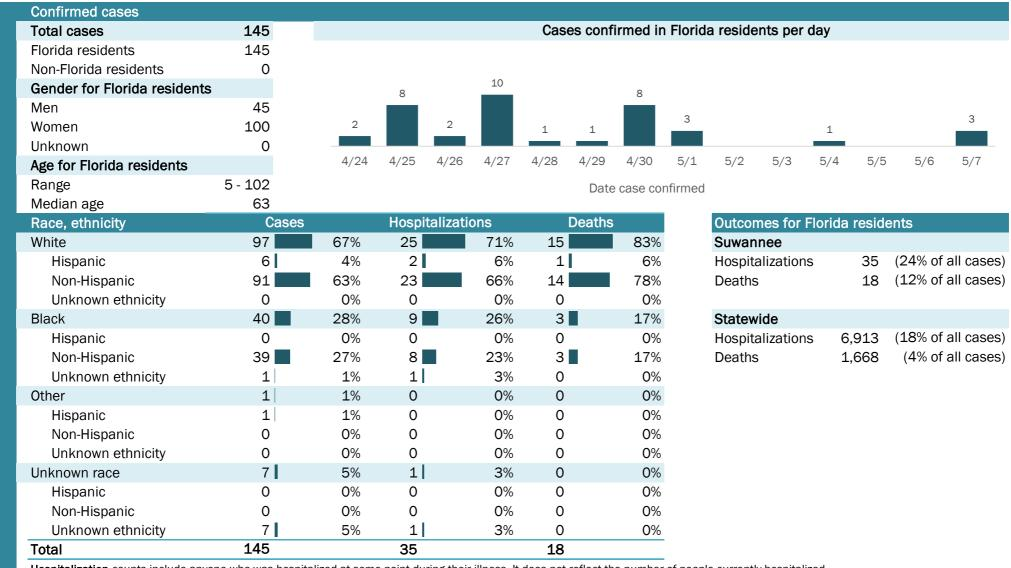




# **Coronavirus: summary for Suwannee County**

Data for May 8, 2020 (verified at 10 AM)

Data in this report are provisional and subject to change.



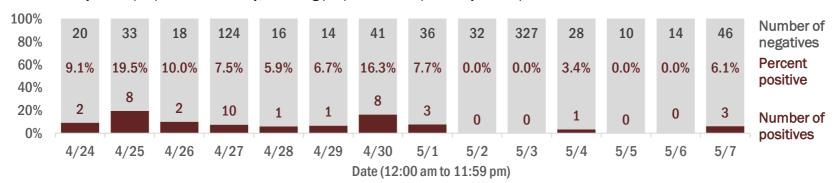
Hospitalization counts include anyone who was hospitalized at some point during their illness. It does not reflect the number of people currently hospitalized.

Other race includes any person with a race of American Indian/Alaskan native, Asian, native Hawaiian/Pacific Islander, or other.

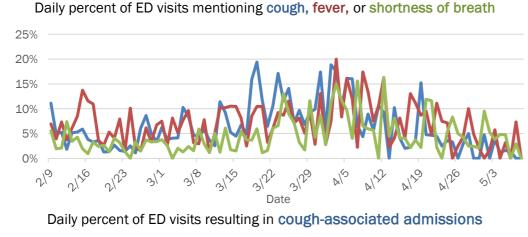
### Laboratory testing for Florida residents and non-Florida residents over the past 2 weeks

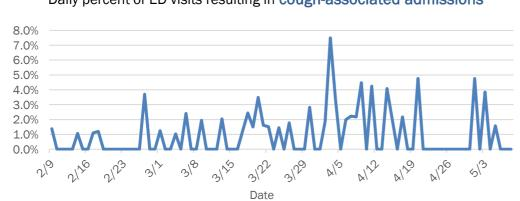
Number and percent of positive labs

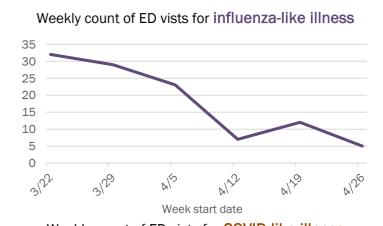
These counts include the number of people for whom the department received laboratory results by day. This percent is the number of people who test positive for the first time divided by all the people tested that day, excluding people who have previously tested positive.

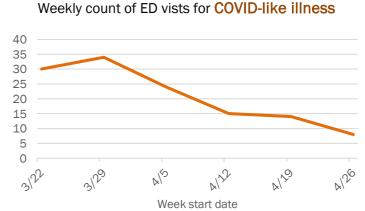


### Emergency department (ED) chief complaint and admission data for Suwannee County





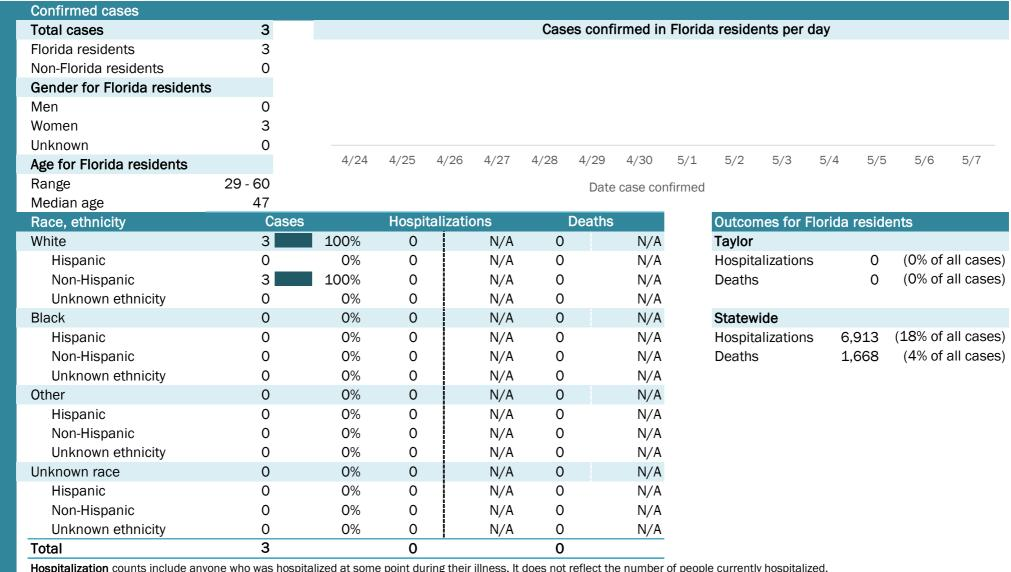




# **Coronavirus: summary for Taylor County**

Data for May 8, 2020 (verified at 10 AM)

Data in this report are provisional and subject to change.




Hospitalization counts include anyone who was hospitalized at some point during their illness. It does not reflect the number of people currently hospitalized.

Other race includes any person with a race of American Indian/Alaskan native, Asian, native Hawaiian/Pacific Islander, or other.

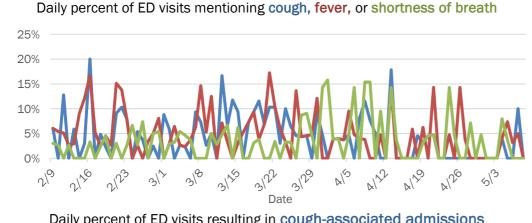
### Laboratory testing for Florida residents and non-Florida residents over the past 2 weeks

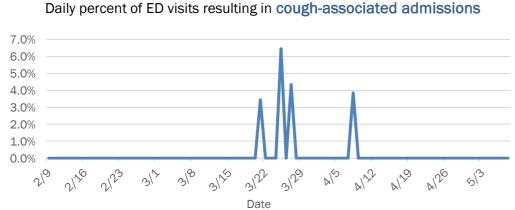
Number and percent of positive labs

These counts include the number of people for whom the department received laboratory results by day. This percent is the number of people who test positive for the first time divided by all the people tested that day, excluding people who have previously tested positive.

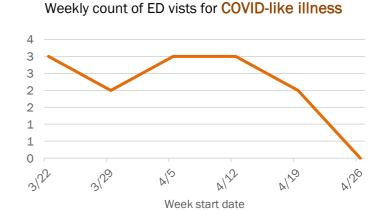


### Emergency department (ED) chief complaint and admission data for Taylor County





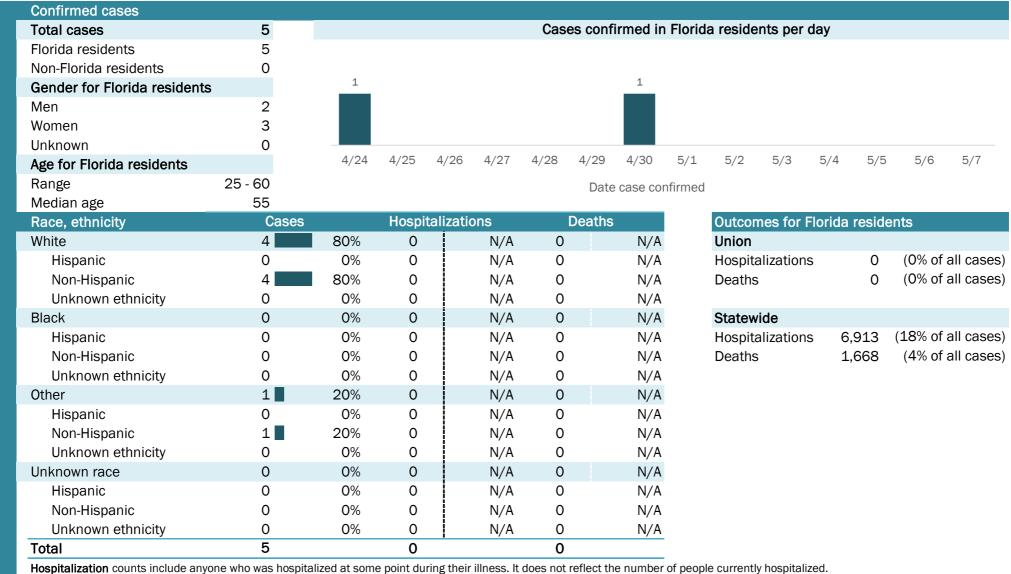
# Weekly count of ED vists for influenza-like illness 0 3/22 Week start date



# **Coronavirus: summary for Union County**

Data for May 8, 2020 (verified at 10 AM)

Data in this report are provisional and subject to change.

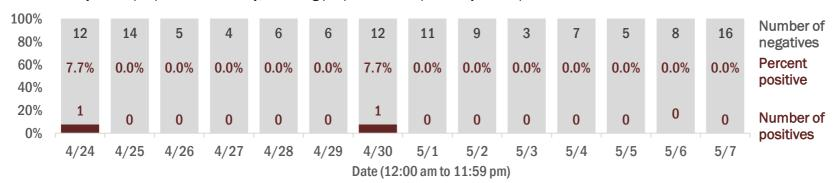


Other race includes any person with a race of American Indian/Alaskan native, Asian, native Hawaiian/Pacific Islander, or other.

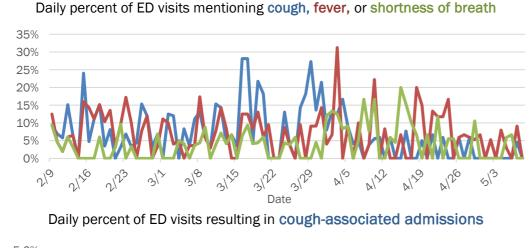
### Laboratory testing for Florida residents and non-Florida residents over the past 2 weeks

Number and percent of positive labs

These counts include the number of people for whom the department received laboratory results by day. This percent is the number of people who test positive for the first time divided by all the people tested that day, excluding people who have previously tested positive.

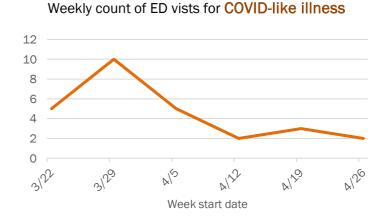


### Emergency department (ED) chief complaint and admission data for Union County





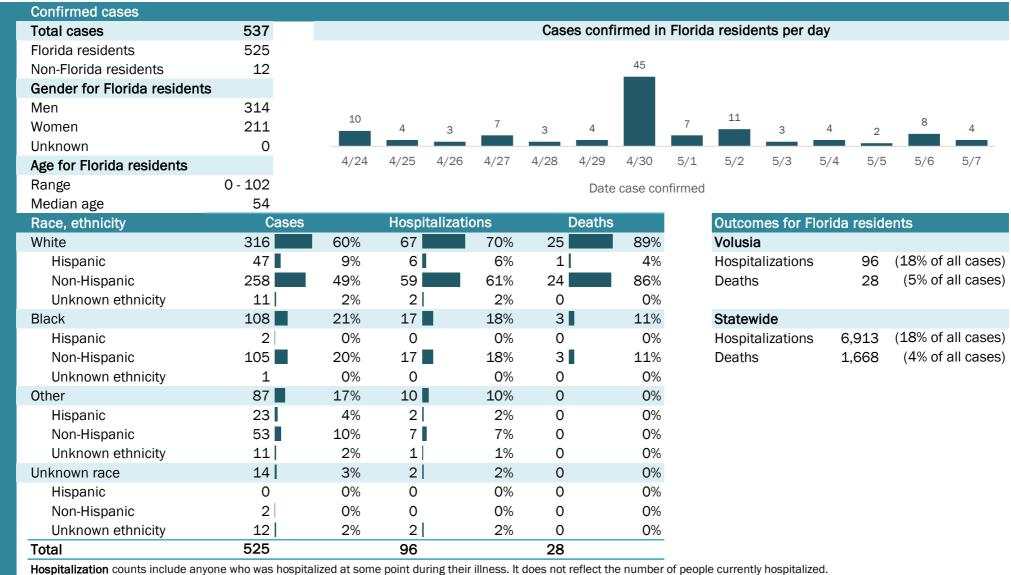
# Weekly count of ED vists for influenza-like illness 0 3/22 A126 Week start date



# **Coronavirus: summary for Volusia County**

Data for May 8, 2020 (verified at 10 AM)

Data in this report are provisional and subject to change.

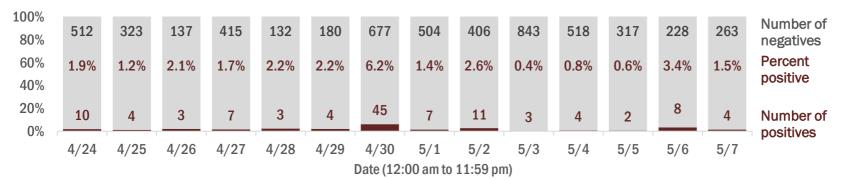


Other race includes any person with a race of American Indian/Alaskan native, Asian, native Hawaiian/Pacific Islander, or other.

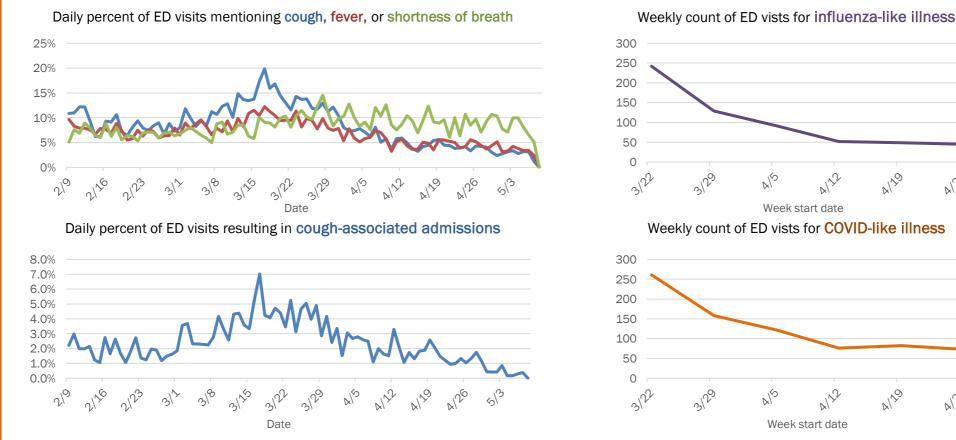
### Laboratory testing for Florida residents and non-Florida residents over the past 2 weeks

Number and percent of positive labs

These counts include the number of people for whom the department received laboratory results by day. This percent is the number of people who test positive for the first time divided by all the people tested that day, excluding people who have previously tested positive.



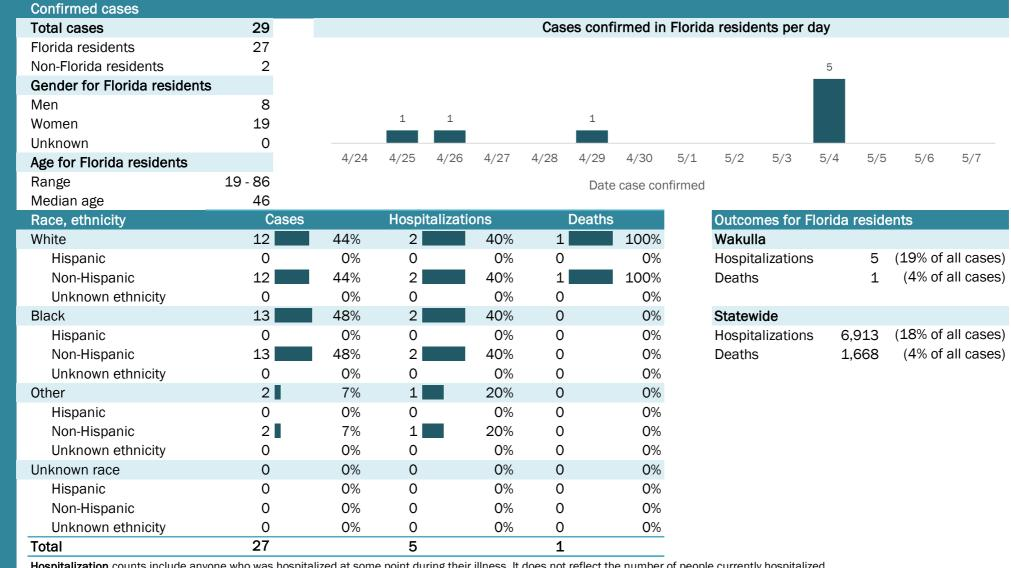
### Emergency department (ED) chief complaint and admission data for Volusia County



# **Coronavirus: summary for Wakulla County**

Data for May 8, 2020 (verified at 10 AM)

Data in this report are provisional and subject to change.



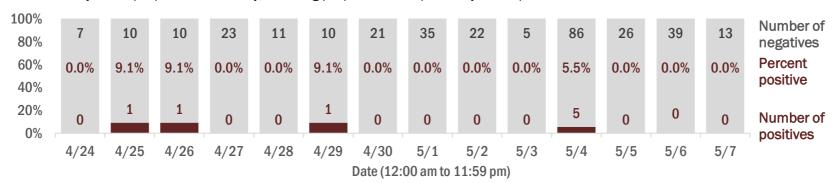
Hospitalization counts include anyone who was hospitalized at some point during their illness. It does not reflect the number of people currently hospitalized.

Other race includes any person with a race of American Indian/Alaskan native, Asian, native Hawaiian/Pacific Islander, or other.

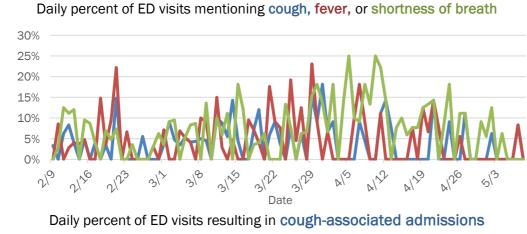
### Laboratory testing for Florida residents and non-Florida residents over the past 2 weeks

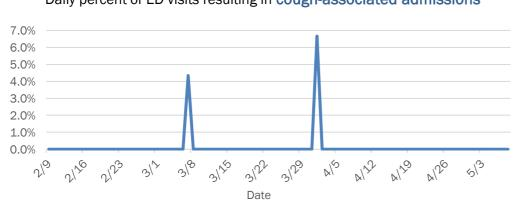
Number and percent of positive labs

These counts include the number of people for whom the department received laboratory results by day. This percent is the number of people who test positive for the first time divided by all the people tested that day, excluding people who have previously tested positive.

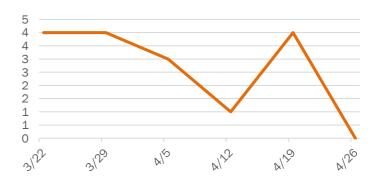


### Emergency department (ED) chief complaint and admission data for Wakulla County





# Weekly count of ED vists for influenza-like illness 9 8 7 6 5 4 3 2 1 0 Week start date



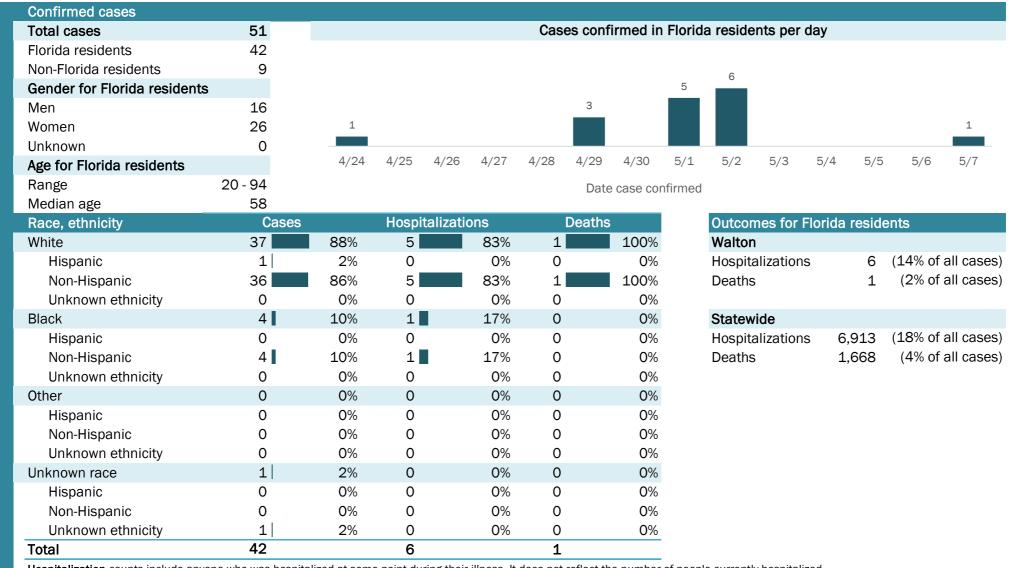
Week start date

Weekly count of ED vists for COVID-like illness

# **Coronavirus: summary for Walton County**

Data for May 8, 2020 (verified at 10 AM)

Data in this report are provisional and subject to change.



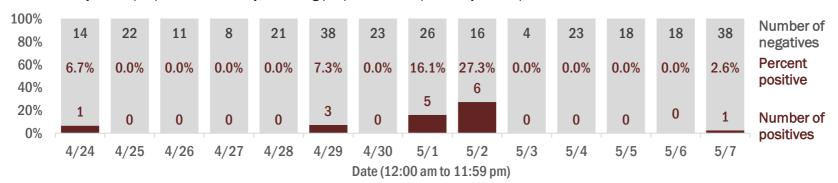
Hospitalization counts include anyone who was hospitalized at some point during their illness. It does not reflect the number of people currently hospitalized.

Other race includes any person with a race of American Indian/Alaskan native, Asian, native Hawaiian/Pacific Islander, or other.

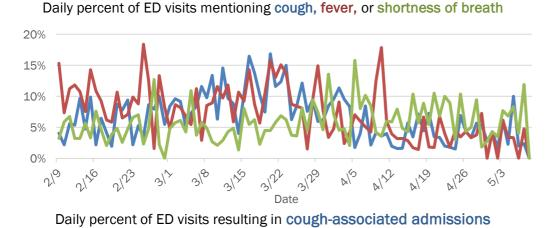
### Laboratory testing for Florida residents and non-Florida residents over the past 2 weeks

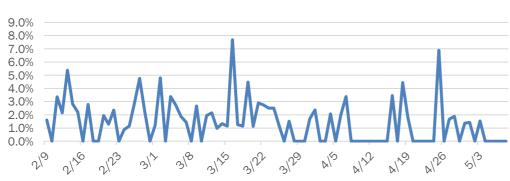
Number and percent of positive labs

These counts include the number of people for whom the department received laboratory results by day. This percent is the number of people who test positive for the first time divided by all the people tested that day, excluding people who have previously tested positive.

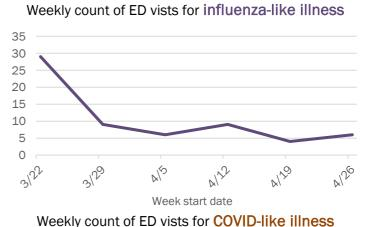


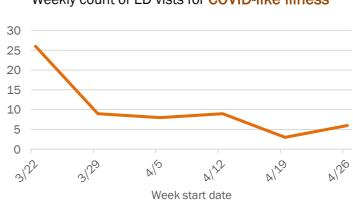
### Emergency department (ED) chief complaint and admission data for Walton County





Date

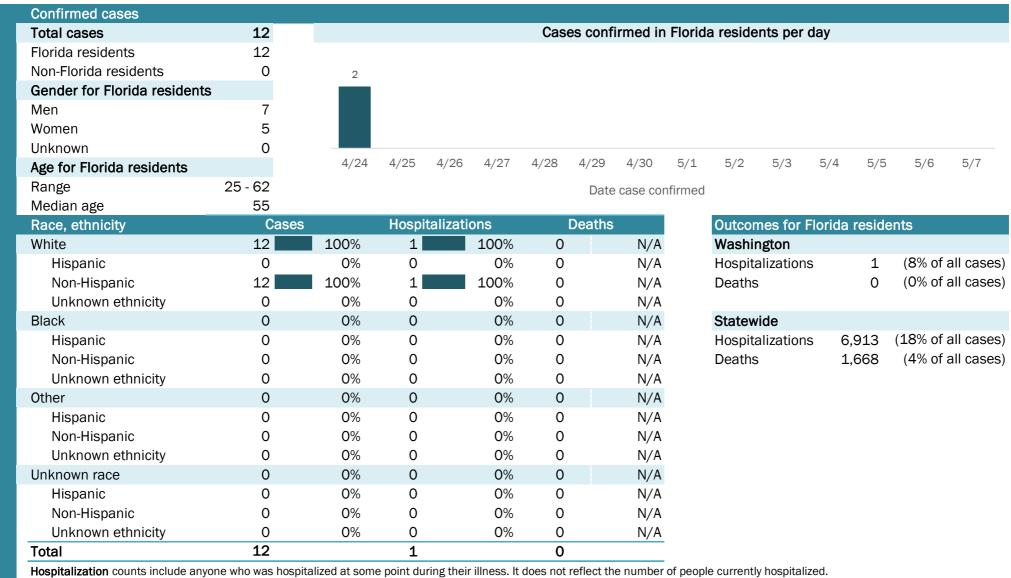




# **Coronavirus: summary for Washington County**

Data for May 8, 2020 (verified at 10 AM)

Data in this report are provisional and subject to change.

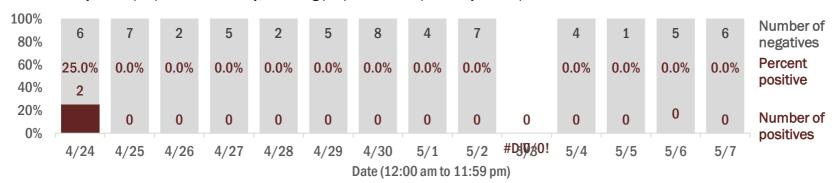


Other race includes any person with a race of American Indian/Alaskan native, Asian, native Hawaiian/Pacific Islander, or other.

### Laboratory testing for Florida residents and non-Florida residents over the past 2 weeks

Number and percent of positive labs

These counts include the number of people for whom the department received laboratory results by day. This percent is the number of people who test positive for the first time divided by all the people tested that day, excluding people who have previously tested positive.



### Emergency department (ED) chief complaint and admission data for Washington County

